



SPC BENCHMARK 2CTM FULL DISCLOSURE REPORT

LSI CORPORATION LSI MEGARAID SAS 8888ELP (24 DISKS)

SPC-2CTM V1.1

Submitted for Review: December 10, 2008 Submission Identifier: D00008

First Edition – December 2008

THE INFORMATION CONTAINED IN THIS DOCUMENT IS DISTRIBUTED ON AN AS IS BASIS WITHOUT ANY WARRANTY EITHER EXPRESS OR IMPLIED. The use of this information or the implementation of any of these techniques is the customer's responsibility and depends on the customer's ability to evaluate and integrate them into the customer's operational environment. While each item has been reviewed by LSI Corporation for accuracy in a specific situation, there is no guarantee that the same or similar results will be obtained elsewhere. Customers attempting to adapt these techniques to their own environment do so at their own risk.

This publication was produced in the United States. LSI Corporation may not offer the products, services, or features discussed in this document in other countries, and the information is subject to change with notice. Consult your local LSI Corporation representative for information on products and services available in your area.

© Copyright LSI Corporation 2008. All rights reserved.

Permission is hereby granted to reproduce this document in whole or in part, provided the copyright notice as printed above is set forth in full text on the title page of each item reproduced.

Trademarks

SPC Benchmark 2C, SPC-2C, and SPC-2C MBPS are trademarks of the Storage Performance Council. LSI, the LSI logo, and MegaRAID are trademarks or registered trademarks of LSI Corporation in the United States and other countries. All other brands, trademarks, and product names are the property of their respective owners.

Table of Contents

Audit Certification	6
Audit Certification <i>(cont.)</i>	7
Letter of Good Faith	8
Executive Summary	9
Test Sponsor and Contact Information	9
Revision Information and Key Dates	9
Tested Storage Product (TSP) Description	9
SPC-2C Reported Data	10
Storage Capacities and Relationships	11
Tested Storage Configuration Pricing (Priced Storage Configuration)	12
Differences between the Tested Storage Configuration (TSC) and Priced Storage Configuration	12
Benchmark Configuration/Tested Storage Configuration Diagram	13
Host System(s) and Tested Storage Configuration Components	13
Configuration Information	14
Benchmark Configuration (BC)/Tested Storage Configuration (TSC) Diagra	
Host System and Tested Storage Configuration Table	
Customer Tunable Parameters and Options	
Tested Storage Configuration (TSC) Creation and Configuration	
SPC-2C Workload Generator Storage Configuration	
SPC-2C Data Repository	16
SPC-2C Storage Capacities and Relationships	16
SPC-2C Storage Capacities	
SPC-2C Storage Hierarchy Ratios	
SPC-2C Storage Capacities and Relationships Illustration	
Logical Volume Capacity and ASU Mapping	
SPC-2C Test Execution Results	
SPC-2C Tests, Test Phases, Test Run Sequences, and Test Runs	19
Large File Processing Test	
SPC-2C Workload Generator Commands and Parameters	
SPC-2C Test Results File	
SPC-2C Large File Processing Average Data Rates (MB/s)	
SPC-2C Large File Processing Average Data Rates Graph	
SPC-2C Large File Processing Average Data Rate per Stream	
SPC-2C Large File Processing Average Data Rate per Stream Graph	

SPC-2C Large File Processing Average Response Time	27
SPC-2C Large File Processing Average Response Time Graph	28
Large File Processing Test - WRITE ONLY Test Phase	29
Large File Processing Test – READ-WRITE Test Phase	30
Large File Processing Test – READ ONLY Test Phase	31
Large Database Query Test	32
SPC-2C Workload Generator Commands and Parameters	33
SPC-2C Test Results File	33
SPC-2C Large Database Query Average Data Rates (MB/s)	34
SPC-2C Large Database Query Average Data Rates Graph	34
SPC-2C Large Database Query Average Data Rate per Stream	35
SPC-2C Large Database Query Average Data Rate per Stream Graph	35
SPC-2C Large Database Query Average Response Time	36
SPC-2C Large Database Query Average Response Time Graph	36
Large Database Query Test - 1024 KIB TRANSFER SIZE Test Phase	37
Large Database Query Test - 64 KIB TRANSFER SIZE Test Phase	38
Video on Demand Delivery Test	39
SPC-2C Workload Generator Commands and Parameters	39
SPC-2C Test Results File	40
SPC-2C Video on Demand Delivery Test Run Data	40
Video on Demand Delivery Test - TEST RUN DATA BY INTERVAL	41
SPC-2C Video on Demand Delivery Average Data Rate Graph	42
SPC-2C Video on Demand Delivery Average Data Rate per Stream Graph	42
SPC-2C Video on Demand Delivery Average Response Time Graph	43
SPC-2C Video on Demand Delivery Maximum Response Time Graph	43
Data Persistence Test	44
SPC-2C Workload Generator Commands and Parameters	44
Data Persistence Test Results File	44
Data Persistence Test Results	45
Priced Storage Configuration Availability Date	46
Anomalies or Irregularities	46
Appendix A: SPC-2C Glossary	47
"Decimal" (powers of ten) Measurement Units	47
"Binary" (powers of two) Measurement Units	
SPC-2C Data Repository Definitions	
SPC-2C Data Protection Levels	
SPC-2C Test Execution Definitions	48
I/O Completion Types	51

FULL DISCLOSURE REPORT Submitted for Review: DECEMBER 10, 2008 Submission Identifier: D00008

SPC-2C Test Run Components	51
Appendix B: Customer Tunable Parameters and Options	. 52
Disk Enclosure Backplane Configuration	52
Appendix C: Tested Storage Configuration (TSC) Creation	. 54
Create RAID-5 Volumes	54
Clear RAID volumes	54
Get disk list	54
Create the RAID-5 Volumes	54
Configure SPC-2C Application Storage Unit (ASU)	55
Disable Volume Initialization	55
Appendix D: SPC-2C Workload Generator Storage Commands and	56
Parameters	
Large File Processing Test (LFP)	
Large Database Query Test (LDQ)	
Video on Demand Delivery Test (VOD)	
Persistence Test Run 1 <i>(write phase)</i>	
Persistence Test Run 2 (read phase)	59
Appendix E: SPC-2C Workload Generator Execution Commands and Parameters	60
Video on Demand Delivery, Large File Processing Test, Large Database Quer	
Tests, and Persistence Test Run 1	
Persistence Test Run 2	
Appendix F: Third-Party Quotes	. 62
LSI MegaRAID SAS 8888ELP	62
Seagate Savvio™ 15K, 36 GB SAS Disk Drives	63
AIC XJ SA26-224R Disk Enclosure	63
AIC XJ SA26-224R Disk Enclosure	64
External SAS Cables	65

AUDIT CERTIFICATION





Charles Gimarc LSI Corporation 4420 ArrowsWest Dr. Colorado Springs, CO 80907

December 8, 2008

The SPC Benchmark 2CTM results listed below for the LSI MegaRAID SAS 8888ELP (24 disks) were produced in compliance with the SPC Benchmark 2CTM V1.1 Audit requirements.

SPC Benchmark	2C™ V1.1 Results
	rage Product: S 8888ELP (24 disks)
Metric	Reported Result
SPC-2C MBPS™	683.66
ASU Capacity	293.626
Data Protection Level	Protected (RA/D-5)
Total Price – Priced Storage Configuration	\$9,597.13

The following SPC Benchmark 2CTM Audit requirements were reviewed and found compliant with V1.1 of the SPC Benchmark 2CTM specification:

- A Letter of Good Faith, signed by a senior executive.
- The following Data Repository storage items were verified by physical inspection and documentation supplied by LSI Corporation:
 - Physical Storage Capacity and related requirements.
 - ✓ Configured Storage Capacity and related requirements.
 - Addressable Storage Capacity and related requirements.
 - Capacity of each Logical Volume and related requirements.
 - Capacity of the Application Storage Unit (ASU) and related requirements.
- An appropriate diagram of the Benchmark Configuration (BC)/Tested Storage Configuration (TSC).
- Physical verification of the components to match the above diagram.
- Listings and commands used to create and configure the Benchmark Configuration/Tested Storage Configuration.

Storage Performance Council 643 Bair Island Road, Suite 103 Redwood City, CA 94062 <u>AudtService@StoragePerformance.org</u> 650.556.9384

SPC BENCHMARK 2C[™] V1.1 F LSI Corporation LSI MegaRAID SAS 8888ELP (24 disks)

FULL DISCLOSURE REPORT

AUDIT CERTIFICATION (CONT.)

LSI MegaRAID SAS 8888ELP (24 disks) SPC-2C Audit Certification Page 2

- Documentation of each customer tunable parameter or option that was changed from its default value.
- The following Host System items were verified by physical inspection and documentation supplied by LSI Corporation:
 - ✓ Required Host System configuration information.
 - The TSC boundary within each Host System.
- The following SPC-2C Workload Generator information was verified by physical inspection and documentation supplied by LSI Corporation:
 - ✓ The presence and version number of the SPC-2C Workload Generator on each Host System.
 - ✓ Commands and parameters used to configure the SPC-2C Workload Generator.
- The Test Results Files and resultant Summary Results Files received for each of the following were
 authentic, accurate, and compliant with all of the requirements and constraints of Clauses 5 and 6 of
 the SPC-2C Benchmark Specification:
 - ✓ Data Persistence Test
 - ✓ Large File Processing Test
 - Large Database Query Test
 - Video on Demand Delivery Test
- There were no differences between the Tested Storage Configuration (TSC) used for the benchmark and the Priced Storage Configuration.
- The submitted pricing information met all of the requirements and constraints of Clause 9 of the SPC-2C Benchmark Specification.
- The Full Disclosure Report (FDR) met all of the requirements in Clause 10 of the SPC-2C Benchmark Specification.
- This successfully audited SPC measurement is not subject to an SPC Confidential Review.

Audit Notes:

There were no audit notes or exceptions.

Respectfully,

Walter E. Baker

Walter E. Baker SPC Auditor

Storage Performance Council 643 Bair Island Road, Suite 103 Redwood City, CA 94062 <u>AuditService@StoragePerformance.org</u> 650.556.9384

SPC BENCHMARK 2C[™] V1.1 F LSI Corporation LSI MegaRAID SAS 8888ELP (24 disks)

FULL DISCLOSURE REPORT

LETTER OF GOOD FAITH

LSI Corporation 1621 Barber Lane 1 800 372 2447 Isi.com Milpitas, CA 95035 LSI Date: October 28, 2008 From: Kelly Bryant To: Walter Baker Subject: SPC-2C Letter of Good Faith for the LSI MegaRAID SAS 8888ELP (24 Disk) LSI Corporation is the SPC-2C Test Sponsor of the above listed product. To the best of our knowledge and belief, the required SPC-2C benchmark results and materials we have submitted for that product are complete, accurate, and in full compliance with V1.1 of the SPC-2C benchmark specification. In addition, we have reported any items in the Benchmark Configuration and execution of the benchmark necessary to reproduce the reported results even if the items are not explicitly required to be disclosed by the above SPC-2C benchmark specification. Signed MI 10/12/08 Kelly Bryant Date Director, Direct Attached Storage Engenio Storage Group LSI Corporation 4165 Shackleford Road Norcross GA 30093

FULL DISCLOSURE REPORT

EXECUTIVE SUMMARY

Test Sponsor and Contact Information

Test Sponsor and Contact Information			
Test Sponsor Primary Contact	LSI Corporation – <u>http://www.lsi.com</u> Charles Gimarc – <u>charles.gimarc@lsi.com</u> 4420 ArrowsWest Dr. Colorado Spring, CO 80907 Phone: (719) 533-7427 FAX: (719) 533-7183		
Test Sponsor Alternate Contact	LSI Corporation – <u>http://www.lsi.com</u> Mark Regester – <u>mark.regester@lsi.com</u> 3718 N. Rock Road Wichita, KS 67226 Phone: (316) 636-8340 FAX: (316) 636-8554		
Auditor	Storage Performance Council – <u>http://www.storageperformance.org</u> Walter E. Baker – <u>AuditService@StoragePerformance.org</u> 643 Bair Island Road, Suite 103 Redwood City, CA 94063 Phone: (650) 556-9384 FAX: (650) 556-9385		

Revision Information and Key Dates

Revision Information and Key Dates				
SPC-2C Specification revision number V1.1				
SPC-2C Workload Generator revision number	V1.0			
Date Results were first used publicly	December 10, 2008			
Date FDR was submitted to the SPC	December 10, 2008			
Date the TSC will be available for shipment to customers	currently available			
Date the TSC completed audit certification	December 8, 2008			

Tested Storage Product (TSP) Description

The MegaRAID SAS 8888ELP, a second generation SAS RAID product, addresses the business demands of data availability, data protection, and performance. The adapter features the LSI SAS 1078, an I/O storage engine that performs data protection, data checking, and data restoration. The adapter employs selectable connectors, enabling it to serve three deployment scenarios: two internal, two external, or one of each. Up to 240 disks can be attached, all SAS, all SATA, or a combination of both. A RAID data cache of 512 MB is available with two battery backup options. The adapter uses a 500 MHz Power PC embedded processor, 667 MHz data cache, 8 lanes of PCI express, and eight 3 Gb/s SAS links to provide class-leading I/O performance. RAID levels 0, 1, 5, and 6 are configurable, as are RAID spans 10, 50, and 60.

SPC-2C Reported Data

SPC-2C Reported Data consists of three groups of information:

- The following SPC-2C Primary Metrics, which characterize the overall benchmark result:
 - > SPC-2C MBPS[™]
 - > Application Storage Unit (ASU) Capacity
- Supplemental data to the SPC-2C Primary Metrics.
 - > Total Price
 - > Data Protection Level
- Reported Data for each SPC Test: Large File Processing (LFP), Large Database Query (LDQ), and Video on Demand Delivery (VOD) Test.

SPC-2C Reported Data				
LSI MegaRAID 8888ELP (24 disks)				
SPC-2C MBPS™	ASU Capacity(GB)	Total Price	Data Protection Level	
683.66	293.626		Protected (RAID-5)	
The above SPC-2C MBPS™ value			e SPC-2C workloads:	
Large File Processing, Large Datal				
SPC-2 Lar	ge File Processing (LF	<u> </u>		
	Data Rate	Number of	Data Rate	
	(MB/second)	Streams	per Stream	
LFP Composite	653.99			
Write Only:				
1024 KiB Transfer	461.76	10	46.18	
256 KiB Transfer	451.70	10	45.17	
Read-Write:				
1024 KiB Transfer	705.48	10	70.55	
256 KiB Transfer	538.59	10	53.86	
Read Only:				
1024 KiB Transfer	771.73	10	77.17	
256 KiB Transfer	994.68	10	99.47	
The above SPC-2C Data Rate value			e performance of all	
three LFP Test Phases: (Write Oni				
SPC-2 Larg	ge Database Query (LD			
	Data Rate	Number of	Data Rate	
	(MB/second)	Streams	per Stream	
LDQ Composite	877.95			
1024 KiB Transfer Size				
4 I/Os Outstanding	1,308.79	10	130.88	
1 I/O Outstanding	771.92	10	77.19	
64 KiB Transfer Size				
4 I/Os Outstanding	873.41	10	87.34	
1 I/O Outstanding	557.69	10	55.77	
The above SPC-2C Data Rate value for LDQ Composite represents the aggregate performance of the				
two LDQ Test Phases: (1024 KiB and 64 KiB Transfer Sizes).				
SPC-2 Video On Demand (VOD) Reported Data				
	Data Rate	Number of	Data Rate	
	(MB/second)	Streams	per Stream	
	519.05	660	0.79	

SPC-2C MBPS[™] represents the aggregate data rate, in megabytes per second, of all three SPC-2C workloads: Large File Processing (LFP), Large Database Query (LDQ), and Video on Demand (VOD).

ASU (Application Storage Unit) **Capacity** represents the total storage capacity read and written in the course of executing the SPC-2C benchmark.

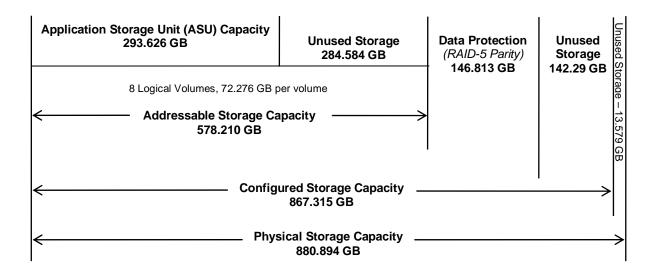
A **Data Protection Level** of **Protected** *(RAID-5)* provides data protection by distributing check data corresponding to user data across multiple disks in the form of bit-by-bit parity.

Storage Capacities and Relationships

The Tested Storage Configuration (TSC) must be configured so that there is either no Unused Storage or that the sum of Total ASU Capacity plus storage required for data protection equals 50% (+-1 GiB) of the Physical Storage Capacity. This configuration meets the 50% requirement as documented below:

550.559 GB (Physical Storage Capacity) * 0.5 = 275.280 GB 183.517 GB (Total ASU Capacity) + 91.758 GB (data protection) = 275.275 GB

The following diagram *(not to scale)* documents the various storage capacities and their relationships, used in this SPC-2C benchmark measurement.



FULL DISCLOSURE REPORT


Component Description	Part Number	Qty	Price	Extd Price
MegaRAID Adapter	SAS 8888ELP	1	789.99	789.99
AIC 24-disk Enclosure	XJ-SA26-224R	1	2,087.14	2,087.14
Seagate Savvio 15K.1 disk	ST936751SS	24	276.00	6,624.00
External mini SAS Cable	SA-8888-1m	2	48.00	96.00
			Total Cost	9,597.13

Tested Storage Configuration Pricing (Priced Storage Configuration)

Differences between the Tested Storage Configuration (TSC) and Priced Storage Configuration

There were no differences between the Tested Storage Configuration and the Priced Storage Configuration.

Benchmark Configuration/Tested Storage Configuration Diagram



Host System(s) and Tested Storage Configuration Components

Host System:	Tested Storage Configuration (TSC):
SuperMicro 6035B-8 2 – 2.66 GHz Intel Xeon x5355 processors 32+32 KB L1 cache per core 4 MB L2 cache per die	1 – LSI MegaRAID SAS 8888ELP internal RAID controller with: 512 MB cache 1 - x8 PCIe 1.0 host connect
8 GB main memory	2 - x8 3 Gb/s SAS 1.0 disk connect
Windows 2003 Enterprise Edition	1 – AIC Xtore XJ-SA260224R-s disk enclosure
PCIe 1.0	24 – Seagate Savvio™ 15K, 36 GB SAS disks
	2 – x4 external SAS cables

CONFIGURATION INFORMATION

This portion of the Full Disclosure Report documents and illustrates the detailed information necessary to recreate the Benchmark Configuration (BC), including the Tested Storage Configuration (TSC), so that the SPC-2C benchmark result produced by the BC may be independently reproduced.

In each of the following sections of this document, the appropriate Full Disclosure Report requirement, from the SPC-2C benchmark specification, is stated in italics followed by the information to fulfill the stated requirement.

Benchmark Configuration (BC)/Tested Storage Configuration (TSC) Diagram

<u>Clause 10.4.5.9</u>

The Executive Summary will contain a one page BC/TSC diagram that illustrates all major components of the BC/TSC.

The Benchmark Configuration (BC)/Tested Storage Configuration (TSC) is illustrated on page 13 (Benchmark Configuration/Tested Storage Configuration Diagram).

Host System and Tested Storage Configuration Table

<u>Clause 10.4.5.10</u>

The Executive Summary will contain a table that lists the major components of each Host System and the Tested Storage Configuration.

The components that comprise each Host System and the Tested Storage Configuration are listed in the table that appears on page 13 (Host System(s) and Tested Storage Configuration Components).

Customer Tunable Parameters and Options

Clause 10.4.6.1

All Benchmark Configuration (BC) components with customer tunable parameter and options that have been altered from their default values must be listed in the FDR. The FDR entry for each of those components must include both the name of the component and the altered value of the parameter or option. If the parameter name is not self-explanatory to a knowledgeable practitioner, a brief description of the parameter's use must also be included in the FDR entry.

"Appendix B: Customer Tunable Parameters and Options" on page 52 contains the customer tunable parameters and options that have been altered from their default values for this benchmark.

Tested Storage Configuration (TSC) Creation and Configuration

<u>Clause 10.4.6.2</u>

The Full Disclosure Report must include sufficient information to recreate the logical representation of the Tested Storage Configuration (TSC). In addition to customer tunable parameters and options (Clause10.6.6.1), that information must include, at a minimum:

- A diagram and/or description of the following:
 - > All physical components that comprise the TSC. Those components are also illustrated in the BC Configuration Diagram in Clause 10.6.5.7 and the Storage Network Configuration Diagram in Clause 10.4.5.9.
 - > The logical representation of the TSC, configured from the above components that will be presented to the SPC-2C Workload Generator.
- Listings of scripts used to create the logical representation of the TSC.
- If scripts were not used, a description of the process used with sufficient detail to recreate the logical representation of the TSC.

"Appendix C: Tested Storage Configuration (TSC) Creation" on page 54 contains the detailed information that describes how to create and configure the logical TSC.

SPC-2C Workload Generator Storage Configuration

<u>Clause 10.4.6.3</u>

The Full Disclosure Report will include all SPC-2C Workload Generator storage configuration commands and parameters used in the SPC-2C benchmark measurement.

The SPC-2C Workload Generator storage configuration commands and parameters for this measurement appear in "Appendix D: SPC-2C Workload Generator Storage Commands and Parameters" on page 54.

SPC-2C DATA REPOSITORY

This portion of the Full Disclosure Report presents the detailed information that fully documents the various SPC-2C storage capacities and mappings used in the Tested Storage Configuration. "SPC-2C Data Repository Definitions" on page 47 contains definitions of terms specific to the SPC-2C Data Repository.

In each of the following sections of this document, the appropriate Full Disclosure Report requirement, from the SPC-2C benchmark specification, is stated in italics followed by the information to fulfill the stated requirement.

SPC-2C Storage Capacities and Relationships

<u>Clause 10.4.7.1</u>

Two tables and an illustration documenting the storage capacities and relationships of the SPC-2C Storage Hierarchy (Clause 2.1) shall be included in the FDR.

SPC-2C Storage Capacities

SPC-2C Storage Capacities			
Storage Hierarchy Component Units Capa			
Total ASU Capacity	Gigabytes (GB)	293.626	
Addressable Storage Capacity	Gigabytes (GB)	578.210	
Configured Storage Capacity	Gigabytes (GB)	867.315	
Physical Storage Capacity	Gigabytes (GB)	880.894	
Data Protection (Protected, RAID-5)	Gigabytes (GB)	146.813	
Required Storage	Gigabytes (GB)	0.000	
Global Storage Overhead	Gigabytes (GB)	0.000	
Total Unused Storage	Gigabytes (GB)	440.455	

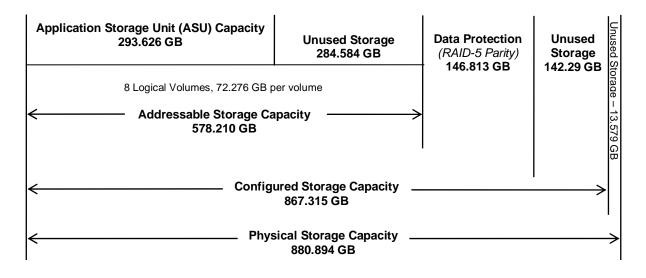
	Addressable Storage Capacity	Configured Storage Capacity	Physical Storage Capacity
Total ASU Capacity	50.78%	33.85%	33.33%
Data Protection (Protected, RAID-5)		16.93%.	16.67%
Addressable Storage Capacity		66.67%	65.64%
Required Storage		0.00%	0.00%
Configured Storage Capacity			98.46%
Global Storage Overhead			0.00%
Unused Storage:			
Addressable	49.22%		
Configured		16.41%	
Physical			1.54%

SPC-2C Storage Hierarchy Ratios

The Physical Storage Capacity consisted of 880.894 GB distributed over 24 disk drives each with a formatted capacity of 36.704 GB. There was 13.579 GB (1.54%) of Unused Storage within the Physical Storage Capacity. Global Storage Overhead consisted of 0.000 GB (0.00%) of Physical Storage Capacity. There was 142.292 GB (16.41%) of Unused Storage within the Configured Storage Capacity. The Total ASU Capacity utilized 50.78% of the Addressable Storage Capacity resulting in 284.584 GB (49.22%) of Unused Storage within the Addressable Storage Capacity.

SPC-2C Storage Capacities and Relationships Illustration

The various storage capacities configured in the benchmark result are illustrated below (not to scale).



Logical Volume Capacity and ASU Mapping

Clause 10.4.7.2

A table illustrating the capacity of the Application Storage Unit (ASU) and the mapping of Logical Volumes to ASU will be provided in the FDR. Capacity must be stated in gigabytes (GB) as a value with a minimum of two digits to the right of the decimal point. Each Logical Volume will be sequenced in the table from top to bottom per its position in the contiguous address space of the ASU. Each Logical Volume entry will list its total capacity, the portion of that capacity used for the ASU, and any unused capacity.

Logical Volume (LV) Capacity and Mapping				
ASU (293.626 GB)				
	Total Capacity Capacity Capacity (GB) Used (GB) Unused (GE)			
Logical Volumes 1-8	72.276 per LV	36.703 per LV	36.573 per LV	

See the Storage Definition (sd) entries in "Appendix D: SPC-2C Workload Generator Storage Commands and Parameters" on page 54 for more detailed configuration information.

SPC-2C TEST EXECUTION RESULTS

This portion of the Full Disclosure Report documents the results of the various SPC-2C Test, Test Phases, Test Run Sequences, and Test Runs. "SPC-2C Test Execution Definitions" on page 48 contains definitions of terms specific to the SPC-2C Data Repository.

In each of the following sections of this document, the appropriate Full Disclosure Report requirement, from the SPC-2C benchmark specification, is stated in italics followed by the information to fulfill the stated requirement.

SPC-2C Tests, Test Phases, Test Run Sequences, and Test Runs

The SPC-2C benchmark consists of the following Tests, Test Phases, Test Run Sequences, and Test Runs:

Large File Processing Test

- > WRITE ONLY Test Phase
 - Test Run Sequence 1
 - ✓ Test Run 1 1024 KiB Transfer maximum number of Streams
 - ✓ Test Run 2 1024 KiB Transfer 50% of Test Run 1's Streams value
 - ✓ Test Run 3 1024 KiB Transfer 25% of Test Run 1's Streams value
 - ✓ Test Run 4 1024 KiB Transfer 12.5% of Test Run 1's Streams value
 - ✓ Test Run 5 1024 KiB Transfer single (1) Stream
 - Test Run Sequence 2
 - ✓ Test Run 6 256 KiB Transfer maximum number of Streams
 - ✓ Test Run 7 256 KiB Transfer 50% of Test Run 6's Streams value
 - ✓ Test Run 8 256 KiB Transfer 25% of Test Run 6's Streams value
 - ✓ Test Run 9 256 KiB Transfer 12.5% of Test Run 6's Streams value
 - ✓ Test Run 10 256 KiB Transfer single (1) Stream
- > **READ-WRITE Test Phase**
 - Test Run Sequence 3
 - ✓ Test Run 11 1024 KiB Transfer maximum number of Streams
 - ✓ Test Run 12 1024 KiB Transfer 50% of Test Run 11's Streams value
 - ✓ Test Run 13 1024 KiB Transfer 25% of Test Run 11's Streams value
 - ✓ Test Run 14 1024 KiB Transfer 12.5% of Test Run 11's Streams value
 - ✓ Test Run 15 1024 KiB Transfer single (1) Stream
 - Test Run Sequence 4
 - ✓ Test Run 16 256 KiB Transfer maximum number of Streams
 - ✓ Test Run 17 256 KiB Transfer 50% of Test Run 16's Streams value
 - ✓ Test Run 18 256 KiB Transfer 25% of Test Run 16's Streams value
 - ✓ Test Run 19 256 KiB Transfer 12.5% of Test Run 16's Streams value
 - ✓ Test Run 20 256 KiB Transfer single (1) Stream

SPC-2C TEST EXECUTION RESULTS

Large File Processing Test (continued)

- > **READ ONLY Test Phase**
 - Test Run Sequence 5
 - ✓ Test Run 21 1024 KiB Transfer maximum number of Streams
 - ✓ Test Run 22 1024 KiB Transfer 50% of Test Run 21's Streams value
 - ✓ Test Run 23 1024 KiB Transfer 25% of Test Run 21's Streams value
 - ✓ Test Run 24 1024 KiB Transfer 12.5% of Test Run 21's Streams value
 - ✓ Test Run 25 1024 KiB Transfer single (1) Stream
 - Test Run Sequence 6
 - ✓ Test Run 26 256 KiB Transfer maximum number of Streams
 - ✓ Test Run 27 256 KiB Transfer 50% of Test Run 26's Streams value
 - ✓ Test Run 28 256 KiB Transfer 25% of Test Run 26's Streams value
 - ✓ Test Run 29 256 KiB Transfer 12.5% of Test Run 26's Streams value
 - ✓ Test Run 30 256 KiB Transfer single (1) Stream

Large Database Query Test

- > 1024 KIB TRANSFER SIZE Test Phase
 - Test Run Sequence 1
 - ✓ Test Run 1 4 I/O Requests Outstanding maximum number of Streams
 - ✓ Test Run 2 4 I/O Requests Outstanding 50% of Test Run 1's Streams value
 - ✓ Test Run 3 4 I/O Requests Outstanding 25% of Test Run 1's Streams value
 - ✓ Test Run 4 4 I/O Requests Outstanding 12.5% of Test Run 1's Streams value
 - ✓ Test Run 5 4 I/O Requests Outstanding single (1) Stream
 - Test Run Sequence 2
 - ✓ Test Run 6 1 I/O Request Outstanding maximum number of Streams
 - ✓ Test Run 7 1 I/O Request Outstanding 50% of Test Run 6's Streams value
 - ✓ Test Run 8 1 I/O Request Outstanding 25% of Test Run 6's Streams value
 - ✓ Test Run 9 1 I/O Request Outstanding 12.5% of Test Run 6's Streams value
 - ✓ Test Run 10 1 I/O Request Outstanding single (1) Stream
- > 64 KIB TRANSFER SIZE Test Phase
 - Test Run Sequence 3
 - ✓ Test Run 11 4 I/O Requests Outstanding maximum number of Streams
 - ✓ Test Run 12 4 I/O Requests Outstanding 50% of Test Run 11's Streams value
 - ✓ Test Run 13 4 I/O Requests Outstanding 25% of Test Run 11's Streams value
 - ✓ Test Run 14 4 I/O Requests Outstanding 12.5% of Test Run 11's Streams value
 - ✓ Test Run 15 4 I/O Requests Outstanding single (1) Stream
 - Test Run Sequence 4
 - ✓ Test Run 16 1 I/O Request Outstanding maximum number of Streams
 - ✓ Test Run 17 1 I/O Request Outstanding 50% of Test Run 16's Streams value
 - ✓ Test Run 18 1 I/O Request Outstanding 25% of Test Run 16's Streams value
 - ✓ Test Run 19 1 I/O Request Outstanding 12.5% of Test Run 16's Streams value
 - ✓ Test Run 20 1 I/O Request Outstanding single (1) Stream

FULL DISCLOSURE REPORT

Video on Demand Delivery Test

- > Video on Demand Delivery Test Run
- Data Persistence Test

SPC BENCHMARK 2CTM V1.1

- > Data Persistence Test Run 1
- > Data Persistence Test Run 2

Each Test is an atomic unit that must be executed from start to finish before any other Test, Test Phase, or Test Run may be executed.

The results from each Test, Test Phase, and Test Run are listed below along with a more detailed explanation of each component.

FULL DISCLOSURE REPORT

Large File Processing Test

<u>Clause 6.4.3.1</u>

The Large File Processing Test consists of the I/O operations associated with the type of applications, in a wide range of fields, which require simple sequential processing of one or more large files. Specific examples of those types of applications include scientific computing and large-scale financial processing

<u>Clause 6.4.3.2</u>

The Large File Processing Test has three Test Phases, which shall be executed in the following uninterrupted sequence:

- 1. WRITE ONLY
- 2. READ-WRITE
- 3. READ ONLY

The BC shall not be restarted or manually disturbed, altered, or adjusted during the execution of the Large File Processing Test. If power is lost to the BC during this Test all results shall be rendered invalid and the Test re-run in its entirety.

<u>Clause 10.4.8.1</u>

The Full Disclosure Report will contain the following content for the Large File Processing Test:

- 1. A listing of the SPC-2C Workload Generator commands and parameters used to execute each of the Test Runs in the Large File Processing Test.
- 2. The human readable SPC-2C Test Results File for each of the Test Runs in the Large File Processing Test.
- 3. A table that contains the following information for each Test Run in all three Test Phases of the Large File Processing Test:
 - The number Streams specified.
 - The Ramp-Up duration in seconds.
 - The Measurement Interval duration in seconds.
 - The average data rate, in MB per second, for the Measurement Interval.
 - The average data rate, in MB per second, per Stream for the Measurement Interval.
- 4. Average Data Rate and Average Data Rate per Stream graphs as defined in Clauses 10.1.1 and 10.1.2.

SPC-2C Workload Generator Commands and Parameters

The SPC-2C Workload Generator commands and parameters for the Large File Processing Test Runs are documented in "Appendix E: SPC-2C Workload Generator Execution Commands and Parameters" on Page 60.

SPC-2C Test Results File

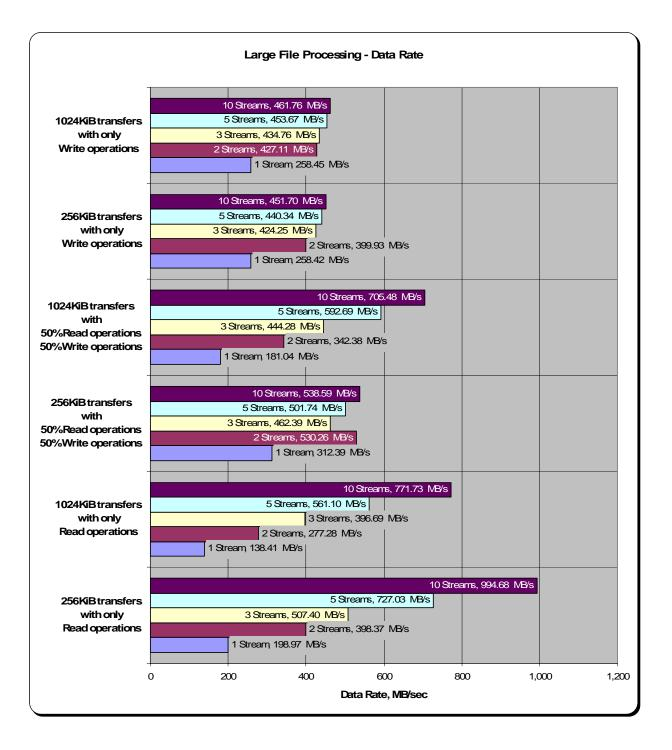
A link to the SPC-2C Test Results file generated from the Large File Processing Test Runs is listed below.

SPC-2C Large File Processing Test Results File

SPC-2C Large File Processing Average Data Rates (MB/s)

The average Data Rate (MB/s) for each Test Run in the three Test Phases of the SPC-2C Large File Processing Test is listed in the table below as well as illustrated in the following graph.

Test Run Sequence	1 Stream	2 Streams	3 Streams	5 Streams	10 Streams
Write 1024KiB	258.45	427.11	434.76	453.67	461.76
Write 256KiB	258.42	399.93	424.25	440.34	451.70
Read/Write 1024KiB	181.04	342.38	444.28	592.69	705.48
Read/Write 256KiB	312.39	530.26	462.39	501.74	538.59
Read 1024KiB	138.41	277.28	396.69	561.10	771.73
Read 256KiB	198.97	398.37	507.40	727.03	994.68



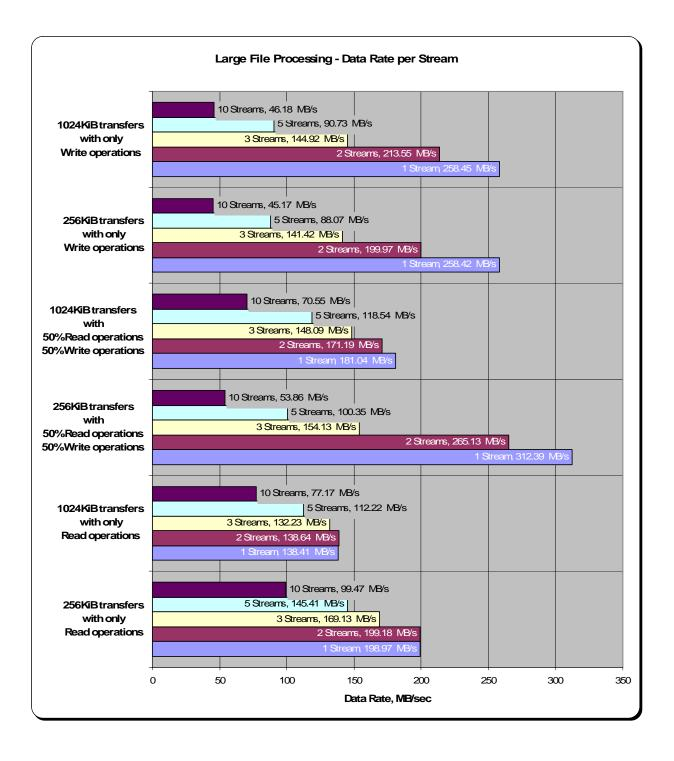
SPC-2C Large File Processing Average Data Rates Graph

FULL DISCLOSURE REPORT

SPC-2C Large File Processing Average Data Rate per Stream

The average Data Rate per Stream for each Test Run in the three Test Phases of the SPC-2C Large File Processing Test is listed in the table below as well as illustrated in the following graph.

Test Run Sequence	1 Stream	2 Streams	3 Streams	5 Streams	10 Streams
Write 1024KiB	258.45	213.55	144.92	90.73	46.18
Write 256KiB	258.42	199.97	141.42	88.07	45.17
Read/Write 1024KiB	181.04	171.19	148.09	118.54	70.55
Read/Write 256KiB	312.39	265.13	154.13	100.35	53.86
Read 1024KiB	138.41	138.64	132.23	112.22	77.17
Read 256KiB	198.97	199.18	169.13	145.41	99.47



SPC-2C Large File Processing Average Data Rate per Stream Graph

 SPC BENCHMARK 2C[™] V1.1
 F

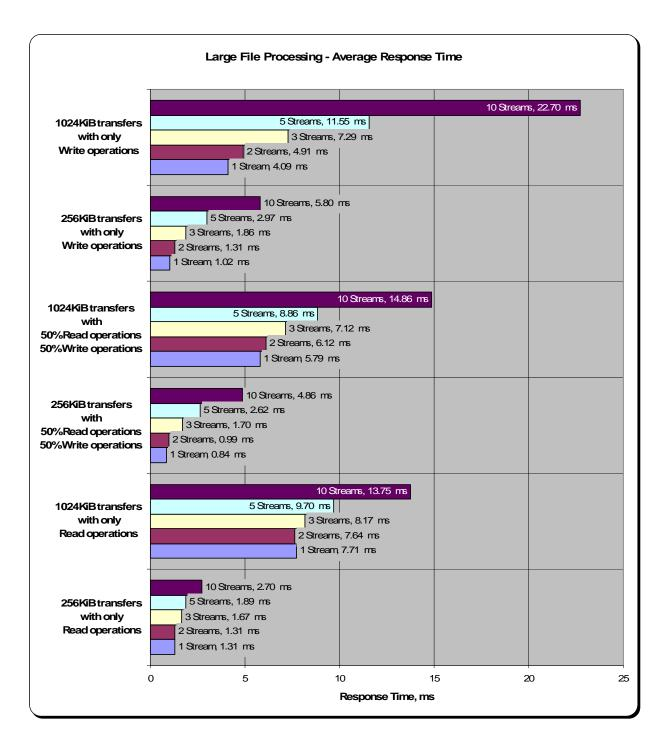
 LSI Corporation
 LSI MegaRAID SAS 8888ELP (24 disks)

FULL DISCLOSURE REPORT

SPC-2C Large File Processing Average Response Time

The average Response Time, milliseconds (ms), for each Test Run in the three Test Phases of the SPC-2C Large File Processing Test is listed in the table below as well as illustrated in the following graph.

Test Run Sequence	1 Stream	2 Streams	3 Streams	5 Streams	10 Streams
Write 1024KiB	4.09	4.91	7.29	11.55	22.70
Write 256KiB	1.02	1.31	1.86	2.97	5.80
Read/Write 1024KiB	5.79	6.12	7.12	8.86	14.86
Read/Write 256KiB	0.84	0.99	1.70	2.62	4.86
Read 1024KiB	7.71	7.64	8.17	9.70	13.75
Read 256KiB	1.31	1.31	1.67	1.89	2.70



SPC-2C Large File Processing Average Response Time Graph

LSI MegaRAID SAS 8888ELP (24 disks)

Large File Processing Test – WRITE ONLY Test Phase

<u>Clause 10.4.8.1.1</u>

- 1. A table that will contain the following information for each "WRITE ONLY, 1024 KiB Transfer Size" Test Run:
 - The number of Streams specified.
 - The average data rate, average data rate per stream, and average Response Time reported at five second intervals.
- 2. Average Data Rate (intervals), Average Data Rate per Stream (intervals), and Average Response Time (intervals) graphs for the "WRITE ONLY, 1024 KiB Transfer Size" Test Runs as specified in Clauses 10.1.4 10.1.6.
- 3. A table that will contain the following information for each "WRITE ONLY, 256 KiB Transfer Size" Test Run:
 - The number of Streams specified.
 - The average data rate, average data rate per stream, and average Response Time reported at five second intervals.
- 4. Average Data Rate (intervals), Average Data Rate per Stream (intervals), and Average Response Time (intervals) graphs for the "WRITE ONLY, 256 KiB Transfer Size" Test Runs as specified in Clauses 10.1.4 10.1.6.

The tables and graphs for the SPC-2C Large File Processing WRITE ONLY Test Phase are available via the link listed below.

SPC-2C Large File Processing WRITE ONLY Test Phase – Data Tables and Graphs

Large File Processing Test – READ-WRITE Test Phase

Clause 10.4.8.1.2

- 1. A table that will contain the following information for each "READ-WRITE, 1024 KiB Transfer Size" Test Run:
 - The number of Streams specified.
 - The average data rate, average data rate per stream, and average Response Time reported at five second intervals.
- 2. Average Data Rate (intervals), Average Data Rate per Stream (intervals), and Average Response Time (intervals) graphs for the "READ-WRITE, 1024 KiB Transfer Size" Test Runs as specified in Clauses 10.1.4 10.1.6.
- 3. A table that will contain the following information for each "READ-WRITE, 256 KiB Transfer Size" Test Run:
 - The number of Streams specified.
 - The average data rate, average data rate per stream, and average Response Time reported at five second intervals.
- 4. Average Data Rate (intervals), Average Data Rate per Stream (intervals), and Average Response Time (intervals) graphs for the "READ-WRITE, 256 KiB Transfer Size" Test Runs as specified in Clauses 10.1.4 10.1.6.

The tables and graphs for the SPC-2C Large File Processing READ-WRITE Test Phase are available via the link listed below.

SPC-2C Large File Processing READ-WRITE Test Phase – Data Tables and Graphs

Large File Processing Test – READ ONLY Test Phase

Clause 10.4.8.1.3

- 1. A table that will contain the following information for each "READ ONLY, 1024 KiB Transfer Size" Test Run:
 - The number of Streams specified.
 - The average data rate, average data rate per stream, and average Response Time reported at five second intervals.
- 2. Average Data Rate (intervals), Average Data Rate per Stream (intervals), and Average Response Time (intervals) graphs for the "READ ONLY, 1024 KiB Transfer Size" Test Runs as specified in Clauses 10.1.4 10.1.6.
- 3. A table that will contain the following information for each "READ ONLY, 256 KiB Transfer Size" Test Run:
 - The number of Streams specified.
 - The average data rate, average data rate per stream, and average Response Time reported at five second intervals.
- 4. Average Data Rate (intervals), Average Data Rate per Stream (intervals), and Average Response Time (intervals) graphs for the "READ ONLY, 256 KiB Transfer Size" Test Runs as specified in Clauses 10.1.4 10.1.6.

The tables and graphs for the SPC-2C Large File Processing READ ONLY Test Phase are available via the link listed below.

SPC-2C Large File Processing READ ONLY Test Phase – Data Tables and Graphs

Large Database Query Test

Clause 6.4.4.1

The Large Database Query Test is comprised of a set of I/O operations representative of scans or joins of large relational tables such as those performed for data mining or business intelligence.

<u>Clause 6.4.4.2</u>

The Large Database Query Test has two Test Phases, which shall be executed in the following uninterrupted sequence:

- 1. 1024 KIB TRANSFER SIZE
- 2. 64 KIB TRANSFER SIZE

The BC shall not be restarted or manually disturbed, altered, or adjusted during the execution of the Large File Processing Test. If power is lost to the BC during this Test all results shall be rendered invalid and the Test re-run in its entirety.

<u>Clause 10.4.8.2</u>

The Full Disclosure Report will contain the following content for the Large Database Query Test:

- 1. A listing of the SPC-2C Workload Generator commands and parameters used to execute each of the Test Runs in the Large Database Query Test.
- 2. The human readable SPC-2C Test Results File for each of the Test Runs in the Large Database Query Test.
- 3. The following three tables, defined in Clauses 10.1.1 10.1.3.:
 - Average Data Rate: This table will will contain the average Data Rate, in MB per second, for the Measurement Interval of each Test Run in the Large Database Query Test.
 - Average Data Rate per Stream: This table will will contain the average Data Rate per Stream, in MB per second, for the Measurement Interval of each Test Run in the Large Database Query Test.
 - Average Response Time: This table will contain the average Response Time, in milliseconds (ms), for the Measurement Interval of each Test Run in the Large Database Query Test.

Each table will also include the following information for each Test Run:

- The number of Streams specified.
- The Ramp-Up duration in seconds.
- The Measurement Interval duration in seconds.
- 4. Average Data Rate, Average Data Rate per Stream, and Average Response Time graphs as defined in Clauses 10.1.1, 10.1.2, and 10.1.3.

SPC-2C Workload Generator Commands and Parameters

The SPC-2C Workload Generator commands and parameters for the Large Database Query Test Runs are documented in "Appendix E: SPC-2C Workload Generator Execution Commands and Parameters" on Page 60.

SPC-2C Test Results File

A link to the SPC-2C Test Results file generated from the Large Database Query Test Runs is listed below.

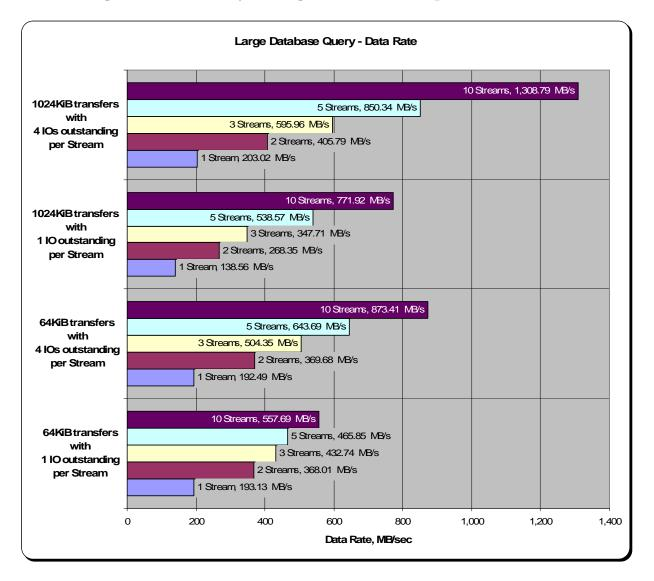
SPC-2C Large Database Query Test Results File

SPC-2C Large Database Query Average Data Rates (MB/s)

The average Data Rate (MB/s) for each Test Run in the two Test Phases of the SPC-2C Large Database Query Test is listed in the table below as well as illustrated in the following graph.

Test Run Sequence	1 Stream	2 Streams	3 Streams	5 Streams	10 Streams
1024KiB w/ 4 IOs/Stream	203.02	405.79	595.96	850.34	1,308.79
1024KiB w/ 1 IO/Stream	138.56	268.35	347.71	538.57	771.92
64KiB w/ 4 IOs/Stream	192.49	369.68	504.35	643.69	873.41
64KiB w/ 1 IO/Stream	193.13	368.01	432.74	465.85	557.69

SPC-2C Large Database Query Average Data Rates Graph



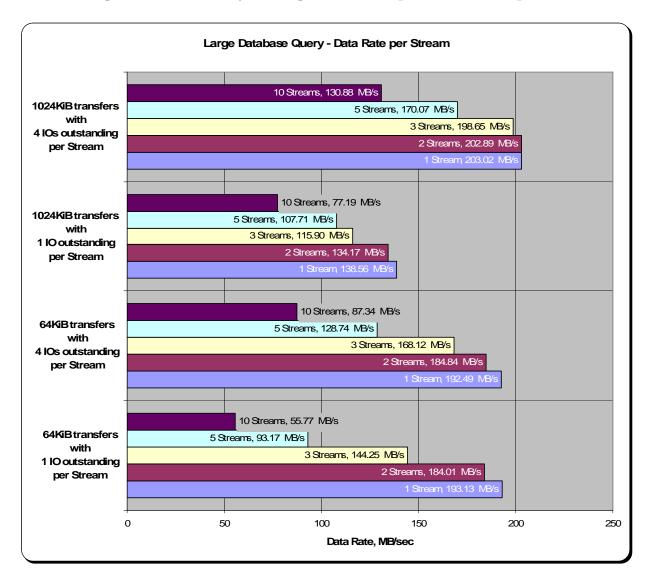
SPC BENCHMARK 2C[™] V1.1 LSI Corporation FULL DISCLOSURE REPORT

SPC-2C Large Database Query Average Data Rate per Stream

The average Data Rate per Stream for each Test Run in the two Test Phases of the SPC-2C Large Database Query Test is listed in the table below as well as illustrated in the following graph.

Test Run Sequence	1 Stream	2 Streams	3 Streams	5 Streams	10 Streams
1024KiB w/ 4 IOs/Stream	203.02	202.89	198.65	170.07	130.88
1024KiB w/ 1 IO/Stream	138.56	134.17	115.90	107.71	77.19
64KiB w/ 4 IOs/Stream	192.49	184.84	168.12	128.74	87.34
64KiB w/ 1 IO/Stream	193.13	184.01	144.25	93.17	55.77

SPC-2C Large Database Query Average Data Rate per Stream Graph



SPC BENCHMARK 2CTM V1.1 LSI Corporation FULL DISCLOSURE REPORT

Submitted for Review: DECEMBER 10, 2008 Submission Identifier: D00008

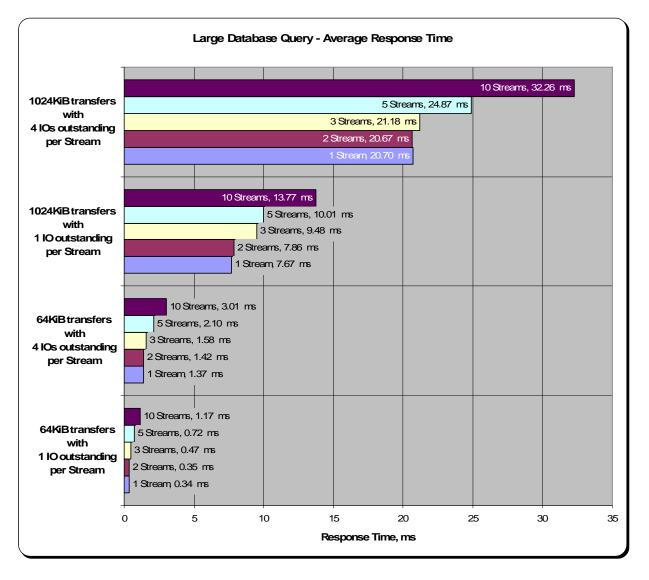
LSI Corporation LSI MegaRAID SAS 8888ELP (24 disks)

SPC-2C Large Database Query Average Response Time

The average Response Time, in milliseconds, for each Test Run in the two Test Phases of the SPC-2C Large Database Query Test is listed in the table below as well as illustrated in the following graph.

Test Run Sequence	1 Stream	2 Streams	3 Streams	5 Streams	10 Streams
1024KiB w/ 4 IOs/Stream	20.70	20.67	21.18	24.87	32.26
1024KiB w/ 1 IO/Stream	7.67	7.86	9.48	10.01	13.77
64KiB w/ 4 IOs/Stream	1.37	1.42	1.58	2.10	3.01
64KiB w/ 1 IO/Stream	0.34	0.35	0.47	0.72	1.17

SPC-2C Large Database Query Average Response Time Graph



SPC BENCHMARK 2C™ V1.1FuLSI CorporationLSI MegaRAID SAS 8888ELP (24 disks)

FULL DISCLOSURE REPORT

Large Database Query Test - 1024 KIB TRANSFER SIZE Test Phase

<u>Clause 10.4.8.2.1</u>

- 1. A table that will contain the following information for each "1024 KiB Transfer Size, 4 Outstanding I/Os" Test Run:
 - The number of Streams specified.
 - The average data rate, average data rate per stream, and average Response Time reported at five second intervals.
- 2. Average Data Rate by Intervals, Average Data Rate per Stream by Intervals, and Average Response Time by Intervals graphs for the "1024 KIB TRANSFER SIZE, 4 Outstanding I/Os" Test Runs as specified in Clauses 10.1.4 10.1.6.
- 3. A table that will contain the following information for each "1024 KiB Transfer Size, 1 Outstanding I/O" Test Run:
 - The number of Streams specified.
 - The average data rate, average data rate per stream, and average Response Time reported at five second intervals.
- 4. Average Data Rate by Intervals, Average Data Rate per Stream by Intervals, and Average Response Time by Intervals graphs for the "1024 KIB TRANSFER SIZE, 4 Outstanding I/Os" Test Runs as specified in Clauses 10.1.4 10.1.6.

The tables and graphs for the SPC-2C Large Database Query 1024 KIB TRANSFER Test Phase are available via the link listed below.

SPC-2C Large Database Query 1024 KIB TRANSFER SIZE Test Phase – Data Tables and Graphs

Large Database Query Test - 64 KIB TRANSFER SIZE Test Phase

<u>Clause 10.4.8.2.2</u>

- 1. A table that will contain the following information for each "64 KiB Transfer Size, 4 Outstanding I/Os" Test Run:
 - The number of Streams specified.
 - The average data rate, average data rate per stream, and average Response Time reported at five second intervals.
- 2. Average Data Rate by Intervals, Average Data Rate per Stream by Intervals, and Average Response Time by Intervals graphs for the "64 KIB TRANSFER SIZE, 4 Outstanding I/Os" Test Runs as specified in Clauses 10.1.4 10.1.6.
- 3. A table that will contain the following information for each "64 KiB Transfer Size, 1 Outstanding I/O" Test Run:
 - The number of Streams specified.
 - The average data rate, average data rate per stream, and average Response Time reported at five second intervals.
- 4. Average Data Rate by Intervals, Average Data Rate per Stream by Intervals, and Average Response Time by Intervals graphs for the "64 KIB TRANSFER SIZE, 4 Outstanding I/Os" Test Runs as specified in Clauses 10.1.4 10.1.6.

The tables and graphs for the SPC-2C Large Database Query 64 KIB TRANSFER Test Phase are available via the link listed below.

SPC-2C Large Database Query 64 KIB TRANSFER SIZE Test Phase – Data Tables and Graphs

Video on Demand Delivery Test

Clause 6.4.5.1

The Video on Demand Delivery Test represents the I/O operations required to enable individualized video entertainment for a community of subscribers, which draw from a digital film library.

<u>Clause 6.4.5.2</u>

The Video on Demand Delivery Test consists of one (1) Test Run.

The BC shall not be restarted or manually disturbed, altered, or adjusted during the execution of the Video on Demand Delivery Test. If power is lost to the BC during this Test all results shall be rendered invalid and the Test re-run in its entirety.

Clause 10.4.8.3

The Full Disclosure Report will contain the following content for the Video on Demand Delivery Test:

- 1. A listing of the SPC-2C Workload Generator commands and parameters used to execute the Test Run in the Video on Demand Delivery Test.
- 2. The human readable SPC-2C Test Results File for the Test Run in the Video on Demand Delivery Test.
- 3. A table that contains the following information for the Test Run in the Video on Demand Delivery Test:
 - The number Streams specified.
 - The Ramp-Up duration in seconds.
 - The Measurement Interval duration in seconds.
 - The average data rate, in MB per second, for the Measurement Interval.
 - The average data rate, in MB per second, per Stream for the Measurement Interval.
- 4. A table that contains the following information for the single Video on Demand Delivery Test Run:
 - The number Streams specified.
 - The average data rate, average data rate per stream, average Response Time, and Maximum Response Time reported at 60 second intervals.
- 5. Average Data Rate by Interval and Average Response Time by Interval graphs for the single Video on Demand Delivery Test Run as specified in Clauses 10.1.4-2-10.1.6.
- 6. A Maximum Response Time (intervals) graph as specified in Clause 10.1.9.

SPC-2C Workload Generator Commands and Parameters

The SPC-2C Workload Generator commands and parameters for the Video on Demand Delivery Test Run are documented in "Appendix E: SPC-2C Workload Generator Execution Commands and Parameters" on Page 60.

SPC-2C Test Results File

A link to the SPC-2C Test Results file generated from the Video on Demand Delivery Test Run is listed below.

SPC-2C Video on Demand Delivery Test Results File

SPC-2C Video on Demand Delivery Test Run Data

The number of Streams specified, Ramp-Up duration in seconds, Measurement Interval duration in seconds, average Data Rate for the Measurement Interval, and average Data Rate per Stream for the Measurement Interval are listed in the following table.

SPC-2-VOD	TR1
Number of Streams	660
Ramp-up Time, sec	1200
Measurement Interval, sec	7200
Average Data Rate, MB/sec	519.05
Per Stream Data Rate, MB/sec	0.79
Average Response Time, ms	58.29
Average Max Response Time, ms	360.15

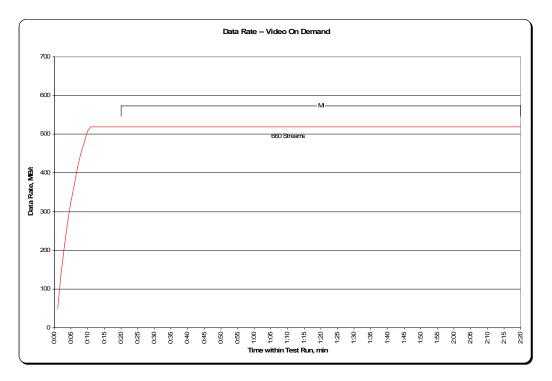
Video on Demand Delivery Test - TEST RUN DATA BY INTERVAL

The SPC-2C Video on Demand Delivery Test Run data is contained in the table that appears on the next page. That table is followed by graphs illustrating the average Data Rate and average Data Rate per Stream produced by the same Test Runs. The table and graphs present the data at sixty second intervals.

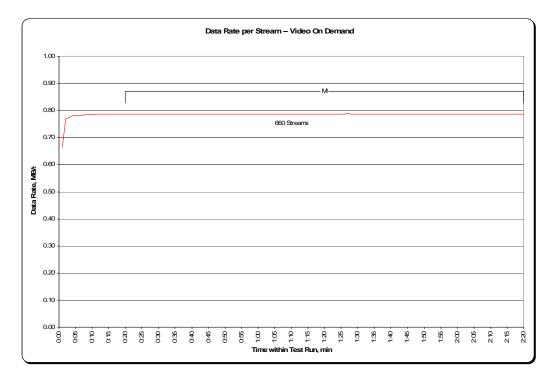
TR1		660 St	reams		TR1			reams		TR1			reams	
Test Run		Data Rate /		Maximum	Test Run	D. (. D. (.	Data Rate /		Maximum	Test Run	D. (. D. (.	Data Rate /		Maximum
Sequence Time	Data Rate, MB/sec	Stream, MB/sec	Response Time, ms	Response Time, ms	Sequence Time	Data Rate, MB/sec	Stream, MB/sec	Response Time, ms	Response Time, ms	Sequence Time	Data Rate, MB/sec	Stream, MB/sec	Response Time, ms	Response Time, ms
									,				,	
0:01:00	48.89	0.66	3.53	22.16	0:51:00	519.05	0.79		325.68	1:41:00	519.04	0.79	60.43	355.11
0:02:00	136.42	0.77	7.24	83.66	0:52:00	519.03	0.79		330.23	1:42:00	519.03	0.79	59.21	360.77
0:03:00	209.54	0.77	9.03	46.80	0:53:00	519.05	0.79		335.17	1:43:00	519.06	0.79	56.73	347.95
0:04:00	272.55	0.78	11.48	72.74	0:54:00	518.99	0.79		330.42	1:44:00	518.91	0.79	57.12	296.47
0:05:00	324.65	0.78	15.25	115.44	0:55:00	519.07	0.79		326.75	1:45:00	519.01	0.79	60.00	338.87
0:06:00	367.33	0.78	18.93	147.35	0:56:00	519.04	0.79		339.86	1:46:00	519.04	0.79	62.29	348.48
0:07:00	415.49	0.78	26.68	191.10	0:57:00	519.03	0.79		338.16	1:47:00	519.17	0.79	60.49	326.91
0:08:00 0:09:00	450.39 477.42	0.78 0.78	33.61	211.31 270.25	0:58:00 0:59:00	519.03 519.13	0.79 0.79		344.69	1:48:00	519.01	0.79 0.79	58.62 57.85	313.84
0:09:00	477.42 506.84	0.78	44.26 58.75	353.60	1:00:00	519.13	0.79		349.17 354.89	1:49:00	518.93 519.11	0.79	57.65 58.16	373.22 365.80
0:10:00	506.84 519.04		56.75 64.63	358.48	1:00:00	519.03	0.79		354.69 385.48	1:50:00 1:51:00	519.11	0.79	59.18	453.87
0:11:00	519.04	0.79 0.79	64.63 64.56	374.24	1:02:00	519.07	0.79	57.50 56.53	365.46	1:52:00	519.03	0.79	59.16 58.66	453.87 429.88
0:12:00	518.99	0.79	64.30	374.24	1:02:00	519.05	0.79		329.14	1:52:00	518.96	0.79	59.30	384.43
0:13:00	519.14	0.79	64.64	391.22	1:03:00	519.07	0.79		298.95	1:54:00	518.98	0.79	59.30	463.73
0:14:00	519.04	0.79	65.34	391.22	1:04:00	519.00	0.79	55.57	332.93	1:55:00	519.01	0.79	57.86	403.73
0:15:00	518.98	0.79	64.96	389.10	1:06:00	519.00	0.79		303.14	1:56:00	518.91	0.79	57.80	391.55
0:18:00	519.03	0.79	64.90	384.36	1:07:00	519.02	0.79	57.65	303.14	1:57:00	519.01	0.79	57.59	400.69
0:17:00	519.05	0.79	64.26	406.92	1:08:00	519.02	0.79		341.88	1:58:00	519.04	0.79	56.97	377.81
0:10:00	519.00	0.79	64.23	385.55	1:09:00	518.98	0.79	57.82	370.45	1:59:00	519.13	0.79	57.18	410.27
0:20:00	518.97	0.79	64.18	382.96	1:10:00	518.99	0.79		436.23	2:00:00	519.06	0.79	57.27	381.80
0:20:00	519.06	0.79	62.53	387.80	1:11:00	519.10	0.79		415.96	2:00:00	519.08	0.79	58.27	347.83
0:22:00	519.13	0.79	57.25	355.71	1:12:00	519.03	0.79		353.65	2:02:00	519.07	0.79	57.96	331.40
0:23:00	519.04	0.79	57.23	321.16	1:12:00	519.05	0.79		387.02	2:02:00	519.05	0.79	56.95	340.72
0:24:00	518.99	0.79	58.85	365.37	1:14:00	519.11	0.79		363.72	2:04:00	519.02	0.79	58.04	312.92
0:25:00	518.99	0.79	59.45	350.87	1:15:00	519.01	0.79		368.19	2:05:00	519.04	0.79	57.01	308.83
0:26:00	519.02	0.79	60.98	382.16	1:16:00	519.04	0.79		371.77	2:06:00	519.05	0.79	56.67	323.15
0:27:00	518.96	0.79	60.55	387.08	1:17:00	519.11	0.79	57.23	383.41	2:07:00	519.14	0.79	55.13	321.24
0:28:00	519.02	0.79	59.74	388.25	1:18:00	519.06	0.79	57.15	373.29	2:08:00	519.06	0.79	55.73	330.95
0:29:00	518.98	0.79	60.61	359.80	1:19:00	519.09	0.79		375.63	2:09:00	519.02	0.79	58.29	336.03
0:30:00	519.08	0.79	61.36	364.15	1:20:00	519.00	0.79	56.78	371.89	2:10:00	519.01	0.79	55.53	339.55
0:31:00	519.08	0.79	61.63	357.07	1:21:00	519.08	0.79	58.08	376.68	2:11:00	519.06	0.79	55.38	358.65
0:32:00	519.13	0.79	62.66	370.55	1:22:00	519.06	0.79	56.90	365.40	2:12:00	518.99	0.79	55.01	348.50
0:33:00	519.08	0.79	62.66	356.38	1:23:00	519.05	0.79	56.36	343.28	2:13:00	519.08	0.79	55.27	343.39
0:34:00	519.04	0.79	61.09	350.62	1:24:00	519.10	0.79	54.75	348.01	2:14:00	519.09	0.79	54.84	346.32
0:35:00	519.12	0.79	60.80	365.47	1:25:00	518.96	0.79	56.73	435.07	2:15:00	519.08	0.79	55.35	331.51
0:36:00	519.05	0.79	61.50	369.16	1:26:00	518.57	0.79	74.40	686.07	2:16:00	519.05	0.79	54.59	338.57
0:37:00	519.03	0.79	60.79	361.09	1:27:00	519.63	0.79	82.27	766.52	2:17:00	519.13	0.79	54.67	327.01
0:38:00	518.98	0.79	61.72	367.83	1:28:00	518.96	0.79	57.50	435.91	2:18:00	519.10	0.79	55.11	303.47
0:39:00	519.04	0.79	61.43	358.01	1:29:00	518.99	0.79	57.34	349.76	2:19:00	518.99	0.79	53.96	310.94
0:40:00	518.99	0.79	61.59	372.23	1:30:00	519.08	0.79	58.72	315.55	2:20:00	519.08	0.79	53.72	320.15
0:41:00	519.12	0.79	63.18	393.90	1:31:00	519.04	0.79	58.79	306.55					
0:42:00	519.03	0.79	59.76	359.54	1:32:00	519.04	0.79	58.48	316.78					
0:43:00	519.05	0.79	60.30	393.65	1:33:00	519.01	0.79	58.60	324.83					
0:44:00	519.05	0.79	58.59	351.36	1:34:00	519.10	0.79	58.48	322.34					
0:45:00	519.05	0.79	58.47	341.33	1:35:00	519.16	0.79	58.61	321.72					
0:46:00	519.05	0.79	57.15	309.04	1:36:00	519.10	0.79	58.42	324.32					
0:47:00	519.02	0.79	57.87	323.22	1:37:00	519.00	0.79	58.74	321.05					
0:48:00	519.12	0.79	59.07	336.96	1:38:00	519.05	0.79		329.66					
0:49:00	519.05	0.79	56.98	307.96	1:39:00	519.05	0.79		306.28					
0:50:00	519.04	0.79	55.94	317.14	1:40:00	519.05	0.79	58.33	328.59					







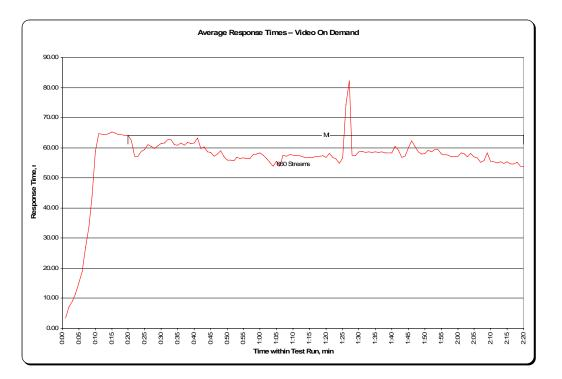
SPC-2C Video on Demand Delivery Average Data Rate per Stream Graph



SPC BENCHMARK 2C[™] V1.1 H LSI Corporation LSI MegaRAID SAS 8888ELP (24 disks)

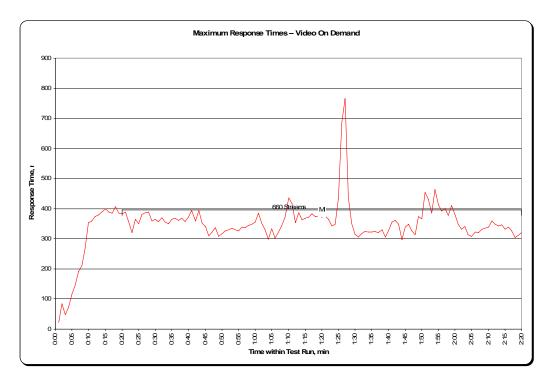
FULL DISCLOSURE REPORT

Submitted for Review: DECEMBER 10, 2008 Submission Identifier: D00008



SPC-2C Video on Demand Delivery Average Response Time Graph

SPC-2C Video on Demand Delivery Maximum Response Time Graph



SPC BENCHMARK 2C[™] V1.1 LSI Corporation FULL DISCLOSURE REPORT

Submitted for Review: DECEMBER 10, 2008 Submission Identifier: D00008

LSI Corporation LSI MegaRAID SAS 8888ELP (24 disks)

Data Persistence Test

<u>Clause 7</u>

The Data Persistence Test demonstrates the Tested Storage Configuration (TSC):

- Is capable of maintain data integrity across a power cycle.
- Ensures the transfer of data between Logical Volumes and host systems occurs without corruption or loss.

The SPC-2C Workload Generator will write a specific pattern at randomly selected locations throughout the Total ASU Capacity (Persistence Test Run 1). The SPC-2C Workload Generator will retain the information necessary to later validate the pattern written at each location.

The Tested Storage Configuration will be shutdown and restarted using a power off/power on cycle at the end of the above sequence of write operations. In addition, any caches employing battery backup must be flushed/emptied.

Restart the TSC, and if the Host System(s) were shutdown and powered off, restart the Host System(s).

The SPC-2C Workload Generator will utilize the retained data from Persistence Test Run 1 to verify (Persistence Run 2) the bit patterns written in Persistence Test Run 1 and their corresponding location.

<u>Clause 10.4.8.4</u>

The Full Disclosure Report will contain the following content for the Data Persistence Test:

- 1. A listing of the SPC-2C Workload Generator commands and parameters used to execute each of the Test Runs in the Persistence Test.
- 2. The human readable SPC-2C Test Results File for each of the Test Runs in the Data Persistence Test.
- 3. A table from the successful Persistence Test, which contains the results from the test.

SPC-2C Workload Generator Commands and Parameters

The SPC-2C Workload Generator commands and parameters for the Persistence Test Runs are documented in "Appendix E: SPC-2C Workload Generator Execution Commands and Parameters" on Page 60.

Data Persistence Test Results File

A link to the test result file generated from each Data Persistence Test Run is listed below. <u>Persistence 1 Test Run Results File</u> <u>Persistence 2 Test Run Results File</u>

Data Persistence Test Results

Data Persistence Test Results	
Data Persistence Test Number: 1	
Total Number of Logical Blocks Written	198,720
Total Number of Logical Blocks Re-referenced	56,523
Total Number of Logical Blocks Verified	142,197
Total Number of Logical Blocks that Failed Verification	0
Number of Failed I/O Requests in the process of the Test	0

PRICED STORAGE CONFIGURATION AVAILABILITY DATE

<u>Clause 10.4.9</u>

The committed delivery date for general availability (Availability Date) of all products that comprise the Priced Storage Configuration must be reported. When the Priced Storage Configuration includes products or components with different availability dates, the reported Availability Date must be the date at which all components are committed to be available. All availability dates, whether for individual components or for the Priced Storage Configuration as a whole, must be disclosed to a precision of one day.

The Availability Date shall be stated in the FDR by either a combination of specific alphanumeric month, numeric day, and numeric year or as "Currently Available" in the case where all components that comprise the PSC are currently available for customer order and shipment.

The LSI MegaRAID SAS *8888ELP*, as documented in this SPC-2C Full Disclosure Report, is currently available for customer purchase and shipment.

ANOMALIES OR IRREGULARITIES

<u>Clause 10.4.11</u>

The FDR shall include a clear and complete description of any anomalies or irregularities encountered in the course of executing the SPC-2C benchmark that may in any way call into question the accuracy, verifiability, or authenticity of information published in this FDR.

There were no anomalies or irregularities encountered during the SPC-2C Onsite Audit of the LSI MegaRAID SAS 8888ELP.

APPENDIX A: SPC-2C GLOSSARY

"Decimal" (powers of ten) Measurement Units

In the storage industry, the terms "kilo", "mega", "giga", "tera", "peta", and "exa" are commonly used prefixes for computing performance and capacity. For the purposes of the SPC workload definitions, all of the following terms are defined in "powers of ten" measurement units.

- A kilobyte (KB) is equal to 1,000 (10³) bytes.
- A megabyte (MB) is equal to 1,000,000 (10⁶) bytes.
- A gigabyte (GB) is equal to 1,000,000,000 (10⁹) bytes.
- A terabyte (TB) is equal to 1,000,000,000 (10¹²) bytes.
- A petabyte (PB) is equal to 1,000,000,000,000 (10¹⁵) bytes
- An exabyte (EB) is equal to 1,000,000,000,000,000 (10¹⁸) bytes

"Binary" (powers of two) Measurement Units

The sizes reported by many operating system components use "powers of two" measurement units rather than "power of ten" units. The following standardized definitions and terms are also valid and may be used in this document.

- A kibibyte (KiB) is equal to 1,024 (2¹⁰) bytes.
- A mebibyte (MiB) is equal to 1,048,576 (2²⁰) bytes.
- A gigibyte (GiB) is equal to 1,073,741,824 (2³⁰) bytes.
- A tebibyte (TiB) is equal to 1,099,511,627,776 (2⁴⁰) bytes.
- A pebibyte (PiB) is equal to 1,125,899,906,842,624 (2⁵⁰) bytes.
- An exbibyte (EiB) is equal to 1,152,921,504,606,846,967 (2⁶⁰) bytes.

SPC-2C Data Repository Definitions

Total ASU Capacity: The total storage capacity read and written in the course of executing the SPC-2C benchmark.

Application Storage Unit (ASU): The logical interface between the storage and SPC-2C Workload Generator. The ASU is implemented on one or more Logical Volume.

Logical Volume: The division of Addressable Storage Capacity into individually addressable logical units of storage used in the SPC-2C benchmark. Each Logical Volume is implemented as a single, contiguous address space.

Addressable Storage Capacity: The total storage (sum of Logical Volumes) that can be read and written by application programs such as the SPC-2C Workload Generator.

Configured Storage Capacity: This capacity includes the Addressable Storage Capacity and any other storage (parity disks, hot spares, etc.) necessary to implement the Addressable Storage Capacity.

Physical Storage Capacity: The formatted capacity of all storage devices physically present in the Tested Storage Configuration (TSC).

Data Protection Overhead: The storage capacity required to implement the selected level of data protection.

Required Storage: The amount of Configured Storage Capacity required to implement the Addressable Storage Configuration, excluding the storage required for the ASU.

Global Storage Overhead: The amount of Physical Storage Capacity that is required for storage subsystem use and unavailable for use by application programs.

Total Unused Storage: The sum of unused storage capacity within the Physical Storage Capacity, Configured Storage Capacity, and Addressable Storage Capacity.

SPC-2C Data Protection Levels

Protected: Data protection is provided in the event of a single point of failure of any of the configured storage devices. A brief descripton of the data protection must be included in the FDR.

Unprotected: There is no data protection provided.

SPC-2C Test Execution Definitions

Completed I/O Request: An I/O Request with a Start Time and a Completion Time *(see "I/O Completion Types" illustrated below).*

Completion Time: The time recorded by the Workload Generator when an I/O Request is completed by the Tested Storage Configuration (TSC) as signaled by System Software.

Data Rate: The data volume, in MB, transferred by all Measured I/O Requests in an SPC-2C Test Run divided by the length of the Test Run in seconds.

Failed I/O Request: Any I/O Request issued by the SPC-2C Workload Generator that meets one of the following conditions *(see "I/O Completion Types" illustrated below)*:

- The I/O Request was signaled as failed by System Software.
- The I/O Request started within the Measurement Interval, but did not complete prior to the end of the appropriate Run-Out period..
- The I/O Request started within the Run-Out period, but did not complete prior to the end of the appropriate Ramp-Down period.

I/O Request Throughput: The total number of Measured I/O Requests in an SPC-2C Test Run divided by the duration of the Measurement Interval in seconds.

Measured I/O Request: A Completed I/O Request that begins (Start Time) within a Measurement Interval and completes (Completion Time) prior to the end of the appropriate Ramp Down *(see "I/O Completion Types" illustrated below).*

Measurement Interval: A specified, contiguous period of time, after the TSC has reached Steady State, when data is collected by the Workload Generator to produce the test results for a SPC-2C Test Run *(see "SPC-2C Test Run Components" illustrated below, Test Run 1:* T_2 - T_3 and Test Run 2: T_7 - T_8).

Outstanding I/O Requests: The Outstanding I/O Requests parameter specifies the maximum number of concurrent I/O Requests, associated with a give Stream, which have been issued but not yet completed. *(Clause 3.4.4 of the SPC-2C Benchmark Specification).*

Ramp-Down: A specified, contiguous period of time in which the TSC is required to complete I/O Requests started but not completed during the preceding Run-Out period. Ramp-Down begins at the end of the preceding Run-Out period (*see "SPC-2C Test Run Components" illustrated below, Test Run 1:* T_4 - T_5 and Test Run 2: T_9 - T_{10}). The Workload Generator will not submit any I/O Requests during the Ramp-Down.

Ramp-Up: A specified, contiguous period of time required for the Benchmark Configuration (BC) to produce Steady State throughput after the Workload Generator begins submitting I/O Requests to the TSC for execution. The Ramp-Up period ends at the beginning of the Measurement Interval (see "SPC-2C Test Run Components" illustrated below, Test Run 1: T_0 - T_2 and Test Run 2: T_5 - T_7).

Response Time: The Response Time of a Measured I/O Request is its Completion Time minus its Start Time.

Run-Out: A specified, contiguous period of time in which the TSC is required to complete I/O Requests started but not completed during the preceding Measurement Interval. The Run-Out period begins at the end of the preceding Measurement Interval and is a component of the Steady State period (*see "SPC-2C Test Run Components" illustrated below, Test Run 1:* T_3 - T_4 and Test Run 2: T_9 - T_{10}). The Workload Generator will continue to submit I/O Requests at the Test Run's specified rate during the Run-Out period.

Start Time: The time recorded by the Workload Generator when an I/O Request is submitted, by the Workload Generator, to the System Software for execution on the TSC.

Steady State: The period during which the workload presented to the TSC by the SPC-2C Workload Generator is constant and the resulting TSC I/O Request Throughput is both consistent and sustainable. The Steady State period includes both the Measurement Interval and Run-Out periods (*see "SPC-2C Test Run Components" illustrated below, Test Run 1:* T_1 - T_4 and Test Run 2: T_6 - T_9).

Steady State is achieved only after caches in the TSC have filled and as a result the I/O Request Throughput of the TSC has stabilized.

Stream: A collection of Stream Segments that started within a Test Run.

Stream Segment: A sequentially organized pattern of I/O requests, which transfers a contiguous range of data.

Test: A collection of Test Phases and or Test Runs sharing a common objective.

Test Phase: A collection of one or more SPC-2C Test Runs sharing a common objective and intended to be run in a specific sequence.

Test Run: The execution of SPC-2C that produces specific SPC-2C test results. SPC-2C Test Runs have specified, measured Ramp-Up, Measurement Interval, Run-Out and Ramp-Down periods. "SPC-2C Test Run Components" *(see below)* illustrates the Ramp-Up, Steady State, Measurement Interval, Run-Out, and Ramp-Down components contained in two uninterrupted SPC-2C Test Runs *(Test Run 1: T*₀-T₅ and Test Run 2: T₅-T₁₀).

Test Run Sequence: A related sequence of Large File Processing (LFP) or Large Database Query (LDQ) Test Runs. Each Test Run Sequence will consist of five Test Runs, which vary the number of Streams as follows:

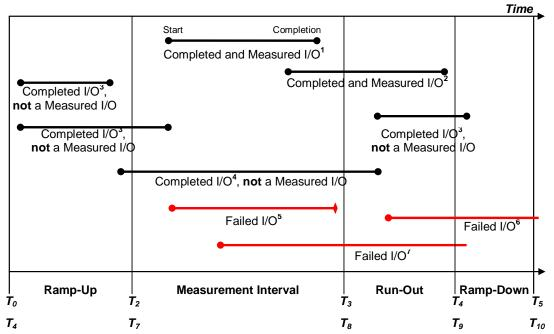
- Test Run 1: Maximum number of Streams, which is selected by the Test Sponsor
- Test Run 2: 50% of the maximum number of Streams used in Test Run 1.
- Test Run 3: 25% of the maximum number of Streams used in Test Run 1.
- Test Run 4: 12.5% of the maximum number of Streams used in Test Run 1.
- Test Run 5: 1 Stream.

Each of the five Test Runs in a Test Run Sequence will share the same attributes with the exception of the number of Streams. For example:

- Large File Processing, Read, 1024 KiB Transfer Size: Maximum Streams
- Large File Processing, Read, 1024 KiB Transfer Size: 50% of Maximum Streams
- Large File Processing, Read, 1024 KiB Transfer Size: 25% of Maximum Streams
- Large File Processing, Read, 1024 KiB Transfer Size: 12.5% of Maximum Streams
- Large File Processing, Read, 1024 KiB Transfer Size: 1 Stream

Transfer Size: The Transfer Size parameter specifies the number of bytes in KiB to transfer. *(Clause 3.4.7 of the SPC-2C Benchmark Specification)*

I/O Completion Types

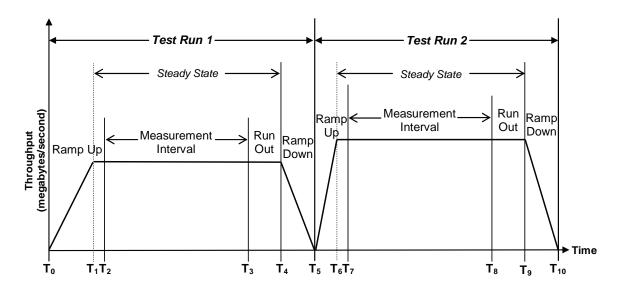


Completed and Measured I/O¹: I/O started and completed within the Measurement Interval. **Completed and Measured I/O²:** I/O started within the Measurement Interval and completed within Ramp Down. **Completed I/O³:** I/O started before or after the Measurement Interval – not measured. **Completed I/O⁴:** I/O started before and completed after the Measurement Interval – not measured. **Failed I/O⁵:** Signaled as failed by System Software.

Failed I/O⁶: I/O did not complete prior to the end of Ramp-Down.

Failed I/O⁷: I/O did not complete prior to the end of Run-Out.

SPC-2C Test Run Components



SPC BENCHMARK 2C™ V1.1FuLSI CorporationLSI MegaRAID SAS 8888ELP (24 disks)

FULL DISCLOSURE REPORT Submitted for

Submitted for Review: DECEMBER 10, 2008 Submission Identifier: D00008

APPENDIX B: CUSTOMER TUNABLE PARAMETERS AND OPTIONS

The following LSI MegaCLI commands were used to change default values for the LSI MegaRAID SAS 8888ELP using the script listed below. This script is executed after successful completion of the steps documented in *Appendix C: Tested Storage Configuration (TSC) Creation*.

Disk Enclosure Backplane Configuration

The default configuration for the AIX Xtore disk enclosure is that all twenty-four disks are attached to a single x4 SAS link. For maximum throughput, that default was changed to zone the enclosure into two banks of twelve disks each. After zoning, the first twelve slots, 0 - 11 will be connected to the Primary side of the enclosure, and the remaining twelve slots, 12 - 23 will be connected to the Secondary side of the enclosure.

To change the default configuration of the enclosure, perform the following steps. It is not necessary for the enclosure to be populated for this procedure, but it does have to be powered on. This reconfiguration may executed either prior to or after the steps documented in *Appendix C: Tested Storage Configuration (TSC) Creation*.

- Attach to the COM port on the rear of Primary expander of the 24-drive disk enclosure
- Attach other end of the serial cable to the serial port on a computer on which a terminal emulator program is running
- In the terminal emulator window, enter the following commands to configure the Primary side of the enclosure:
 - o tZoneCfg -s 0-7 1
 - o tZoneCfg -s 8-13 1
 - o tZoneCfg -s 20-23 1
 - o tZoneCfg –w
 - tZoneCfg –d
- Attach to the COM port on the rear of Secondary expander of the 24-drive disk enclosure. In the terminal emulator window, enter the following commands to configure the Secondary side of the enclosure:
 - o tZoneCfg -s 0-13 2

- o tZoneCfg –s 14-23 2
- o tZoneCfg –w
- o tZoneCfg –d
- Power cycle the enclosure for zoning to take effect.
- Once the enclosure is zoned, settings are stored in non-volatile memory, so will persist through power cycles.

APPENDIX C: TESTED STORAGE CONFIGURATION (TSC) CREATION

Create RAID-5 Volumes

The MegaCLI utility can be used to create, delete, and manage RAID volumes through a command line interface. The utility is available on the LSI website at:

http://www.lsi.com/storage_home/products_home/internal_raid/megaraid_sas/megaraid_sas_8888elp/index.html

The following commands, embedded in script files, were used to create the RAID-5 volumes.

Clear RAID volumes

First, clear any RAID volumes that may be on the controller card.

Get disk list

Second, get a list all attached disks. Record the enclosure and slot numbers.

Create the RAID-5 Volumes

Third, use the enclosure and slot numbers to modify the script below. Typically, the enclosure number is the same for all disks. "48" is used in this configuration. Typically the Slot numbers are adjacent integers.

```
REM ******** Create 8
    Span: NO# HDD in Vol: 3Phys HDD List: 0,1,2 etcSpares: NOEncryption: NORAID Level: 5Stripe Size: 64 KBLD Name: one,two,three,four,fiveLD Read Policy: Mrite PolicyLD Write Policy: Write Policy
REM
REM
REM
REM
REM
REM
REM
REM
REM
REM LD Write Policy : Write Back, Bad BBU
REM LD IO Policy : Direct IO
REM Access Policy : Read / Write
REM Disk Cache Policy : Enable
set adptr=0
set DriveList0=[48:0, 48:1, 48:2]
set DriveList1=[48:3, 48:4, 48:5]
set DriveList2=[48:6, 48:7, 48:8]
set DriveList3=[48:9, 48:10, 48:11]
set DriveList4=[48:12, 48:13, 48:14]
set DriveList5=[48:15, 48:16, 48:17]
set DriveList6=[48:18, 48:19, 48:20]
set DriveList7=[48:21, 48:22, 48:23]
set level=5
set stripe=64
set ReadCache=ADRA
set WriteCache=WB
Set BBU=CachedBadBBU
```

SPC BENCHMARK 2CTM V1.1

APPENDIX C: TESTED STORAGE CONFIGURATION (TSC) CREATION

set IOpolicy=Direct
set access=RW
set DiskCache=-EnDskCache
set BI=-Dsbl

@echo on

REM **********	Create all Volumes ***	* * * * * * * * * * * * * * *	*****
MegaCli -CfgLdAdd	-r%level%%DriveList0%	%WriteCache%	%ReadCache%
	-sz%stripe% -a%adptr%		
T T	-r%level%%DriveList1%	%WriteCache%	%ReadCache%
	-sz%stripe% -a%adptr%	ini i cecaciie i	onceace of the o
5 5	-r%level%%DriveList2%	%WriteCache%	%ReadCache%
%IOpolicy% %BBU%	-sz%stripe% -a%adptr%		
MegaCli -CfgLdAdd	-r%level%%DriveList3%	%WriteCache%	%ReadCache%
%IOpolicv% %BBU%	-sz%stripe% -a%adptr%		
T T	-r%level%%DriveList4%	%WriteCache%	%ReadCache%
5 5	-sz%stripe% -a%adptr%	ini i cecaciie i	onceace of the o
T T	1 1		
	-r%level%%DriveList5%	%WriteCache%	%ReadCache%
%IOpolicy% %BBU%	-sz%stripe% -a%adptr%		
MeqaCli -CfqLdAdd	-r%level%%DriveList6%	%WriteCache%	%ReadCache%
%IOpolicv% %BBU%	-sz%stripe% -a%adptr%		
	-r%level%%DriveList7%	%WriteCache%	%ReadCache%
5 5	-sz%stripe% -a%adptr%		uncaacaciic i
STODOTICAS SBRAS	-szastripes -asauptra		

Configure SPC-2C Application Storage Unit (ASU)

The **size=35003** option, used in each SPC-2C parameter file, specified the capacity of each of the RAID-5 volumes. That capacity in each volume was concatenated by the SPC-2C Workload Generator to create the SPC-2C ASU.

Disable Volume Initialization

The controller will begin initialization upon the first I/O to each volume. Since the initial data stored on the new volumes is of no consequence for the benchmark measurements, volume initialization can be bypassed. The following MegaCLI commands will abort and disable initialization of all RAID volumes:

MegaCLI -LDBI -abort -Lall -aALL MegaCLI -LDBI -dsbl -Lall -aALL

The commands may be executed from the command line of a DOS window and only need to be executed once during the initial configuration process.

APPENDIX D: SPC-2C WORKLOAD GENERATOR STORAGE COMMANDS AND PARAMETERS

Large File Processing Test (LFP)

```
* Large File Processing Test (LFP)
```

* host=localhost,spc2=\spc_component\spc-

2C,jvms=5,maxstreams=10,java=C:\Java\bin\java

host=localhost,spc2=E:\SPC\SPC_C_Distribution\spc-2C,jvms=5,maxstreams=16

sd=default,host=localhost

```
sd=sd1,lun=\\.\physicaldrive1,size=35003m
sd=sd2,lun=\\.\physicaldrive2,size=35003m
sd=sd3,lun=\\.\physicaldrive3,size=35003m
sd=sd4,lun=\\.\physicaldrive4,size=35003m
sd=sd5,lun=\\.\physicaldrive5,size=35003m
sd=sd6,lun=\\.\physicaldrive6,size=35003m
sd=sd7,lun=\\.\physicaldrive7,size=35003m
sd=sd8,lun=\\.\physicaldrive8,size=35003m
```

maxlatestart=1
reportinginterval=5
segmentlength=512m

rd=default,rampup=180,periods=90,measurement=180,runout=45,rampdown=15,buffers=1

```
* LFP, "write" Test Phase
```

```
* Test Run Sequence 1
rd=default,rdpct=0,xfersize=1024k
rd=TR1-s5_SPC-2-FP,streams=10
rd=TR2-s4_SPC-2-FP,streams=5
rd=TR3-s3_SPC-2-FP,streams=3
rd=TR4-s2_SPC-2-FP,streams=2
rd=TR5-s1_SPC-2-FP,streams=1
```

```
* Test Run Sequence 2
rd=default,xfersize=256k
rd=TR6-s5_SPC-2-FP,streams=10
rd=TR7-s4_SPC-2-FP,streams=5
rd=TR8-s3_SPC-2-FP,streams=3
rd=TR9-s2_SPC-2-FP,streams=2
rd=TR10-s1_SPC-2-FP,streams=1
```

* LFP, "read-write" Test Phase

```
* Test Run Sequence 3
rd=default,rdpct=50,xfersize=1024k
rd=TR11-s5_SPC-2-FP,streams=10
rd=TR12-s4_SPC-2-FP,streams=5
rd=TR13-s3_SPC-2-FP,streams=3
rd=TR14-s2_SPC-2-FP,streams=2
rd=TR15-s1_SPC-2-FP,streams=1
```

```
* Test Run Sequence 4
rd=default,xfersize=256k
rd=TR16-s5_SPC-2-FP,streams=10
rd=TR17-s4_SPC-2-FP,streams=5
rd=TR18-s3_SPC-2-FP,streams=3
```

rd=TR19-s2_SPC-2-FP,streams=2
rd=TR20-s1_SPC-2-FP,streams=1

* LFP, "read" Test Phase

```
* Test Run Sequence 5
rd=default,rdpct=100,xfersize=1024k
rd=TR21-s5_SPC-2-FP,streams=10
rd=TR22-s4_SPC-2-FP,streams=5
rd=TR23-s3_SPC-2-FP,streams=3
rd=TR24-s2_SPC-2-FP,streams=2
rd=TR25-s1_SPC-2-FP,streams=1
```

* Test Run Sequence 6 rd=default,xfersize=256k rd=TR26-s5_SPC-2-FP,streams=10 rd=TR27-s4_SPC-2-FP,streams=5 rd=TR28-s3_SPC-2-FP,streams=3 rd=TR29-s2_SPC-2-FP,streams=2 rd=TR30-s1_SPC-2-FP,streams=1

Large Database Query Test (LDQ)

* Large Database Query Test (LDQ) host=localhost,spc2=E:\SPC\SPC_C_Distribution\spc-2C,jvms=5,maxstreams=16

sd=default,host=localhost

```
sd=sd1,lun=\\.\physicaldrive1,size=35003m
sd=sd2,lun=\\.\physicaldrive2,size=35003m
sd=sd3,lun=\\.\physicaldrive3,size=35003m
sd=sd4,lun=\\.\physicaldrive4,size=35003m
sd=sd5,lun=\\.\physicaldrive5,size=35003m
sd=sd6,lun=\\.\physicaldrive6,size=35003m
sd=sd7,lun=\\.\physicaldrive7,size=35003m
sd=sd8,lun=\\.\physicaldrive8,size=35003m
```

maxlatestart=0
reportinginterval=5
segmentlength=512m

rd=default,rdpct=99,rampup=180,periods=90,measurement=180,runout=45,rampdown=15

* LDQ, 1024 KiB Test Phase

```
* Test Run Sequence 1
rd=default,xfersize=1024k,buffers=4
rd=TR1-s5_SPC-2-DQ,streams=10
rd=TR2-s4_SPC-2-DQ,streams=5
rd=TR3-s3_SPC-2-DQ,streams=3
rd=TR4-s2_SPC-2-DQ,streams=2
rd=TR5-s1_SPC-2-DQ,streams=1
```

```
* Test Run Sequence 2
rd=default,buffers=1
rd=TR6-s5_SPC-2-DQ,streams=10
rd=TR7-s6_SPC-2-DQ,streams=5
rd=TR8-s3_SPC-2-DQ,streams=3
rd=TR9-s2_SPC-2-DQ,streams=2
rd=TR10-s1_SPC-2-DQ,streams=1
```

* LDQ, 64 KiB Test Phase

SPC BENCHMARK 2CTM V1.1

```
* Test Run Sequence 3
rd=default,xfersize=64k,buffers=4
rd=TR11-s5_SPC-2-DQ,streams=10
rd=TR12-s6_SPC-2-DQ,streams=5
rd=TR13-s3_SPC-2-DQ,streams=3
rd=TR14-s2_SPC-2-DQ,streams=2
rd=TR15-s1_SPC-2-DQ,streams=1
* Test Run Sequence 4
rd=default,buffers=1
rd=TR16-s5_SPC-2-DQ,streams=10
rd=TR17-s4_SPC-2-DQ,streams=5
```

rd=TR18-s3_SPC-2-DQ,streams=3 rd=TR19-s2_SPC-2-DQ,streams=2 rd=TR20-s1_SPC-2-DQ,streams=1

Video on Demand Delivery Test (VOD)

* Video on Demand Test (VOD)

```
* host=localhost,spc2=\spc_component\spc-
2C,jvms=5,maxstreams=1000,java=C:\Java\bin\java
host=localhost,spc2=E:\SPC\SPC_C_Distribution\spc-2C,jvms=5,maxstreams=700
```

sd=default,host=localhost

```
sd=sd1,lun=\\.\physicaldrive1,size=35003m
sd=sd2,lun=\\.\physicaldrive2,size=35003m
sd=sd3,lun=\\.\physicaldrive3,size=35003m
sd=sd4,lun=\\.\physicaldrive4,size=35003m
sd=sd5,lun=\\.\physicaldrive5,size=35003m
sd=sd6,lun=\\.\physicaldrive6,size=35003m
sd=sd7,lun=\\.\physicaldrive7,size=35003m
sd=sd8,lun=\\.\physicaldrive8,size=35003m
```

```
maxlatestart=0
videosegmentduration=1200
maxlatevod=0
reportinginterval=5
```

* rd=default,rampup=300,periods=180,measurement=280,runout=45,rampdown=15,buffers=8 rd=default,rampup=1200,periods=600,measurement=7200,runout=45,rampdown=15,buffers=8

rd=TR1-s255_SPC-2-VOD,streams=660

Persistence Test Run 1 (write phase)

```
* Persistence Test Run 1
```

```
* host=localhost,spc2=\spc_component\spc-
2C,jvms=5,maxstreams=1000,java=C:\Java\bin\java
host=localhost,spc2=E:\SPC\SPC_C_Distribution\spc-2C,jvms=5,maxstreams=600
```

sd=default,host=localhost

```
sd=sd1,lun=\\.\physicaldrive1,size=35003m
sd=sd2,lun=\\.\physicaldrive2,size=35003m
sd=sd3,lun=\\.\physicaldrive3,size=35003m
sd=sd4,lun=\\.\physicaldrive4,size=35003m
sd=sd5,lun=\\.\physicaldrive5,size=35003m
sd=sd6,lun=\\.\physicaldrive6,size=35003m
```

SPC BENCHMARK 2CTM V1.1 FULL DISCLOSURE REPORT

Submitted for Review: DECEMBER 10, 2008 Submission Identifier: D00008

```
sd=sd7,lun=\\.\physicaldrive7,size=35003m
sd=sd8,lun=\\.\physicaldrive8,size=35003m
```

```
maxlatestart=1
reportinginterval=5
segmentlength=512m
```

rd=default,rampup=180,periods=90,measurement=300,runout=0,rampdown=0,buffers=1

```
rd=default,rdpct=0,xfersize=1024k
rd=TR1-5s_SPC-2-persist-w,streams=10
```

Persistence Test Run 2 (read phase)

```
* Persistence Test Run 2
```

```
* host=localhost,spc2=\spc_component\spc-
2C,jvms=5,maxstreams=1000,java=C:\Java\bin\java
host=localhost,spc2=E:\SPC\SPC_C_Distribution\spc-2C,jvms=5,maxstreams=600
```

```
sd=default,host=localhost
```

```
sd=sd1,lun=\\.\physicaldrive1,size=35003m
sd=sd2,lun=\\.\physicaldrive2,size=35003m
sd=sd3,lun=\\.\physicaldrive3,size=35003m
sd=sd4,lun=\\.\physicaldrive4,size=35003m
sd=sd5,lun=\\.\physicaldrive5,size=35003m
sd=sd6,lun=\\.\physicaldrive6,size=35003m
sd=sd8,lun=\\.\physicaldrive7,size=35003m
```

```
maxlatestart=1
reportinginterval=5
segmentlength=512m
```

```
maxpersistenceerrors=10
```

```
rd=default,buffers=1,rdpct=100,xfersize=1024k
rd=TR1-5s_SPC-2-persist-r
```

APPENDIX E: SPC-2C WORKLOAD GENERATOR EXECUTION COMMANDS AND PARAMETERS

Video on Demand Delivery, Large File Processing Test, Large Database Query Tests, and Persistence Test Run 1

```
REM Run 5 tests:
REM VOD
                   spc2_24.vod
REM LFP
                   spc2_24.lfp
REM LDQ
                  spc2_24.ldq
REM Persistence 1 spc2-per1_24.txt
REM <<< reboot >>>
REM Persistence 2 spc2-per2_24.txt
REM
REM spc2-full_24.bat runs VOD, LFP, LDQ, PER1
REM <<< reboot >>>
    spc2-per2_24.bat runs PER2
REM
@echo on
REM sleep 600
set dir=%~dp0
set cp=%~dp0
set java=java
java -Xmx1024m -Xms1024m -Xss124k -cp %cp% vdbench -f spc2_24.vod -o
 LSI_8888ELP_24_vod
java -Xmx1024m -Xms1024m -Xss124k -cp %cp% vdbench -f spc2_24.lfp -o
 LSI_8888ELP_24_lfp
java -Xmx1024m -Xms1024m -Xss124k -cp %cp% vdbench -f spc2_24.ldq -o
 LSI_8888ELP_24_ldq
java -Xmx1024m -Xms1024m -Xss124k -cp %cp% vdbench -f spc2-per1_24.txt -o
 LSI_8888ELP_24_PER1
rem java -Xmx1024m -Xms1024m -Xss124k -cp %cp% vdbench -f spc2-per2_24.txt -o
 LSI 8888ELP 24 PER2
```

Persistence Test Run 2

```
REM Run 5 tests:
   VOD
                spc2_15.vod
REM
REM
   LFP
                spc2_15.lfp
   LDQ
REM
                spc2_15.ldq
REM Persistence 1
               spc2-per1_15.txt
    <<< reboot >>>
REM
REM Persistence 2 spc2-per2_15.txt
REM
REM spc2-full_15.bat runs VOD, LFP, LDQ, PER1
REM
   <<< reboot >>>
REM spc2-per2_15.bat runs PER2
@echo on
REM sleep 600
set dir=%~dp0
set cp=%~dp0
```

SPC BENCHMARK 2CTM V1.1 LSI Corporation

set java=java

java -Xmx1024m -Xms1024m -Xss124k -cp %cp% vdbench -f spc2-per2_24.txt -o LSI_8888ELP_24_PER2

APPENDIX F: THIRD-PARTY QUOTES

LSI MegaRAID SAS 8888ELP

1	[login]	🛜 0 Items (\$ 0
newegg.com"		
MY NEWEGG VIDEO HELP & INFO		
COMPUTER HARDWARE ELECTRONICS PCS & LAPTOPS APPLE CELL PHONES DIDITAL	CAMERAS NETWORKING GA	MING SOFTWARE HOME APPLIANCES SPECIALS
ne > Categories > Hard Drives > Controllers / RAID Cards > LSI > Item#:N82	E16816118089	
LSI		
LSLISIO0142 v8 Jane PCI Everess 1.0a compliant PCI Power Man	agement Specificatio	n 1.1 compliant SATA / SAS MegaRAID S
8888ELP Kit RAID levels 0, 1, 5, and 6 RAID spans 10, 50 and 60 - SAS 8-E 8-I PT RAID 0/1/5/6/10/50 PCI-E	Retail	
n/ 100001_52	CUSTOMER REVENS	GRIEATIONS
\$789.99		
3 Business Day Shipping \$8.25	Pioder	LSI
(Not available in HI, AK and PR)	Model	15100142
In Stock	Specifications	ESIGOTAE
ADD TO CART SE	Type	SATA / SAS
ADD TO WISH LEST	External Ports	Two SAS SFF8088 x4 external connectors
Image Viewer	Internal	
🥑 🍠 📖 🚃 PRINT THIS PAGE 🍣	Connectors	Two SAS SFF8087 x4 internal connectors
PRICE ALEAT	Interface	#8 Jane PCI Express 1.0a compliant PCI Po Management Specification 1.1 compliant
	Transfer Rate	Up to 3Gb/s per port
🚖 Protect Your Investment	RAID	RAID levels 0, 1, 5, and 6 RAID spans 10, 50 and 60
Avoid the headaches of out-of warranty repairs; get the ultimate protection for your purchase!	Dimensions	7.7" × 2.5"
(expand for options)	Features	
Special Offers		Auto-resume on array rebuild Auto resume array reconstruction Online Capacity Expansion (OCE) RAID Level Migration (RLM))
No Payments for up to 12 Months, minimum purchase required, subject to credit approval. NPA important disclosures	Features	Create 64 logical volumes Up to 64TB LUN support Comprehensive management tools LED fault indicator header
No Payments for 90 Days On purchases over \$250 with Bill Me Later®1	marchine advant	Audible alarm circuit
BML important disclosures	Packaging	100010
Similar Items	Package Contents	LSI00142 Quick Installation Guide Resource Disk
Not the product you're looking for? We can make some suggestions to help you decide on a product that fits your needs, view similar products		SAS Cable Low-profile Bracket

Seagate Savvio[™] 15K, 36 GB SAS Disk Drives



Controller Cards | CPU | Electronics | Mass Storage | Memory | Misc, | Networking | Printers & Acces, |

Copyright @ 2008. All rights reserved.

Powered by osCommerce and BWS Privacy Notice | Terms Of Service | Shipping & Returns

1054

AIC XJ SA26-224R Disk Enclosure

<section-header><section-header><section-header><section-header><section-header><section-header><section-header><section-header><section-header><text><text></text></text></section-header></section-header></section-header></section-header></section-header></section-header></section-header></section-header></section-header>	D)R IRE	E CT						6 8 9 95
Attr: Bob Prozeit MS LSI AP 4420 Arrowswest Dr. Colorado Springs, CO 80907 Ship-Via Member Reference Project Cost Center UPS Ground III 2008-11-17 Jerry Morin - 708-799-0682 - TeamJerry@moredirect.com Net30 4227527 Quote Items Qty Mfg Part # Description Manufacturer Unit Price Extended 1 XJ-SA28-224R-B SAS JB0D 2U 24-BAY 2.5DRIVE D UAL EXP BLK (XJ-SA28-224R-B) AIC \$2,087.14 \$2,087.14 Y Prices do not include tax or shipping * Prices do not include tax or shipping Signature Date Print Name MoreDirect, Inc. 4800 T- Rex Ave., Suite 300 Booa Raton, Florida 33431			Sale	s Quote# 42275	27	es			
UPS Ground Image: Constraint of the state of the s		Bi	Attn: Accounts P MS LSI A/P 4420 Arrowswes	ayable t.	Attn: 4765	Bob Frizzell i8 Kato Roaid			
PO Number Date Sales Person Terms Num frizzell1117a 2008-11-17 Jerry Morin - 708-799-0582 - TeamJerry@moredirect.com Net30 4227527 Quote Items Quote Items Manufacturer Unit Price Extended 1 XJ-SA26-224R-B SAS JBOD 2U 24-BAY 2.5DRIVE D UAL EXP BLK (XJ-SA28-224R-B) AIC \$2,087.14 \$2,087.14 * Pricing and availability are subject to change * Prices do not include tax or shipping * Prices do not include tax or shipping Signature Date Print Name	Ship-V	ia		Member Reference		Pr	oject	Cos	t Center
frizzell1117.a 2008-11-17 Jerry Morin - 708-799-0582 - TeamJerry@moredirect.com Net30 4227527 Quote Items Qty Mfg Part # Description Manufacturer Unit Price Extended 1 XJ-SA26-224R-B SAS JBOD 2U 24-BAY 2.5DRIVE D UAL EXP BLK (XJ-SA28-224R-B) AIC \$2.087.14 \$2.087.14 Total (Product Only): \$2,087.14 * Pricing and availability are subject to change * Prices do not include tax or shipping Signature Date Print Name MoreDirect, Inc. 4800 T-Rex Ave., Suite 300 Boca Raton, Florida 33431	And Address of the Ad							_	12
Quote Items Qty Mfg Part # Description Manufacturer Unit Price Extended 1 XJ-SA26-224R-B SAS JBOD 2U 24-BAY 2.5DRIVE D UAL EXP BLK(XJ-SA26-224R-B) AIC \$2,087.14 \$2,087.14 Total (Product Only): \$2,087.14 * Pricing and availability are subject to change * Prices do not include tax or shipping Signature Date Print Name MoreDirect, Inc. 4800 T-Rex Ava., Suite 300 Boce Raton, Florida 33431			Jeroc Morin - 7(redire				
Qty Mfg Part # Description Manufacturer Unit Price Extended 1 XJ-SA26-224R-B SAS JBOD 2U 24-BAY 2.5DRIVE D UAL EXP BLK (XJ-SA26-224R-B) AIC \$2,087.14 \$2,087.14 Total (Product Only): \$2,087.14 * Pricing and availability are subject to change * Prices do not include tax or shipping Signature Date Print Name MoreDirect, Inc. 4800 T-Rex Ave., Suite 300 Boca Raton, Florida 3331	nezemiira	2000-11-17	beny monthe re		ediret		eroo		221021
1 XJ-SA26-224R-B SAS JBOD 2U 24-BAY 2.5DRIVE D UAL EXP BLK (XJ-SA28-224R-B) AIC \$2,087.14 \$2,087.14 Total (Product Only): \$2,087.14 * Pricing and availability are subject to change * Prices do not include tax or shipping Signature Date Print Name MoreDirect, Inc. 4800 7: Rex Ave., Suite 300 Booc Raton, Florida 33431	Oby Mfg Part #		Descr	Law Witchin		Manufacturer	linit P	rice	Extended
* Pricing and availability are subject to change * Prices do not include tax or shipping Signature Date Print Name More Direct, Inc. 4800 T- Rex Ave., Suite 300 Boca Raton, Florida 33431				·*	R- B)		-		\$2,087.14
Print Name More Direct, Inc. 4800 T- Rex: Ave., Suite 300 Boora Raton, Florida 33431									
MoreDirect, Inc. 4800 T- Rex Ave., Suite 300 Boca Raton, Florida 33431			Signature	Date					
4800 T- Rex Ave., Suite 300 Boca Raton, Florida 33431			Print Name						
			4 E	800 T-Rex Ave., Suite 300 Boca Raton, Florida 33431					

External SAS Cables

Search Our Inventory:			Pattword
			Ecrasta
	Mini-SAS Cables		
Home	Mini-SAS ((Pass) :: Mini-SAS Cables		
New Products	and the second se		
Custom Requests	SA-8888-1m		
EX4-10gb Ethernet Cables	Part 4: SA-8888-1m		
Emulation	Description: (SFF-8088), 1 meter		
Fiber Optic Cables	Plinimum Quantity:		
Fibre Channel	List Price: \$48.00		A
Infiniband Cables	Wiring Diagrams: WD		ale y
Mini-SAS (iPass)	For Corporate or Volume Pricing, call		1 10
Optical Transceivers	303-810-5110		All a
PCIe (PCI Express) Cables	Add To Cart		7
SAS Products			
SATA Products	Mini SAS (ISAS) is the newest generation of Serial Attached SCSI (SAS) cables. The smaller connector	and a second	1
SCSI Cables	design and positive locking save space and insure		1
Special Adapters	reliable connections. This line of cables is ready for the jump to 6Gb/s planned for 2007.	and the state	
USE .		A A A A A A A A A A A A A A A A A A A	
	SERIAL CABLES is pleased to announce our new Mini SAS series of Cables to meet the requirements		
	of the new Mini SAS specifications form the SCSI T-10		
	committee. The two primary connectors in Mini SAS are the 26-CKT External connector and the 36-CKT.		
	Internal connector that can also carry Sideband		
	signals if they are used.		
	In the Marketplace for SAS and SATA products, there has been considerable confusion in the use		
	of the terms "straight-through" and "crossover"		
	cables. To alleviate this confusion Serial Cables uses part numbers and descriptions that more		m.
	clearly indicate the use of each cable.	19	
	Our Part numbering is simple to understand. The		and the second s
	last two numbers of the specified connector type		
	(Example: SFF-8088, this cable connector would be		and the second sec

SPC BENCHMARK 2CTM V1.1

FULL DISCLOSURE REPORT

Submitted for Review: DECEMBER 10, 2008 Submission Identifier: D00008