



SPC BENCHMARK 1TM EXECUTIVE SUMMARY

HUAWEI TECHNOLOGIES CO., LTD. HUAWEI OCEANSTORTM 5600 V3

SPC-1 V1.14

Submitted for Review: April 26, 2016 Submission Identifier: A00175

EXECUTIVE SUMMARY

Test Sponsor and Contact Information

| | Test Sponsor and Contact Information |
|-----------------------------------|-----------------------------------------------------------------------------------------------------------------------------------------------------------------------------------------------------------------------------------------------------|
| Test Sponsor Primary Contact | Huawei Technologies Co., Ltd. – <u>http://www.huawei.com/en/</u> Xu Zhong – <u>xuzhong@huawei.com</u> Huawei Chengdu Base No. 1899, Xiyuan Avenue Chengdu, 611731 P.R. China Phone: 86 28 65281927 FAX: 86 28 62282516 |
| Test Sponsor Alternate Contact | Huawei Technologies Co., Ltd. – <u>http://www.huawei.com/en/</u> Li Huan – <u>tomas.l@huawei.com</u> Huawei Chengdu Base No. 1899, Xiyuan Avenue Chengdu, 611731 P.R. China Phone: 86 28 65281927 FAX: 86 28 62282516 |
| Auditor | Storage Performance Council – <u>http://www.storageperformance.org</u> Walter E. Baker – <u>AuditService@StoragePerformance.org</u> 643 Bair Island Road, Suite 103 Redwood City, CA 94063 Phone: (650) 556-9384 FAX: (650) 556-9385 |

Revision Information and Key Dates

| Revision Information and Key Dates | | |
|------------------------------------------------------------------------------|---------------------|--|
| SPC-1 Specification revision number | V1.14 | |
| SPC-1 Workload Generator revision number | V2.3.0 | |
| Date Results were first used publicly | April 26, 2016 | |
| Date the FDR was submitted to the SPC | April 26, 2016 | |
| Date the Priced Storage Configuration is available for shipment to customers | currently available | |
| Date the TSC completed audit certification | April 25, 2016 | |

Tested Storage Product (TSP) Description

The Huawei OceanStor[™] 5600 V3 offers a cloud architecture-oriented operating system, high-performance hardware platform, and a complete suite of smart management software. The product is scalable to eight controllers, 512 GB cache, a maximum of 1,000 storage devices, with a variety of interfaces, including 16 Gbit/s FC, 56 Gbit/s InfiniBand, PCIe 3.0, 12 Gbit/s SAS, and smart I/O cards.

The Huawei OceanStor[™] 5600 V3 is a perfect storage system for large OLTP/OLAP databases, file sharing, and cloud computing in the government, finance, telecom, energy, and media industries.

OceanStor OS, the Huawei OceanStor storage operating system, enables Huawei storage products evolve to the future cloud architecture and deliver the core business platform. It supports all OceanStor Storage arrays, specifically, for managing the underlying infrastructure, the physical space and logical space. OceanStor OS delivers intelligent and convergent services and multiple SLAs to the application scenarios, including SAN and NAS convergence, all-level storage convergence, performance and capacity convergence, primary and backup storage convergence, and heterogeneous storage convergence. OceanStor OS helps customers evolve their traditional storage to cloud services in the future.

Summary of Results

| SPC-1 Reported Data | | | |
|--------------------------------------------------------------|-------------------------|--|--|
| Tested Storage Product (TSP) Name: Huawei OceanStor™ 5600 V3 | | | |
| Metric Reported Result | | | |
| SPC-1 IOPS™ | 401,005.47 | | |
| SPC-1 Price-Performance™ | \$0.35/SPC-1 IOPS™ | | |
| Total ASU Capacity | 8,504.035 GB | | |
| Data Protection Level | Protected 2 (Mirroring) | | |
| Total Price | \$141,391.33 | | |
| Currency Used | U.S. Dollars | | |
| Target Country for availability, sales and support | USA | | |

SPC-1 IOPS[™] represents the maximum I/O Request Throughput at the 100% load point.

SPC-1 Price-Performance[™] is the ratio of Total Price to SPC-1 IOPS[™].

Total ASU (Application Storage Unit) **Capacity** represents the total storage capacity available to be read and written in the course of executing the SPC-1 benchmark.

A **Data Protection Level** of **Protected 2** using *Mirroring* configures two or more identical copies of user data..

Protected 2: The single point of failure of any **storage device** in the configuration will not result in permanent loss of access to or integrity of the SPC-1 Data Repository.

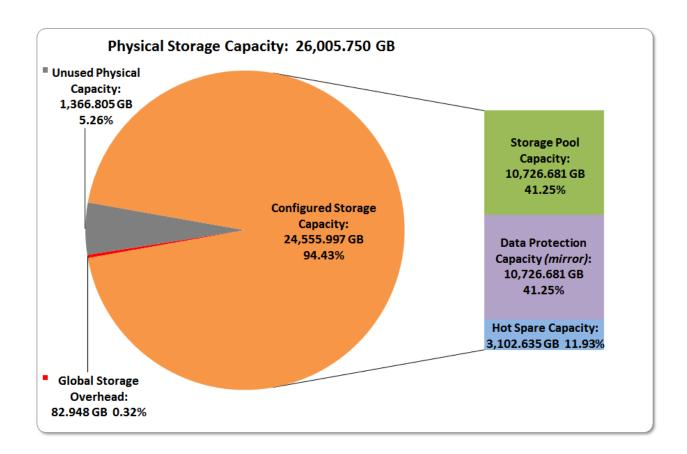
Total Price includes the cost of the Priced Storage Configuration plus three years of hardware maintenance and software support as detailed on page $\underline{9}$.

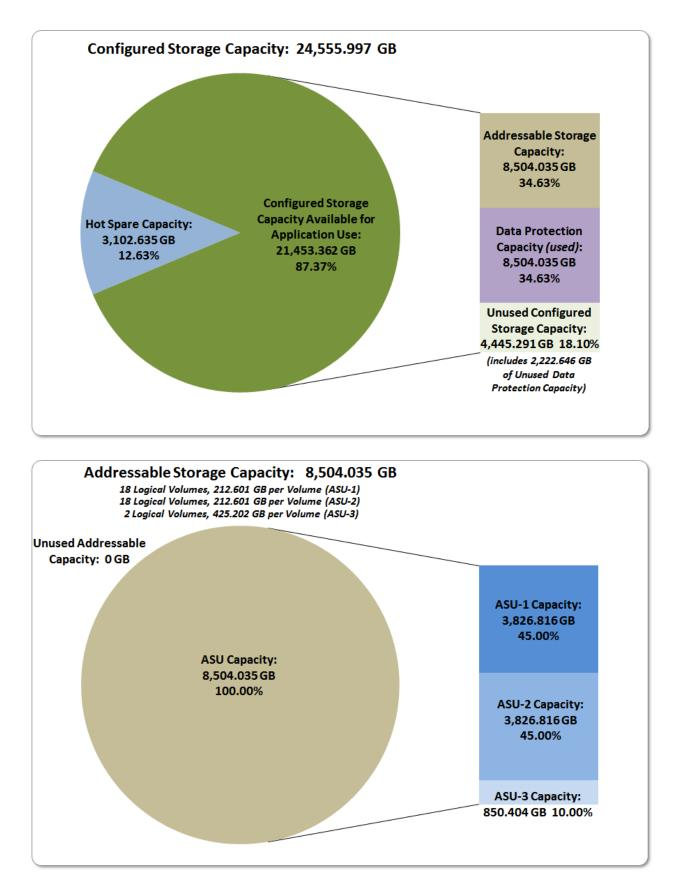
Currency Used is formal name for the currency used in calculating the Total Price and SPC-1 Price-PerformanceTM. That currency may be the local currency of the Target Country or the currency of a difference country (non-local currency).

The **Target Country** is the country in which the Priced Storage Configuration is available for sale and in which the required hardware maintenance and software support is provided either directly from the Test Sponsor or indirectly via a third-party supplier.

Storage Capacities, Relationships, and Utilization

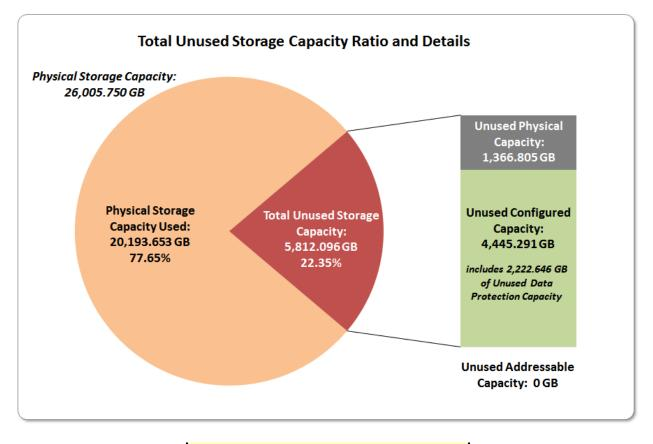
The following four charts and table document the various storage capacities, used in this benchmark, and their relationships, as well as the storage utilization values required to be reported.





SPC BENCHMARK 1[™] V1.14 Huawei Technologies Co., Ltd. Huawei OceanStor[™] 5600 V3

EXECUTIVE SUMMARY



| SPC-1 Storage Capacity Utilization | | | | |
|------------------------------------|--------|--|--|--|
| Application Utilization | 32.70% | | | |
| Protected Application Utilization | 65.40% | | | |
| Unused Storage Ratio | 22.35% | | | |

Application Utilization: Total ASU Capacity (8,504.035 GB) divided by Physical Storage Capacity (26,005.750 GB).

Protected Application Utilization: (Total ASU Capacity (8,504.035 GB) plus total Data Protection Capacity (10,726.681 GB) minus unused Data Protection Capacity (2,222.646 GB)) divided by Physical Storage Capacity (26,005.750 GB).

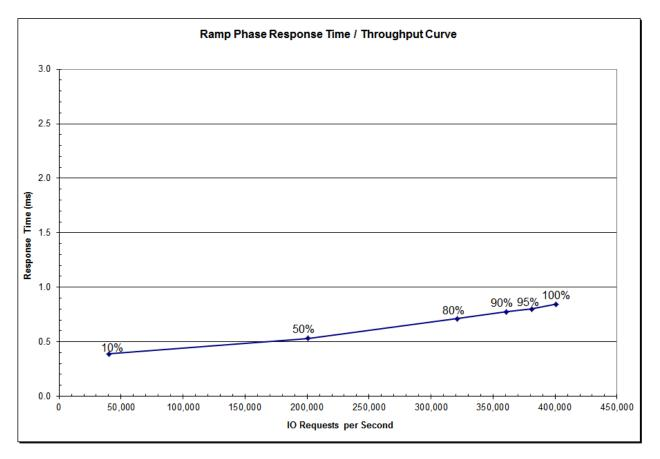
Unused Storage Ratio: Total Unused Capacity (5,812,096 GB) divided by Physical Storage Capacity (26,005.750 GB) and may not exceed 45%.

Detailed information for the various storage capacities and utilizations is available on pages 26-27 of the associated Full Disclosure Report.

Response Time – Throughput Curve

The Response Time-Throughput Curve illustrates the Average Response Time (milliseconds) and I/O Request Throughput at 100%, 95%, 90%, 80%, 50%, and 10% of the workload level used to generate the SPC-1 IOPSTM metric.

The Average Response Time measured at the any of the above load points cannot exceed 30 milliseconds or the benchmark measurement is invalid.



Response Time – Throughput Data

| | 10% Load | 50% Load | 80% Load | 90% Load | 95% Load | 100% Load |
|-----------------------------|-----------|------------|------------|------------|------------|------------|
| I/O Request Throughput | 40,104.42 | 200,523.84 | 320,814.71 | 360,918.61 | 380,979.14 | 401,005.47 |
| Average Response Time (ms): | | | | | | |
| All ASUs | 0.39 | 0.53 | 0.71 | 0.78 | 0.80 | 0.84 |
| ASU-1 | 0.38 | 0.57 | 0.77 | 0.84 | 0.87 | 0.91 |
| ASU-2 | 0.40 | 0.59 | 0.80 | 0.87 | 0.90 | 0.95 |
| ASU-3 | 0.40 | 0.42 | 0.54 | 0.59 | 0.60 | 0.65 |
| Reads | 0.39 | 0.72 | 0.99 | 1.08 | 1.14 | 1.17 |
| Writes | 0.38 | 0.41 | 0.53 | 0.58 | 0.58 | 0.63 |

SPC BENCHMARK 1[™] V1.14 Huawei Technologies Co., Ltd. Huawei OceanStor[™] 5600 V3 EXECUTIVE SUMMARY

Priced Storage Configuration Pricing

| No. | Model | Description | Qty. | Unit Price (USD) | Total Price (USD) |
|---------|-------------------------|----------------------------------------------------------------------------------------------------------------------------------------------------------------------------------------------------------------------|------|---------------------|----------------------|
| 1 | Phase | | | (002) | (002) |
| 1 | Location | | | | |
| 1.1 | OceanStor 5600 V3 Stora | ige System | | | |
| 1.1.1 | Engine | | | | |
| | 5600V3-128G-AC | 5600 V3(3U,Dual Ctrl,AC,128GB,SPE62C0300) | 2 | 16,804.32 | 33,608.64 |
| l.1.2 | Expand Interface Mo | | | | |
| | SMARTIO8FC | 4 port SmartIO I/O module(SFP+,8Gb FC) | 8 | 665.04 | 5,320.32 |
| | SMARTIO10ETH | 4 port SmartIO I/O module(SFP+,10Gb Eth/FCoE(VN2VF)/Scale- out) | 4 | 1,310.16 | 5,240.64 |
| | LPU4S12V3 | 4 port 4*12Gb SAS I/O module(MiniSAS HD) | 8 | 992.64 | 7,941.12 |
| .1.3 | Disk Components | | | | |
| | SSDM-400G2S-A1 | SSD Midrange 400GB 2.5" SAS 6G Disk Unit | 64 | 710.40 | 45,465.60 |
| 1.1.4 | Disk Enclosure | | | | |
| | DAE22525U2-1-AC | Disk Enclosure(2U,AC,2.5",Expanding Module,25 Disk Slots,without Disk Unit, DAE22525U2) | 4 | 2,116.80 | 8,467.20 |
| .1.5 | Installation Material | | | | |
| | SN2F01FCPC | Patch Cord,DLC/PC,DLC/PC,Multi-mode,3m,A1a.2,2mm,OM3 bending insensitive | 40 | 11.00 | 440.00 |
| .1.6 | HBA | | | | |
| | N8GHBA000 | QLOGIC QLE2562 HBA Card,PCIE,8Gbps DualPort ,Fiber Channel Multimode LC Optic Interface,English Manual, No Drive CD | 16 | 1,000.00 | 16,000.00 |
| .1.7 | Storage Software | | | | |
| | LIC-5600V3-BS | Basic Software License for Block(Include Device Management,SmartThin,SmartMulti- tenant,SmartMigration,SmartErase,SmartMotion,Cloud Service) | 1 | 1,970.16 | 1,970.16 |
| | LIC-5500V3-PATH | OceanStor HW UltraPath Software License | 1 | 945.60 | 945.60 |
| Total o | of Product | | | | 125,399.2 |
| | | | | | |
| .1.8 | Maintenance Support Ser | vice | | | |
| | 02359805-88134ULJ-3 | 5600 V3(3U,Dual Ctrl,AC,128GB,SPE62C0300)-Warranty Upgrade To Hi-Care Onsite Premier 24x7x4H Engineer Onsite Service-3Year(s) | 2 | 3,790.01 | 7,580.02 |
| | 02359806-88134ULJ-3 | Disk Enclosure(2U,AC,2.5",Expanding Module,25 Disk Slots,without Disk Unit,DAE22525U2)-Warranty Upgrade To Hi- Care Onsite Premier 24x7x4H Engineer Onsite Service-3Year(s) | 3 | 2,440.01 | 7,320.03 |
| | 88032QRN-88134UHK-3 | OceanStor HW UltraPath Software License-Hi-Care Application Software Upgrade Support Service-3Year(s) | 1 | 354.00 | 354.00 |
| | 88032QRA-88134UHK-3 | Basic Software License for Block(Include Device Management,SmartThin,SmartMulti- tenant,SmartMigration,SmartErase,SmartMotion,Cloud Service)- Hi-Care Application Software Upgrade Support Service-3Year(s) | 1 | 738.00 | 738.00 |
| | | | | | |
| otal o | of Service (3 years) | | | | 15,992.0 |
| otal o | of Service (3 years) | | | | 15,992.0 |

Huawei Technologies Co., Ltd. only sells its products to third-party resellers, who in turn, sell those products to U.S. customers. The above pricing, which also includes the required three-year maintenance and support, was obtained from one of those third-party resellers. See page 76 (*Appendix F: Third-Party Quotation*) of the Full Disclosure Report for a copy of the third-party reseller quotation.

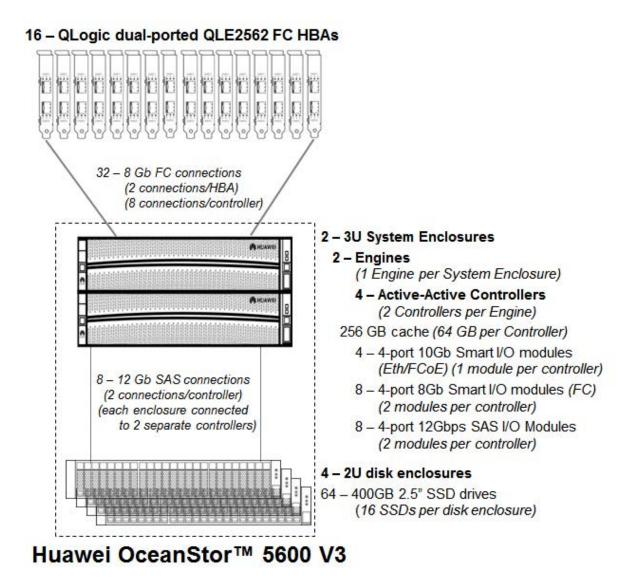
The above pricing includes hardware maintenance and software support for three years, 7 days per week, 24 hours per day. The hardware maintenance and software support provides the following:

- Acknowledgement of new and existing problems within four (4) hours.
- Onsite presence of a qualified maintenance engineer or provision of a customer replaceable part within four (4) hours of the above acknowledgement for any hardware failure that results in an inoperative Priced Storage Configuration that can be remedied by the repair or replacement of a Priced Storage Configuration component.

Differences between the Tested Storage Configuration (TSC) and Priced Storage Configuration

There were no differences between the Tested Storage Configuration and the Priced Storage Configuration.

Priced Storage Configuration Diagram



Priced Storage Configuration Components

| Priced Storage Configuration |
|-----------------------------------------------------------------------------------------------------------------------------------------------------------------------------|
| OceanStor UltraPath |
| 16 – QLogic QLE2562 dual-port, 8 Gbps, FC HBAs (8 HBAs per server) |
| Huawei OceanStor™ 5600 V3 |
| 2 – 3U System Enclosures |
| 2 – Engines (CTE0 and CTE1) (one Engine per System Enclosure) |
| 4 – Active-Active Controllers (0A, 0B, 1A and 1B) (two Controllers per Engine) each controller includes: |
| 64 GB cache <i>(256 GB total)</i> |
| 1 – 4-port 10Gb Smart I/O modules (<i>Eth/FCoE</i>) (used for inter-controller connectivity) (4 modules total, 4 ports per controller) (16 ports total and used) |
| 2 – 4-port 8Gb Smart I/O module <i>(FC)</i> <i>(8 modules total, 8 ports per controller</i> <i>(32 ports total and used)</i> |
| 2 – 4-port 12Gbps SAS I/O Modules (8 modules total, 8 ports per controller) (32 ports total, 8 ports used) |
| 4 – 2U Disk Enclosures (DAE000, DAE040, DAE100, DAE140) (each enclosure connected to two separate controllers) |
| 64 – 400 GB, 2.5" SSD drives (16 SSDs per disk enclosure) |

Engine, Controller, Eth/FCoE module/active port relationships and Controller-to-Controller Eth/FCoE connection details, used in the Benchmark Configuration, are listed on pages 25-28 of the associated SPC-1 Full Disclosure Report.

Engine, Controller, SAS module/active port relationships and Contoller/Disk Enclosure SAS connection details, used in the Benchmark Configuration, are listed on pages 27-28 of the associated SPC-1 Full Disclosure Report.