



SPC BENCHMARK 1TM EXECUTIVE SUMMARY

HEWLETT-PACKARD COMPANY HPXP7 STORAGE

SPC-1 V1.14

Submitted for Review: August 26, 2015

Submission Identifier: A00162

EXECUTIVE SUMMARY Page 2 of 11

EXECUTIVE SUMMARY

Test Sponsor and Contact Information

Test Sponsor and Contact Information					
Test Sponsor Primary Contact	Hewlett-Packard Company – http://www.hp.com Chuck Paridon – chuck.paridon@hp.com 8000 Foothills Blvd. MS 5785 Roseville, CA 95747 Phone: (916) 785-5155 Cell: (916) 472-8239 FAX: (916) 785-1643				
Test Sponsor Alternate Contact	Hewlett-Packard Company – http://www.hp.com Michael Fuhrman – michael.fuhrman@hp.com 8000 Foothills Blvd. MS 5785 Roseville, CA 95747 Phone: (916) 785-3167 FAX: (916) 785-1643				
Auditor	Storage Performance Council – http://www.storageperformance.org Walter E. Baker – AuditService@StoragePerformance.org 643 Bair Island Road, Suite 103 Redwood City, CA 94063 Phone: (650) 556-9384 FAX: (650) 556-9385				

Revision Information and Key Dates

Revision Information and Key Dates					
SPC-1 Specification revision number V1.14					
SPC-1 Workload Generator revision number	V2.3.0				
Date Results were first used publicly	August 26, 2015				
Date the FDR was submitted to the SPC	August 26, 2015				
Date the Priced Storage Configuration is available for shipment to customers	currently available				
Date the TSC completed audit certification	August 25, 2015				

Tested Storage Product (TSP) Description

The HP XP7 Storage is bulletproof storage for mission-critical converged infrastructure where constant access to data is required-even in the event of a disaster. Designed for organizations that simply cannot afford any downtime, the XP7 combines an ultra-high-performance on-line scalable fully redundant hardware platform with unique data replication capabilities integrated with clustering solutions for complete business continuity and data protection. The XP7 can adapt to changing business conditions in real time, while increasing data center capacity and lifespan and providing solutions that decrease risk and costs.

Massive consolidation becomes a reality by managing open systems, mainframe, and HP Non-Stop applications all on a single XP7 with ultra-high performance, low latency and reduced data center costs.

EXECUTIVE SUMMARY Page 3 of 11

Summary of Results

SPC-1 Reported Data Tested Storage Product (TSP) Name: HP XP7 Storage				
Metric Reported Result				
SPC-1 IOPS™	2,004,941.89			
SPC-1 Price-Performance™	\$0.98/SPC-1 IOPS™			
Total ASU Capacity	30,962.247 GB			
Data Protection Level	Protected 2 (mirroring)			
Total Price	\$1,972,095.28			
Currency Used	U.S. Dollars			
Target Country for availability, sales and support	USA			

SPC-1 IOPSTM represents the maximum I/O Request Throughput at the 100% load point.

SPC-1 Price-Performance™ is the ratio of Total Price to SPC-1 IOPS™.

Total ASU (Application Storage Unit) **Capacity** represents the total storage capacity available to be read and written in the course of executing the SPC-1 benchmark.

A **Data Protection Level** of **Protected 2** using *Mirroring* configures two or more identical copies of user data..

Protected 2: The single point of failure of any **component** in the configuration will not result in permanent loss of access to or integrity of the SPC-1 Data Repository.

Total Price includes the cost of the Priced Storage Configuration plus three years of hardware maintenance and software support as detailed on page <u>8</u>.

Currency Used is formal name for the currency used in calculating the **Total Price** and **SPC-1 Price-Performance**TM. That currency may be the local currency of the **Target** Country or the currency of a difference country (non-local currency).

The **Target Country** is the country in which the Priced Storage Configuration is available for sale and in which the required hardware maintenance and software support is provided either directly from the Test Sponsor or indirectly via a third-party supplier.

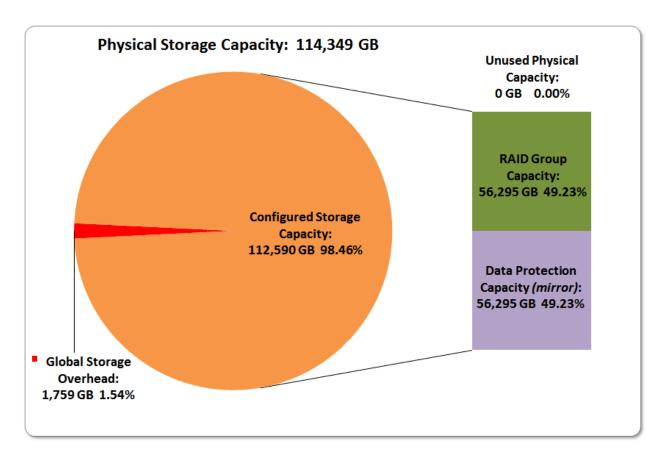
Submission Identifier: A00162

EXECUTIVE SUMMARY Page 4 of 11

Storage Capacities, Relationships, and Utilization

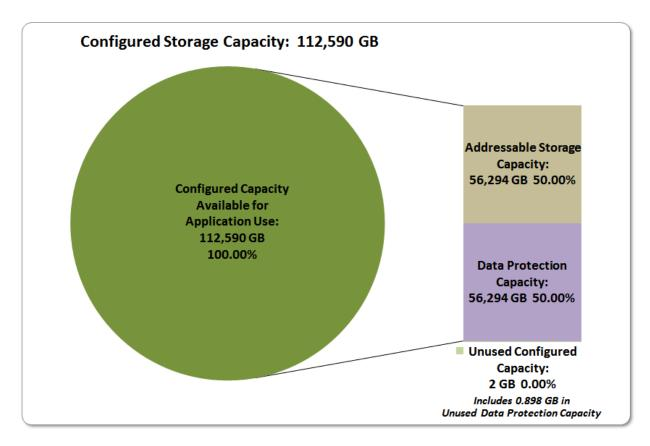
The following four charts and table document the various storage capacities, used in this benchmark, and their relationships, as well as the storage utilization values required to be reported.


The capacity values in each of the following four charts are listed as integer values, for readability, rather than the decimal values listed elsewhere in this document.




Submission Identifier: A00162

EXECUTIVE SUMMARY Page 5 of 11





EXECUTIVE SUMMARY Page 6 of 11



SPC-1 Storage Capacity Utilization				
Application Utilization	27.08%			
Protected Application Utilization	54.15%			
Unused Storage Ratio	44.31%			

Application Utilization: Total ASU Capacity (30,962.247 GB) divided by Physical Storage Capacity (114,349.100 GB).

Protected Application Utilization: (Total ASU Capacity (30,962.247 GB) plus total Data Protection Capacity (56,294.833 GB) minus unused Data Protection Capacity (25,332.585 GB)) divided by Physical Storage Capacity (114,349.100 GB).

Unused Storage Ratio: Total Unused Capacity (50,665.170 GB) divided by Physical Storage Capacity (114,349.100 GB) and may not exceed 45%.

Detailed information for the various storage capacities and utilizations is available on pages 25-26 in the Full Disclosure Report.

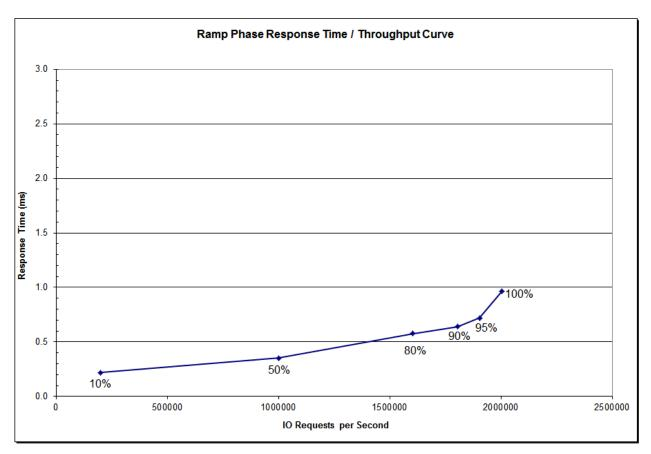
Submission Identifier: A00162

EXECUTIVE SUMMARY Page 7 of 11

Response Time - Throughput Curve

The Response Time-Throughput Curve illustrates the Average Response Time (milliseconds) and I/O Request Throughput at 100%, 95%, 90%, 80%, 50%, and 10% of the workload level used to generate the SPC-1 IOPSTM metric.

The Average Response Time measured at the any of the above load points cannot exceed 30 milliseconds or the benchmark measurement is invalid.



Response Time - Throughput Data

	10% Load	50% Load	80% Load	90% Load	95% Load	100% Load
I/O Request Throughput	200,512.33	1,000,301.01	1,604,017.59	1,804,534.05	1,904,840.59	2,004,941.89
Average Response Time (ms):						
All ASUs	0.22	0.35	0.58	0.64	0.72	0.96
ASU-1	0.24	0.39	0.64	0.67	0.73	1.02
ASU-2	0.23	0.41	0.75	0.96	1.11	1.37
ASU-3	0.17	0.24	0.38	0.44	0.52	0.67
Reads	0.31	0.54	0.90	0.96	1.05	1.44
Writes	0.16	0.23	0.37	0.43	0.50	0.65

EXECUTIVE SUMMARY Page 8 of 11

Priced Storage Configuration Pricing

Quantity	PN	Description	List Price	Ext. Price
	HARDWARE			
1	H6F99A	HP XP7 Storage System	\$ -	\$ -
1	H6F56A	HP XP7 Primary DKC	\$ 80,950.00	\$ 80,950.00
1	H6F95A	HP XP7 Service Processor	\$ 21,399.00	\$ 21,399.00
2	H6F54A	HP XP7 Storage Rack	\$ 17,100.00	\$ 34,200.00
64	H6G70A	HP XP7 1.6TB Flash Module Device	\$ 34,900.00	\$ 2,233,600.00
4	H6G24A	HP XP7 Large Backup Memory Kit	\$ 9,360.00	\$ 37,440.00
4	H6G26A	HP XP7 256GB Backup Memory Pair	\$ 77,800.00	\$ 311,200.00
1	H6F57A	HP XP7 Secondary DKC	\$ 85,880.00	\$ 85,880.00
2	H6G11A	HP XP7 2M Cu Intra-rack Dev Int Cable	\$ 5,647.00	\$ 11,294.00
32	H6G22A	HP XP7 32GB Cache Memory Pair	\$ 17,780.00	\$ 568,960.00
2	H6G20A	HP XP7 Cache Path Controller Adapter Pair	\$ 64,654.00	\$ 129,308.00
2	H6F62A	HP XP7 Flash Module Chassis	\$ 71,815.00	\$ 143,630.00
2	H6F97A	HP XP7 Internal Hub	\$ 4,737.00	\$ 9,474.00
1	H6G03A	HP XP7 5M DKC Interconnect Cable	\$ 13,292.00	\$ 13,292.00
1	H6G00A	HP XP7 5M DKC Interconnect Kit	\$ 17,379.00	\$ 17,379.00
6	H6G08A	HP XP7 Processor Blade Pair	\$211,180.00	\$ 1,267,080.00
2	H6F82A	HP XP7 60Hz Flash Module Power Cord	\$ 3,276.00	\$ 6,552.00
2	H6F80A	HP XP7 60Hz DKC Power Cord	\$ 692.00	\$ 1,384.00
4	H6G06A	HP XP7 Disk Adapter Pair	\$ 19,563.00	\$ 78,252.00
4	H6G30A	HP XP7 16-port 8Gbps Fibre Host Adapter Pair	\$ 17,967.00	\$ 71,868.00
8	H6F70A	HP XP7 Single Phase 60Hz PDU	\$ 920.00	\$ 7,360.00
2	H6G10A	HP XP7 1M Cu Intra-chassis Dev Int Cable	\$ 5,647.00	\$ 11,294.00
		TOTAL		\$ 5,141,796.00
	SOFTWARE			
1	TK914AA	HP XP7 Array Mgr Suite Base LTU	\$ 271.00	\$ 271.00
52	TK914AB	HP XP7 Array Mgr Suite 1TB 0-100TB LTU	\$ 1,833.00	\$ 95,316.00
		TOTAL		\$ 95,587.00
	INSTALLATIO	N & HARDWARE SUPPORT		
1	HA114A1	HP Installation and Startup Service	\$ -	\$ -
1	HA114A1 5	HP Startup XP7 P9500 Array DKC Mod 0 SVC	\$ 22,125.00	\$ 22,125.00
1	HA114A1 5	HP Startup XP7 P9500 Array DKC DKU SVC	\$ 1,775.00	\$ 1,775.00
4	HA114A1 5	HP Startup XP7 P9500 Array Expansion SVC	\$ 900.00	\$ 3,600.00
1	HA114A1 5	HP Startup XP7 P9500 Software Type 6 SVC	\$ 5,250.00	\$ 5,250.00
1	H7J34A3	HP 3yr Foundation Care 24x7 Service	\$ -	\$ -
		TOTAL		\$ 32,750.00

Submission Identifier: A00162

Submitted for Review: August 26, 2015

EXECUTIVE SUMMARY Page 9 of 11

Priced Storage Configuration Pricing (continued)

	SOFTWARE SUPPORT				
52	H7J34A3 T8	A3 THP XP7 Array Mgr St 0-100TB LTU SWSup		390.00	\$ 20,280.00
	TOTAL				\$ 20,280.00
	Additional Hardware				
32	QR559A	HP SN1000E 16Gb Dual Port Fibre Channel Host Adapte	\$	2,799.00	\$ 89,568.00
64	QK734AH	HP Premier Flex LC/LC OM4 2f 5m Cable	\$	114.00	\$ 7,296.00
		TOTAL			\$ 96,864.00

Category Totals	List Price	Discount	Net price	
HARDWARE	\$5,141,796.00	64%	\$ 1,851,046.56	
SOFTWARE	\$ 95,587.00	64%	\$ 34,411.32	
INSTALLATION & HARDWARE SUPPORT	\$ 32,750.00	50%	\$ 16,375.00	
SOFTWARE SUPPORT	\$ 20,280.00	64%	\$ 7,300.80	
ADDITIONAL HARDWARE	\$ 96,864.00	35%	\$ 62,961.60	
Grand Total	\$ 5,387,277.00		\$ 1,972,095.28	

The above pricing includes hardware maintenance and software support for three years, 7 days per week, 24 hours per day. The hardware maintenance and software support provides the following:

- Acknowledgement of new and existing problems within four (4) hours.
- Onsite presence of a qualified maintenance engineer or provision of a customer replaceable part within four (4) hours of the above acknowledgement for any hardware failure that results in an inoperative Priced Storage Configuration that can be remedied by the repair or replacement of a Priced Storage Configuration component.


Differences between the Tested Storage Configuration (TSC) and Priced Storage Configuration

There were no differences between the TSC and the Priced Storage Configuration.

Submission Identifier: A00162

EXECUTIVE SUMMARY Page 10 of 11

Priced Storage Configuration Diagram



HP XP7 Storage

Submission Identifier: A00162

EXECUTIVE SUMMARY Page 11 of 11

Priced Storage Configuration Components

Priced Storage Configuration:

32 - HP 16Gb Dual-Port HBAs

HP XP7 Storage

Primary and Second Controller Chassis

- 1 Interconnect kit
- 2 Hubs (1 Hub per chassis)
- 8 Processor Blade pairs (16 blades total) (8 blades per chassis)
- 4 Cache Path Control Adapter pairs (8 adapters total, 4 adapters per chassis)
- 32 Cache Memory Modules pairs (32 GB per module) (64 modules total, 32 modules per chassis) (2048 GB cache memory, 1024 GB per chassis)
- 4 Cache Flash Memory Modules pairs (256 GB per module, 8 modules total) (2048 GB backup flash)
- 4 FC Host Adapter pairs
 (8 adapters total, 4 adapters per chassis)
 (8x8Gb connections per adapter)
 (64 total connections, 64 connections used)
- 4 SAS Disk Adapter pairs
 (8 adapters total, 4 BEDs per chassis)
 (4x6Gb ports per BED, 32 total ports)
 (4 1x6 Gbps links per port, 16 links per BED)
 (128 total links, 128 links used)
- 2 Flash Module Drive Chassis
- 64 1.6 TB Flash Module Drives (FMDs) (24 FMDs per chassis)
- 8 Single Phase 60Hz PDUs
- 2 Storage Racks

Submission Identifier: A00162