



SPC BENCHMARK 1TM EXECUTIVE SUMMARY

FUJITSU LIMITED FUJITSU STORAGE SYSTEMS ETERNUS DX200 S3

SPC-1 V1.14

Submitted for Review: December 30, 2013 Submission Identifier: A00139 .

EXECUTIVE SUMMARY

Test Sponsor and Contact Information

Test Sponsor and Contact Information			
Test Sponsor Primary Contact	Fujitsu Limited – <u>http://www.fujitsu.com/services/computing/storage/</u> Fujitsu America, Inc. C.A. (Sandy) Wilson <u>swilson@us.fujitsu.com</u> 1250 East Arques Ave PO Box 3470 Sunnyvale, CA 94088-3470 Phone: (916) 434-8593		
Test Sponsor Alternate Contact	Fujitsu Limited – <u>http://www.fujitsu.com/services/computing/storage/</u> Fujitsu America, Inc. Kun Katsumata <u>kkatsumata@us.fujitsu.com</u> 1250 East Arques Ave PO Box 3470 Sunnyvale, CA 94088-3470 Phone: (408) 746-6415		
Test Sponsor Alternate Contact	Fujitsu Limited <u>http://www.fujitsu.com/services/computing/storage/</u> Shigeo Konno <u>konno.shigeo@jp.fujitsu.com</u> 1-1 Kamikodanaka 4-chome, Nakahara-ku, Kawasaki-shi, Kanagawa-ken 211-8588, Japan Phone: (044) 754-3632 FAX: (044) 754-3719		
Auditor	Storage Performance Council – <u>http://www.storageperformance.org</u> Walter E. Baker – <u>AuditService@StoragePerformance.org</u> 643 Bair Island Road, Suite 103 Redwood City, CA 94063 Phone: (650) 556-9384 FAX: (650) 556-9385		

Revision Information and Key Dates

Revision Information and Key Dates			
SPC-1 Specification revision number	V1.14		
SPC-1 Workload Generator revision number	V2.3.0		
Date Results were first used publicly	December 30, 2013		
Date the FDR was submitted to the SPC	December 30, 2013		
Date the Priced Storage Configuration is available for shipment to customers	currently available		
Date the TSC completed audit certification	December 20, 2013		

Tested Storage Product (TSP) Description

The scalable and unified Fujitsu Storage ETERNUS DX200 S3 delivers enterprise-class functionality to small and medium-sized companies and subsidiaries with an excellent price/performance ratio. It is the perfect solution when consolidating data for server virtualization, e-mail, databases and business applications as well as centralized file services. Simple, intuitive system management, highly flexible network connectivity and the option of field upgrades to higher system classes significantly reduce operational and migration costs. The ETERNUS DX family architecture lets customers benefit from software options, such as thin provisioning, automatic storage tiering and quality of service management even as early as the entry-level class. This all contributes to better business support.

Summary of Results

SPC-1 Reported Data			
Tested Storage Product (TSP) Name: Fujitsu Storage Systems ETERNUS DX200 S3			
Metric Reported Result			
SPC-1 IOPS™	200,500.95		
SPC-1 Price-Performance™	\$0.77/SPC-1 IOPS™		
Total ASU Capacity	3,280.000 GB		
Data Protection Level	Protected 2 (Mirroring)		
Total Price	\$154,005.32		
Currency Used	U.S. Dollars		
Target Country for availability, sales and support	USA		

SPC-1 IOPS[™] represents the maximum I/O Request Throughput at the 100% load point.

SPC-1 Price-Performance[™] is the ratio of Total Price to SPC-1 IOPS[™].

Total ASU (Application Storage Unit) **Capacity** represents the total storage capacity available to be read and written in the course of executing the SPC-1 benchmark.

A **Data Protection Level** of **Protected 2** using *Mirroring* configures two or more identical copies of user data.

Protected 2: The single point of failure of any **component** in the configuration will not result in permanent loss of access to or integrity of the SPC-1 Data Repository.

Total Price includes the cost of the Priced Storage Configuration plus three years of hardware maintenance and software support as detailed on page 9.

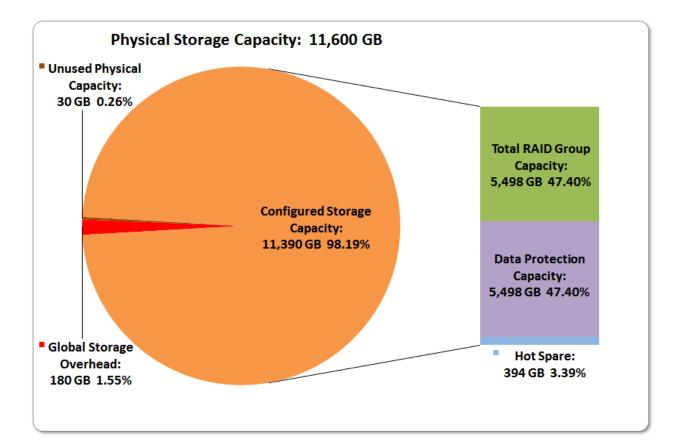
Currency Used is formal name for the currency used in calculating the Total Price and SPC-1 Price-PerformanceTM. That currency may be the local currency of the Target Country or the currency of a difference country (non-local currency).

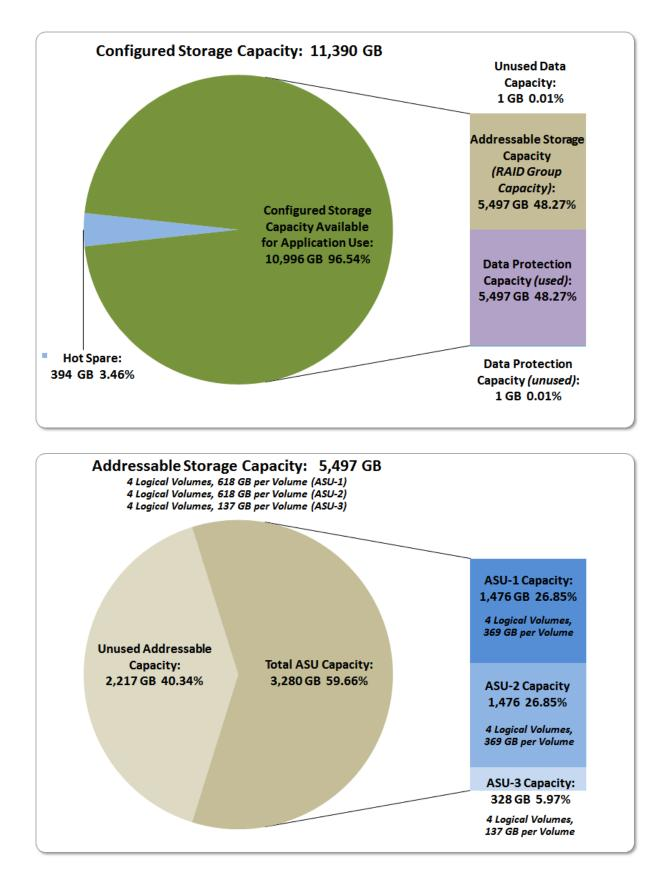
The **Target Country** is the country in which the Priced Storage Configuration is available for sale and in which the required hardware maintenance and software support is provided either directly from the Test Sponsor or indirectly via a third-party supplier.

Storage Capacities, Relationships, and Utilization

The following four charts and table document the various storage capacities, used in this benchmark, and their relationships, as well as the storage utilization values required to be reported.

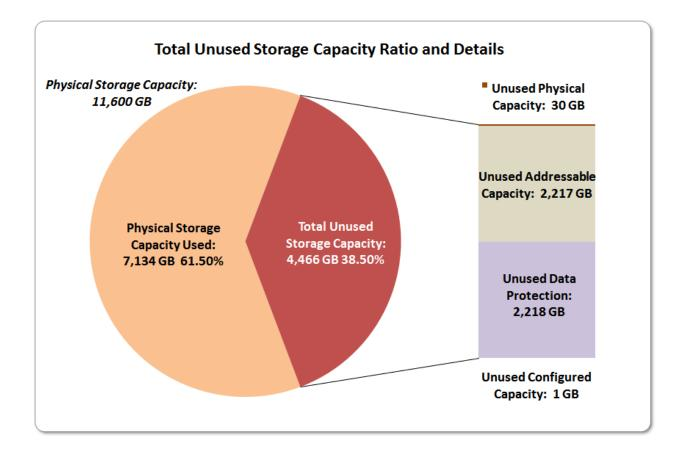
The capacity values in each of the following four charts are listed as integer values, for readability, rather than the decimal values listed elsewhere in this document.





SPC BENCHMARK 1™ V1.14 EXECUTIVE SUMMARY Fujitsu Limited Fujitsu Storage Systems ETERNUS DX200 S3

Submission Identifier: A00139 Submitted for Review: DECEMBER 30, 2013



SPC-1 Storage Capacity Utilization			
Application Utilization	28.28%		
Protected Application Utilization	56.55%		
Unused Storage Ratio	38.50%		

Application Utilization: Total ASU Capacity (3,280.000 GB) divided by Physical Storage Capacity (11,600.000 GB).

Protected Application Utilization: Total ASU Capacity (3,280.000 GB) plus total Data Protection Capacity (5,498.095 GB) minus unused Data Protection Capacity (2,218,095 GB) divided by Physical Storage Capacity (11,600.000 GB).

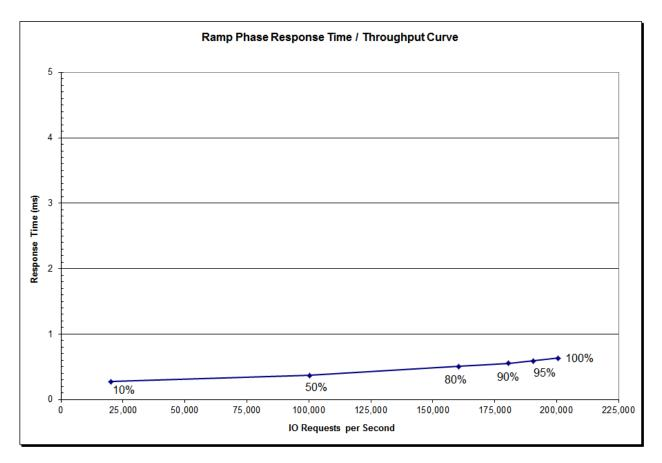
Unused Storage Ratio: Total Unused Capacity (4,466.255 GB) divided by Physical Storage Capacity (11,600.000 GB) and may not exceed 45%.

Detailed information for the various storage capacities and utilizations is available on pages 25-26 in the Full Disclosure Report.

Response Time – Throughput Curve

The Response Time-Throughput Curve illustrates the Average Response Time (milliseconds) and I/O Request Throughput at 100%, 95%, 90%, 80%, 50%, and 10% of the workload level used to generate the SPC-1 IOPSTM metric.

The Average Response Time measured at the any of the above load points cannot exceed 30 milliseconds or the benchmark measurement is invalid.



Response Time – Throughput Data

	10% Load	50% Load	80% Load	90% Load	95% Load	100% Load
I/O Request Throughput	20,053.34	100,240.80	160,412.21	180,467.93	190,491.94	200,453.37
Average Response Time (ms):						
All ASUs	0.27	0.37	0.50	0.55	0.59	0.63
ASU-1	0.29	0.42	0.59	0.65	0.69	0.74
ASU-2	0.29	0.41	0.55	0.59	0.65	0.67
ASU-3	0.23	0.24	0.30	0.33	0.36	0.40
Reads	0.36	0.59	0.83	0.91	0.95	1.02
Writes	0.21	0.23	0.29	0.32	0.36	0.38

Product ID	Product Name	Qty	Unit List Price	Extended LP	Discount %	Discounted Price
	DX200 S3 Base System					
	Rackmount (AC200V, 2RU)					
ET203AU	(2.5" type)	1	\$3,579.00	\$3,579.00	30%	\$2,505.30
	Drive Enclosure - DX100/200					
	Rackmount (AC200V, 2RU)					
ETFEADU	(2.5" HDD, Dual IOM type)	1	\$4,275.00	\$4,275.00	30%	\$2,992.50
	Cache Memory - DX200 S3					
ETFM42U	8GB per CM	2	\$1,000.00	\$2,000.00	30%	\$1,400.00
	FC Host Interface, 2 ports					
	DX200 S3 CM & CA#0					
ETFCH2F	(4/8/16Gbps, Host/Remote Connect)	2	\$8,806.00	\$17,612.00	30%	\$12,328.40
	FC Host Interface, 2 ports - CA#1					
ETFHH2	(4/8/16Gbps, Host/Remote Connect)	2	\$2,000.00	\$4,000.00	30%	\$2,800.00
	MLC-SSD 400GB 2.5" Drive x1					
ETFSA4	SAS for DX100/200 S3	29	\$4,422.00	\$128,238.00	30%	\$89,766.60
	QLogic 8Gbps Dual Port Fibre					
QLE2562	Channel Host Bus Adapter	8	\$2,597.85	\$20,782.80	10%	\$18,704.52
	AC Power Cords					
ETFKC05U	(125V - IEC320-C14, 0.5m)	2	\$80.00	\$160.00	30%	\$112.00
	Fibre Channel Host IF Cable					
61-343827-003	LC/LC - 3m	8	\$132.00	\$1,056.00	30%	\$739.20
	(Provide 24 hour per day / 7days per					
	week 4 hour response maintenance					
	for 36 months)					
	Warranty Service, 36 months					
ETD200-W025360-ADE	Standard, 9x5 phone, NBD response	1	\$0.00	\$0.00		\$0.00
	Warranty Uplift, 36 months					
ETD200-U004361-ADE	Enhanced plus, 24x7 4hr Onsite	1	\$28,321.00	\$28,321.00	20%	\$22,656.80
· · · · · · · · · · · · · · · · · · ·						

Priced Storage Configuration Pricing

SFPs are included.

Total: \$154,005.32

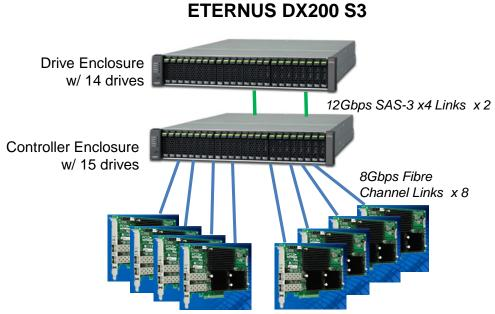
The above pricing includes hardware maintenance and software support for three years, 7 days per week, 24 hours per day. The hardware maintenance and software support provides the following:

- Acknowledgement of new and existing problems with four (4) hours.
- Onsite presence of a qualified maintenance engineer or provision of a customer replaceable part within four (4) hours of the above acknowledgement for any hardware failure that results in an inoperative Priced Storage Configuration that can be remedied by the repair or replacement of a Priced Storage Configuration component.

Differences between the Tested Storage Configuration (TSC) and Priced Storage Configuration

There were no differences between the TSC and the Priced Storage Configuration.

Priced Storage Configuration Diagram



8 x QLogic QLE2562 dual port HBAs

Priced Storage Configuration Components

Priced Storage Configuration
8 – QLogic QLE2562 dual-port HBAs
Fujitsu Storage Systems ETERNUS DX200 S3
1 – Controller Enclosure Module with
 2 - Control Modules (CM) each with 8 GB cache (16 GB total) 2 - Channel Adapters (CA) each with 2 - 16 Gbps FC host ports (4 ports per CA, 8 ports total and used) 1 - SAS Expander Drive Interface with QSFP 12 Gbps SAS-3 (2 - SAS-3 x4 links total and used)
24 – Hot Swap drive slots
15 – 400 GB MLC SSD storage devices
1 – Drive Enclosure Module with
24 – Hot Swap drive slots
14 – 400 GB MLC SSD storage devices
2 – SAS Interface/Expander Modules with QSFP 12 Gbps SAS-3