



SPC BENCHMARK 1TM **EXECUTIVE SUMMARY**

NEC CORPORATION NEC STORAGE M700

SPC-1 V1.13

Submitted for Review: April 26, 2013

Submission Identifier: A00132

EXECUTIVE SUMMARY Page 2 of 11

EXECUTIVE SUMMARY

Test Sponsor and Contact Information

Test Sponsor and Contact Information				
Test Sponsor Primary Contact	NEC Corporation – http://www.nec.com Kentaro Yamamoto – k-yamamoto@dh.jp.nec.com 1-10, Nisshin-Cho, Fucyu Tokyo, 183-8501, Japan Phone: +81 42 333 5150			
Test Sponsor Alternate Contact	NEC Corporation – http://www.nec.com Hideaki Fujimori – h-fujimori@ce.jp.nec.com 1-10, Nisshin-Cho, Fucyu Tokyo, 183-8501, Japan Phone: +81 42 333 1733 FAX: +81 42 333 1818			
Test Sponsor Alternate Contact	NEC Corporation of America – http://www.necam.com Jim Hawes – jim.hawes@necam.com 2880 Scott Blvd. Santa Clara, CA 95050 Phone: (602) 237-9830			
Auditor	Storage Performance Council – http://www.storageperformance.org Walter E. Baker – AuditService@StoragePerformance.org 643 Bair Island Road, Suite 103 Redwood City, CA 94063 Phone: (650) 556-9384 FAX: (650) 556-9385			

Revision Information and Key Dates

Revision Information and Key Dates				
SPC-1 Specification revision number	V1.13			
SPC-1 Workload Generator revision number	V2.3.0			
Date Results were first used publicly	April 26, 2013			
Date the FDR was submitted to the SPC	April 26, 2013			
Date the Priced Storage Configuration is available for shipment to customers	Currently Available			
Date the TSC completed audit certification	April 24, 2013			

Submission Identifier: A00132

EXECUTIVE SUMMARY Page 3 of 11

Tested Storage Product (TSP) Description

NEC's M700 SAN storage arrays are a great choice for very scalable, mission-critical, high performance, primary or tiered storage. These SAN storage arrays are easy to operate, dependable and efficient.

They are also well-suited for use in virtualized environments by virtue of their great scalability, LUN lock stability, support for VMware APIs and flexibility.

NEC M700 SAN arrays feature host interfaces: 8 Gbps Fibre Channel, 10Gbps/1Gbps iSCSI. Both interfaces can be deployed concurrently.

M700 offers 3.5" and 2.5" drives. 2.5" drives are attractive due to their lower power and space consumption. 3.5" drives by contract offer the best storage density per spindle. M700 simultaneous supports SAS HDD, NearLine SAS HDD, and SSD in the same enclosures, enabling flexible tiered storage architecture.

Submission Identifier: A00132

EXECUTIVE SUMMARY Page 4 of 11

Summary of Results

SPC-1 Reported Data Tested Storage Product (TSP) Name: NEC Storage M700				
Metric Reported Result				
SPC-1 IOPS™	152,478.90			
SPC-1 Price-Performance™	\$3.84/SPC-1 IOPS™			
Total ASU Capacity	69,166.799 GB			
Data Protection Level	Protected 1 (Mirroring)			
Total Price	\$586,215.30			
Currency Used	U.S. Dollars			
Target Country for availability, sales and support	USA			

SPC-1 IOPS™ represents the maximum I/O Request Throughput at the 100% load point.

SPC-1 Price-Performance™ is the ratio of Total Price to SPC-1 IOPS™.

Total ASU (Application Storage Unit) **Capacity** represents the total storage capacity available to be read and written in the course of executing the SPC-1 benchmark.

A **Data Protection Level** of **Protected 1** using *Mirroring* configures two or more identical copies of user data.

Protected 1: The single point of failure of any **storage device** in the configuration will not result in permanent loss of access to or integrity of the SPC-1 Data Repository.

Total Price includes the cost of the Priced Storage Configuration plus three years of hardware maintenance and software support as detailed on page 7.

Currency Used is formal name for the currency used in calculating the **Total Price** and **SPC-1 Price-Performance**TM. That currency may be the local currency of the **Target** Country or the currency of a difference country (non-local currency).

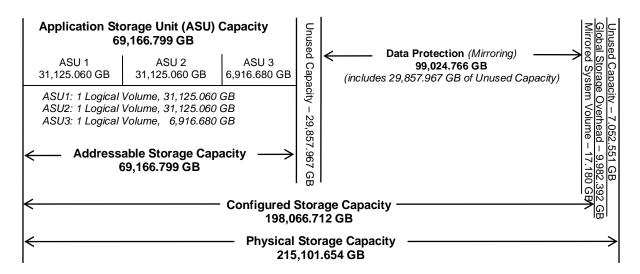
The **Target Country** is the country in which the Priced Storage Configuration is available for sale and in which the required hardware maintenance and software support is provided either directly from the Test Sponsor or indirectly via a third-party supplier.

Submission Identifier: A00132

EXECUTIVE SUMMARY Page 5 of 11

Storage Capacities, Relationships, and Utilization

The following diagram and table document the various storage capacities, used in this benchmark, and their relationships, as well as the storage utilization values required to be reported.



SPC-1 Storage Capacity Utilization			
Application Utilization	32.16%		
Protected Application Utilization	64.31%		
Unused Storage Ratio	31.04%		

Application Utilization: Total ASU Capacity (69,166.799 GB) divided by Physical Storage Capacity (215,101.654 GB)

Protected Application Utilization: Total ASU Capacity (69,166.799 GB) plus total Data Protection Capacity (99,024.766 GB) minus unused Data Protection Capacity (29,857.967 GB) divided by Physical Storage Capacity (215,101.654 GB)

Unused Storage Ratio: Total Unused Capacity (66,768.484 GB) divided by Physical Storage Capacity (215,101.654 GB) and may not exceed 45%.

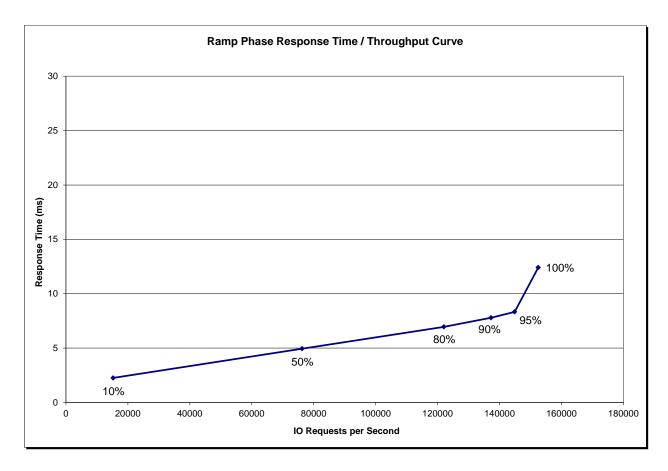
Detailed information for the various storage capacities and utilizations is available on pages 25-26 in the Full Disclosure Report.

EXECUTIVE SUMMARY Page 6 of 11

Response Time - Throughput Curve

The Response Time-Throughput Curve illustrates the Average Response Time (milliseconds) and I/O Request Throughput at 100%, 95%, 90%, 80%, 50%, and 10% of the workload level used to generate the SPC-1 IOPSTM metric.

The Average Response Time measured at the any of the above load points cannot exceed 30 milliseconds or the benchmark measurement is invalid.



Response Time - Throughput Data

	10% Load	50% Load	80% Load	90% Load	95% Load	100% Load
I/O Request Throughput	15,246.10	76,248.14	122,017.26	137,238.82	144,845.98	152,478.90
Average Response Time (ms):						
All ASUs	2.25	4.95	6.95	7.79	8.33	12.41
ASU-1	2.99	6.29	8.63	9.54	10.07	13.63
ASU-2	2.91	7.80	11.19	12.46	13.19	17.20
ASU-3	0.41	0.85	1.54	2.03	2.52	7.73
Reads	4.93	11.00	15.00	16.38	17.04	19.67
Writes	0.51	1.00	1.71	2.19	2.66	7.68

Submission Identifier: A00132

EXECUTIVE SUMMARY Page 7 of 11

Differences between the Tested Storage Configuration (TSC) and Priced Storage Configuration

There were no differences between the TSC and Priced Storage Configuration.

Priced Storage Configuration Pricing

PART#	Product Name	Qty	Unit List Price	Extended LP	Discount	Discounted Price
NF5371-SB00E	M700 Disk Array Unit (includes 1 x NF5371-SD01WE (Disk Port Expansion), 8 x NF9120-SJ73 (Mini SAS Conversion cable(1m))	1	\$108,096.00	\$108,096.00	20.0%	\$86,476.80
NF5371-SF02WE	M700 Host Port Expansion(2X8Gb FC 4-Port)	4	\$4,686.00	\$18,744.00	20.0%	
NF5371-SD01WE	M700 Disk Port Expansion (SAS 8Port)	3	\$3,564.00	\$10,692.00	20.0%	\$8,553.60
NF5371-SC03E	M700 Standard Cache Memory(96GB)	1	\$5,321.00	\$5,321.00	20.0%	\$4,256.80
NF5321-SM775E	SAS Disk Drive(2.5", 15krpm/300GB, 6Gbps)	384	\$395.00	\$151,680.00	20.0%	
NF5321-SE71E	Disk Enclosure(2.5", 6Gbps)	16	\$3,383.00	\$54,128.00	20.0%	
NF5321-SM725E	SAS Disk Drive(3.5", 15krpm/300GB, 6Gbps)	307	\$440.00	\$135,080.00	20.0%	\$108,064.00
NF5321-SM728E	SAS Disk Drive(3.5", 15krpm/600GB, 6Gbps)	13	\$540.00	\$7,020.00	20.0%	\$5,616.00
NF5321-SE70E	Disk Enclosure(3.5", 6Gbps)	32	\$3,288.00	\$105,216.00	20.0%	\$84,172.80
NF9120-SJ73	Mini SAS conversion cable(3m)	12	\$636.00	\$7,632.00	20.0%	\$6,105.60
N8190-154	8Gbps Dual Port Fibre Channel HBA	5	\$1,355.00	\$6,775.00	10.0%	\$6,097.50
FC cable	FC cable	10	\$100.00	\$1,000.00	10.0%	\$900.00
Power Cord	Power Cord (10 ft.)	100	\$18.20	\$1,820.00	10.0%	\$1,638.00
Power Strips	Power Strips (8 outlets)	13	\$78.00	\$1,014.00	10.0%	\$912.60
RACK	Rack 42U	3	\$1,799.00	\$5,397.00	10.0%	\$4,857.30
UFSM01-700600AM	SW,STORAGE BASEPRODUCT M700	1	\$0.00	\$0.00	20.0%	\$0.00
UFS206-0060W0AM	SW, PATH MANAGER FOR WINDOWS, M700	1	\$1,123.00	\$1,123.00	20.0%	\$898.40
Q24-DN000000013775	3Years Upgraded Platinum Warranty for M700 Disk Array Unit	1	\$14,417.00	\$14,417.00	15.0%	\$12,254.45
Q24-DN00000013782	3Years Upgraded Platinum Warranty for M700 Host Port(8Gb FC 8Port)	4	\$1,640.00	\$6,560.00	15.0%	\$5,576.00
Q24-DN00000013803	3Years Upgraded Platinum Warranty for M700 Disk Port (SAS 8Port)	3	\$1,247.00	\$3,741.00	15.0%	\$3,179.85
Q24-DN00000013856	3Years Upgraded Platinum Warranty for M700 Standard Cache Memory(96GB)	1	\$1,862.00	\$1,862.00	15.0%	\$1,582.70
Q24-DN000000008386	3YR Upgraded to Platinum Warranty M100 HDD 2.5" 15K 300GB 6Gbps	16	\$300.00	\$4,800.00	15.0%	\$4,080.00
Q24-DN000000006695	3YR Upgraded to Platinum Warranty M100 DiskExp2.5"6Gbps	16	\$846.00	\$13,536.00	15.0%	\$11,505.60
Q24-DN000000006752	3YR Upgraded to Platinum Warranty M100 HDD 3.5" 15K 300GB 6Gbps	31	\$300.00	\$9,300.00	15.0%	\$7,905.00
Q24-DN000000006754	3YR Upgraded to Platinum Warranty M100 HDD 3.5" 15K 600GB 6Gbps	2	\$300.00	\$600.00	15.0%	\$510.00
Q24-DN000000006694	3YR Upgraded to Platinum Warranty M100 DiskExp3.5"6Gbps	32	\$822.00	\$26,304.00	15.0%	\$22,358.40
Q24-DN000000061141	3 Years Upgraded Platinum Warranty for Mini SAS conversion cable (1m x 2)	4	\$171.00	\$684.00	15.0%	\$581.40
Q24-DN000000061148	3 Years Upgraded Platinum Warranty for Mini SAS conversion cable (3m x 2)	6	\$222.00	\$1,332.00	15.0%	\$1,132.20
Q24-DN00000013974	3 Years Upgraded Platinum SW Maintenance for M700 Storage Base SW	1	\$20,071.00	\$20,071.00	15.0%	\$17,060.35
Q24-DN000000061692	3 Years Upgraded Platinum SW Maintenance for M-series PathManager_Windows	1	\$351.00	\$351.00	15.0%	\$298.35
Total				\$724,296.00		\$586,215.30

EXECUTIVE SUMMARY Page 8 of 11


The above pricing includes hardware maintenance and software support for three years, 7 days per week, 24 hours per day. The hardware maintenance and software support provides the following:

- Acknowledgement of new and existing problems with four (4) hours.
- Onsite presence of a qualified maintenance engineer or provision of a customer replaceable part within four (4) hours of the above acknowledgement for any hardware failure that results in an inoperative Priced Storage Configuration that can be remedied by the repair or replacement of a Priced Storage Configuration component.

Submission Identifier: A00132

EXECUTIVE SUMMARY Page 9 of 11

Priced Storage Configuration Diagram



704 - Disk Drives

691 - 300 GB, 15K RPM SAS disk drives 13 - 600 GB, 15K RPM SAS disk drives

The distribution of disk drives to disk enclosures is documented on page 11.

EXECUTIVE SUMMARY Page 10 of 11

Priced Storage Configuration Components

Priced Storage Configuration:

5 - N8190-154 dual 8 Gb/s FC HBAs

NEC Storage M700

dual controllers - Active-Active

48 GB cache per controller (96 GB total)

- 2 FC 2x4-port Host Port Expansion per controller (8 Gbps, 4 Host Port Expansions total)
- 16 8 Gbps front-end connections per controller (32 total, 10 used)
- 2 SAS 8 port Disk Port Expansion per controller (6 Gbps, 4 Disk Port Expansions total)
- 16 –6 Gbps SAS backend connections per controller (32 total, 32 used)
- 48 Disk Enclosures
 - 32 enclosures, 6 Gbps (3.5" disk drives)
 - 16 enclosures, 6 Gbps (2.5" disk drives)


704 - 15K RPM SAS disk drives

- 384 2.5" 300 GB disk drives
- 307 3.5" 300 GB disk drives
- 13 3.5" 600 GB disk drives
- 3 42U Racks with 13 Power Strips (8 outlets per strip)

SPC BENCHMARK 1TM V1.13 NEC Corporation NEC Storage M700 EXECUTIVE SUMMARY Page 11 of 11

Distribution of Disk Drives to Disk Enclosures

DE00 (2.5"): 24 - 300 GB disk drives	DE20 (2.5"): 24 - 300 GB disk drives	DE40 (2.5"): 24 - 300 GB disk drives	DE60 (2.5"): 24 - 300 GB disk drives
DE01 (3.5"):	DE21 (3.5"):	DE41 (3.5"):	DE61 (3.5"):
12 - 300 GB disk drives	12 - 300 GB disk drives	12 - 300 GB disk drives	12 - 300 GB disk drives
DE02 (3.5"):	DE22 (3.5"):	DE42 (3.5"):	DE62 (3.5"):
8 - 300 GB disk drives	8 - 300 GB disk drives	8 - 300 GB disk drives	8 - 300 GB disk drives
DE08 (2.5"): 24 - 300 GB disk drives	DE28 (2.5"):	DE48 (2.5"):	DE68 (2.5"):
	24 - 300 GB disk drives	24 - 300 GB disk drives	24 - 300 GB disk drives
DE09 (3.5"):	DE29 (3.5"):	DE49 (3.5"):	DE69 (3.5"):
12 - 300 GB disk drives	12 - 300 GB disk drives	12 - 300 GB disk drives	12 - 300 GB disk drives
DE0A (3.5"):	DE2A (3.5"):	DE4A (3.5"):	DE6A (3.5"):
8 - 300 GB disk drives	8 - 300 GB disk drives	8 - 300 GB disk drives	8 - 300 GB disk drives
DE10 (2.5"): 24 - 300 GB disk drives	DE30 (2.5"): 24 - 300 GB disk drives	DE50 (2.5"): 24 - 300 GB disk drives	DE70 (2.5"): 24 - 300 GB disk drives
DE11 (3.5"):	DE31 (3.5"):	DE51 (3.5"):	DE71 (3.5"):
12 - 300 GB disk drives	12 - 300 GB disk drives	12 - 300 GB disk drives	12 - 300 GB disk drives
DE12 (3.5"): 8 - 300 GB disk drives	DE32 (3.5"): 8 - 300 GB disk drives	DE52 (3.5"): 8 - 300 GB disk drives	DE72 (3.5"): 3 - 300 GB disk drives 5 – 600 GB disk drives
DE18 (2.5"): 24 - 300 GB disk drives	DE38 (2.5"): 24 - 300 GB disk drives	DE58 (2.5"): 24 - 300 GB disk drives	DE78 (2.5"): 24 - 300 GB disk drives
DE19 (3.5"):	DE39 (3.5"):	DE59 (3.5"):	DE79 (3.5"):
12 - 300 GB disk drives	12 - 300 GB disk drives	12 - 300 GB disk drives	12 - 300 GB disk drives
DE1A (3.5"):	DE3A (3.5"):	DE5A (3.5"):	DE7A (3.5"):
8 - 300 GB disk drives	8 - 300 GB disk drives	8 - 300 GB disk drives	8 - 600 GB disk drives



48 - Disk Enclosures

Submission Identifier: A00132

Submitted for Review: APRIL 26, 2013

32 – enclosures (3.5" disk drives)

16 - enclosures (2.5" disk drives)

704 – Disk Drives

691 – 300 GB, 15K RPM SAS disk drives 13 – 600 GB, 15K RPM SAS disk drives