



SPC BENCHMARK 1TM EXECUTIVE SUMMARY

HUAWEI TECHNOLOGIES CO., LTD. HUAWEI OCEANSTORTM S5800T

SPC-1 V1.13

Submitted for Review: November 15, 2012

Submission Identifier: A00124

EXECUTIVE SUMMARY Page 2 of 8

EXECUTIVE SUMMARY

Test Sponsor and Contact Information

Test Sponsor and Contact Information			
Test Sponsor Primary Contact	Huawei Technologies Co., Ltd. – http://www.huawei.com/en/ Eric He – eric.heji@huawei.com Tianchen Road 88# Chengdu, Sichuan, P.R. China 611711 Phone: 86 28 62905595 FAX: 86 28 62905793		
Test Sponsor Alternate Contact	Huawei Technologies Co., Ltd. – http://www.huawei.com/en/ Xu Zhong – xuzhong@huawei.com Tianchen Road 88# Chengdu, Sichuan, P.R. China 611711 Phone: 86 28 62905591 FAX: 86 28 62905793		
Auditor	Storage Performance Council – http://www.storageperformance.org Walter E. Baker – AuditService@StoragePerformance.org 643 Bair Island Road, Suite 103 Redwood City, CA 94063 Phone: (650) 556-9384 FAX: (650) 556-9385		

Revision Information and Key Dates

Revision Information and Key Dates			
SPC-1 Specification revision number	V1.13		
SPC-1 Workload Generator revision number	V2.3.0		
Date Results were first used publicly	November 15, 2012		
Date the FDR was submitted to the SPC	November 15, 2012		
Date the Priced Storage Configuration is available for shipment to customers	currently available		
Date the TSC completed audit certification	November 13, 2012		

Tested Storage Product (TSP) Description

Huawei OceanStor T series unified storage system (T series) is a new-generation storage product for mid-range and high-end storage applications. It boasts integration of block-level and file-level data storage, support for a variety of storage protocols, and GUI-based central storage management. Delivering leading performance, enhanced efficiency, maximized return on investment, and all-in-one solutions, the T series is ideally applicable to scenarios such as large-database OLTP/OLAP, high-performance computing, digital media, Internet applications, central storage, backup, disaster recovery, and data migration.

Submission Identifier: A00124

EXECUTIVE SUMMARY Page 3 of 8

Summary of Results

SPC-1 Reported Data			
Tested Storage Product (TSP) Name: Huawei OceanStor™ S5800T			
Metric Reported Result			
SPC-1 IOPS™	150,286.25		
SPC-1 Price-Performance™	\$3.16/SPC-1 IOPS™		
Total ASU Capacity	50,465.866 GB		
Data Protection Level	Protected 1 (Mirroring)		
Total Price	\$475,090.00		
Currency Used	U.S. Dollars		
Target Country for availability, sales and support	USA		

SPC-1 IOPS™ represents the maximum I/O Request Throughput at the 100% load point.

SPC-1 Price-Performance™ is the ratio of Total Price to SPC-1 IOPS™.

Total ASU (Application Storage Unit) **Capacity** represents the total storage capacity available to be read and written in the course of executing the SPC-1 benchmark.

A **Data Protection Level** of **Protected 1** using *Mirroring* configures two or more identical copies of user data.

Protected 1: The single point of failure of any **storage device** in the configuration will not result in permanent loss of access to or integrity of the SPC-1 Data Repository.

Total Price includes the cost of the Priced Storage Configuration plus three years of hardware maintenance and software support as detailed on page 6.

Currency Used is formal name for the currency used in calculating the **Total Price** and **SPC-1 Price-Performance**TM. That currency may be the local currency of the **Target** Country or the currency of a difference country (non-local currency).

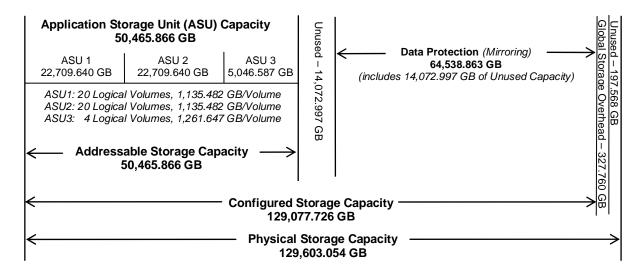
The **Target Country** is the country in which the Priced Storage Configuration is available for sale and in which the required hardware maintenance and software support is provided either directly from the Test Sponsor or indirectly via a third-party supplier.

Submission Identifier: A00124

EXECUTIVE SUMMARY Page 4 of 8

Storage Capacities, Relationships, and Utilization

The following diagram and table document the various storage capacities, used in this benchmark, and their relationships, as well as the storage utilization values required to be reported.



SPC-1 Storage Capacity Utilization			
Application Utilization	38.94%		
Protected Application Utilization	77.88%		
Unused Storage Ratio	21.87%		

Application Utilization: Total ASU Capacity (50,465.866 GB) divided by Physical Storage Capacity (129,603.054 GB)

Protected Application Utilization: Total ASU Capacity (50,465.866 GB) plus total Data Protection Capacity (64,538.863 GB) minus unused Data Protection Capacity (14,072.997 GB) divided by Physical Storage Capacity (129,603.054 GB)

Unused Storage Ratio: Total Unused Capacity (28,343.563 GB) divided by Physical Storage Capacity (129,603.054 GB) and may not exceed 45%.

Detailed information for the various storage capacities and utilizations is available on pages 21-22 in the Full Disclosure Report.

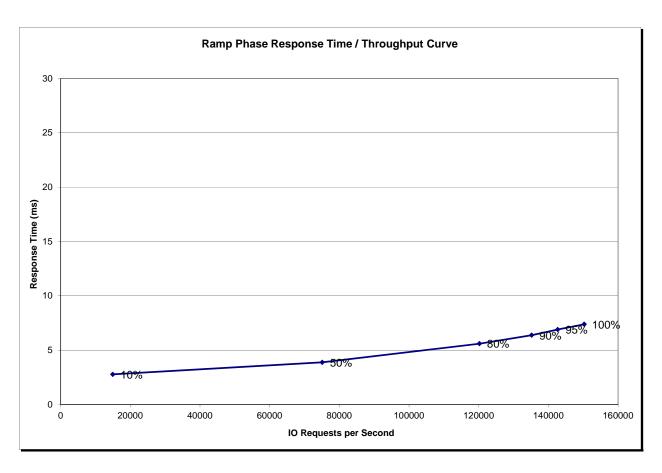
Submission Identifier: A00124

EXECUTIVE SUMMARY Page 5 of 8

Response Time - Throughput Curve

The Response Time-Throughput Curve illustrates the Average Response Time (milliseconds) and I/O Request Throughput at 100%, 95%, 90%, 80%, 50%, and 10% of the workload level used to generate the SPC-1 IOPSTM metric.

The Average Response Time measured at the any of the above load points cannot exceed 30 milliseconds or the benchmark measurement is invalid.



Response Time - Throughput Data

	10% Load	50% Load	80% Load	90% Load	95% Load	100% Load
I/O Request Throughput	14,994.14	75,086.00	120,196.06	135,195.89	142,677.38	150,286.25
Average Response Time (ms):						
All ASUs	2.77	3.88	5.60	6.38	6.90	7.38
ASU-1	3.67	5.02	7.03	7.94	8.51	9.03
ASU-2	3.30	5.31	8.47	10.06	11.14	12.29
ASU-3	0.62	0.83	1.31	1.45	1.63	1.73
Reads	6.21	8.68	12.32	14.07	15.13	16.21
Writes	0.53	0.75	1.22	1.36	1.54	1.63

Submission Identifier: A00124

EXECUTIVE SUMMARY Page 6 of 8

Differences between the Tested Storage Configuration (TSC) and Priced Storage Configuration

There were no differences between the TSC and the Priced Storage Configuration.

Priced Storage Configuration Pricing

Part Number	Description	Quantity	Unit Price	Total Price
Control module				43,757.00
SPE61C0200-S56-2C96G- BASE	SPE61C0200-56 Controller Enclosure(Dual Controller,AC,96GB Cache,with UPS Cache Protected Module,without Front-End & Back-End Port,with HS Storage Array Control System Software)	1	43,757.00	43,757.00
Hard Disk Drives				176,568.00
SAS300-15K-2	300GB 15K RPM SAS Disk Unit(3.5")	384	418.00	160,512.00
SAS600-15K-2	600GB 15K RPM SAS Disk Unit(3.5")	24	669.00	16,056.00
Disk Enclosure				51,102.00
DA E12435U4-A C	DAE12435U4-03 Disk Enclosure(4U,3.5",AC,SAS Expansion Module,w ithout Disk Unit,w ith HS SAS in Band Management Software)	17	3,006.00	51,102.00
IO Interface				10,710.00
LPU4F8	4*8Gbps Fibre Channel I/O modules(Total 4 ports)	2	1,219.00	2,438.00
LPU2S6	2*24Gbps SAS-w ide I/O modules(Total 2 ports)	8	1,034.00	8,272.00
Accessory				519.00
SS-OP-D-LC-M-3	Patchcord, DLC/PC-DLC/PC, Multimode, 2mm Parallel, 3m	8	11.00	88.00
MINI-SAS-3	Purchased Cable, MiniSAS Cable, Key 246, 3m	1	67.00	67.00
MINI-SAS-6	Purchased Cable, MiniSAS Cable, Key246, 3m	4	91.00	364.00
Storage management soft	ware			6,074.00
LIC-UltraPath02-V1R5	OceanStor HS UltraPath Software License	1	1,938.00	1,938.00
LIC-S5B-ISM02-BLOCK	HS Integrated Storage Manager-Device Management License for OceanStor Block S5800T	1	4,136.00	4,136.00
Third Party				6,792.00
N8GHBA000	QLOGIC QLE2562 HBA Card,PCIE,8Gbps DualPort ,Fiber Channel Multimode LC Optic Interface,English Manual,Driver CD	4	1,698.00	6,792.00
Total of Product				295,522.00
Maintenance Support Service				179,568.00
Hi-Care Premier On-Site Service (3 years)		1	179,568.00	179,568.00
Total of Service (3 years)				179,568.00
Total Price			_	475,090.00

Notes: Hi-Care Premier On-Site Service include: 7*24 Technical Assistance Center Access. Access to all new software updates and Online Support. 24*7*4 Hours Onsite Hardware Replacement

Submission Identifier: A00124

EXECUTIVE SUMMARY Page 7 of 8

The above pricing includes hardware maintenance and software support for three years, 7 days per week, 24 hours per day. The hardware maintenance and software support provides the following:

- Acknowledgement of new and existing problems with four (4) hours.
- Onsite presence of a qualified maintenance engineer or provision of a customer replaceable part within four (4) hours of the above acknowledgement for any hardware failure that results in an inoperative Priced Storage Configuration that can be remedied by the repair or replacement of a Priced Storage Configuration component.

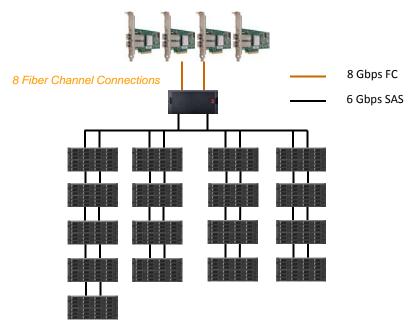
Huawei Technologies Co., Ltd. only sells its products to third-party resellers, who in turn, sell those products to U.S. customers. The above pricing, which also includes the required three-year maintenance and support, was obtained from one of those third-party resellers. See "Appendix F: Third-Party Quotation" in the Full Disclosure Report for a copy of the third-party reseller quotation.

Submission Identifier: A00124

EXECUTIVE SUMMARY Page 8 of 8

Priced Storage Configuration Diagram

4 - Qlogic dual-port QLE 2562 FC HBAs



Submission Identifier: A00124

Submitted for Review: NOVEMBER 15, 2012

Huawei OceanStor™ S5800T

dual controllers - Active-Active

48 GB cache per controller (96 GB total)

- 1 FC 4-port I/O module per controller (8Gbps, 2 modules total)
- 4 2x24 Gbps SAS-wide I/O modules per controller (8 modules total)

17 - disk enclosures

24 - disk drives per enclosure

408 - 15K RPM SAS disk drives

24 - 600GB 15K RPM SAS disk drives

384 - 300GB 15K RPM SAS disk drives

Priced Storage Configuration Components

Priced Storage Configuration:

408 – 15K RPM SAS disk drives 384 – 300 GB disk drives 24 – 600 GB disk drives

4 - Qlogic dual-port QLE2562 FC HBAs Huawei OceanStor™ S5800T dual controllers - Active-Active 48 GB cache per controller (96 GB total) 1 - FC 4-port I/O module per controller (8 Gbps, 2 modules total) 4 - 8 Gbps front-end connections per controller (8 total, 8 used) 4 - 2x24 Gbps SAS-wide I/O modules per controller (8 total) (2 ports per modules) 8 -2x24 Gbps SAS backend connections per controller (16 total, 8 used) 17 - Disk Enclosures 24 - 3.5" HD slots per enclosure 24 - disk drives in each enclosures