



SPC BENCHMARK 1TM EXECUTIVE SUMMARY

HUAWEI TECHNOLOGIES CO., LTD. HUAWEI OCEANSTORTM S6800T

SPC-1 V1.12

Submitted for Review: August 31, 2011

Submission Identifier: A00107 Revised: December 13, 2012 EXECUTIVE SUMMARY Page 2 of 8

EXECUTIVE SUMMARY

Test Sponsor and Contact Information

Test Sponsor and Contact Information			
Test Sponsor Primary Contact	Huawei Technologies Co., Ltd. – http://www.huawei.com/en/ Eric He – eric.heji@huawei.com No. 1899, Xiyuan Road Chengdu, 611731 P.R. China Phone: 0086 28 65281999 FAX: 0086 28 64686419		
Test Sponsor Alternate Contact	Huawei Technologies Co., Ltd. – http://www.huawei.com/en/ Xu Zhong – xuzhong@huawei.com No. 1899, Xiyuan Road Chengdu, 611731 P.R. China Phone: 0086 65281927 FAX: 0086 28 64696419		
Auditor	Storage Performance Council – http://www.storageperformance.org Walter E. Baker – AuditService@StoragePerformance.org 643 Bair Island Road, Suite 103 Redwood City, CA 94063 Phone: (650) 556-9384 FAX: (650) 556-9385		

Revision Information and Key Dates

Revision Information and Key Dates		
SPC-1 Specification revision number	V1.12	
SPC-1 Workload Generator revision number	V2.1.0	
Date Results were first used publicly	August 31, 2011	
Date the FDR was submitted to the SPC	August 31, 2011	
Date revised FDR was submitted to the SPC	December 13, 2012	
Updated company name, logo and product name to reflect the complete acquisition of Huawei Symantec by Huawei Technologies Co., Ltd.		
Date the Priced Storage Configuration is available for shipment to customers	currently available	
Date the TSC completed audit certification	August 29, 2011	

Tested Storage Product (TSP) Description

Huawei's enterprise storage systems OceanStor™ S6800T is new generation of enterprise high end storage products. Based on powerful hardware specification, it consolidates multiple industry leading technologies including TurboModule that provides the ability of high density and hot swap I/O modules, and TurboBoost, which includes high-performance enhancements such as the new generation PCI-E 2.0 bus technology, SAS 2.0 high-speed I/O channel technology, multi-core CPUs, and multi-channel memory. The OceanStor™ S6800T products can meet the requirements of large scale database including OLTP/OLAP, HPC, digital media, internet service providers, backup, disaster recovery, data migration and other scenarios.

Submission Identifier: A00107

Revised: December 13, 2012

Submitted for Review: AUGUST 31, 2011

EXECUTIVE SUMMARY Page 3 of 8

Summary of Results

SPC-1 Reported Data			
Tested Storage Product (TSP) Name: Huawei OceanStor™ S6800T			
Metric Reported Result			
SPC-1 IOPS™	150,061.17		
SPC-1 Price-Performance	\$3.08/SPC-1 IOPS™		
Total ASU Capacity	43,937.515 GB		
Data Protection Level	Protected (Mirroring)		
Total TSC Price (including three-year maintenance)	\$461,471.75		

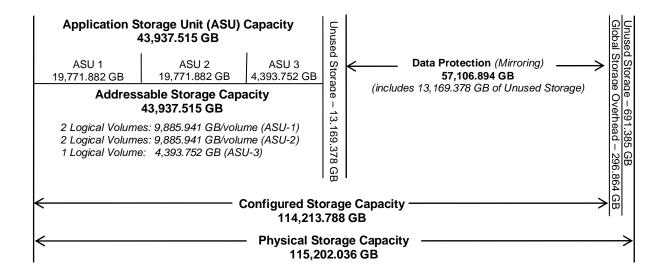
SPC-1 IOPS™ represents the maximum I/O Request Throughput at the 100% load point.

Total ASU (Application Storage Unit) **Capacity** represents the total storage capacity read and written in the course of executing the SPC-1 benchmark.

A Data Protection Level of Protected configures two or more identical copies of user data.

Storage Capacities and Relationships

The following diagram and table document the various storage capacities, used in this benchmark, and their relationships, as well as the storage utilization values required to be reported.



EXECUTIVE SUMMARY Page 4 of 8

SPC-1 Storage Capacity Utilization				
Application Utilization	38.14%			
Protected Application Utilization	87.36%			
Unused Storage Ratio	23.46%			

Application Utilization: Total ASU Capacity (43,937.515 GB) divided by Physical Storage Capacity (115,202.036 GB)

Protected Application Utilization: (Total ASU Capacity (43,937.515 GB) plus total Data Protection Capacity (57,106.894 GB) minus unused Data Protection Capacity (402.588 GB) divided by Physical Storage Capacity (115,202.036 GB)

Unused Storage Ratio: Total Unused Capacity (27,030.142 GB) divided by Physical Storage Capacity (115,202.036 GB) and may not exceed 45%.

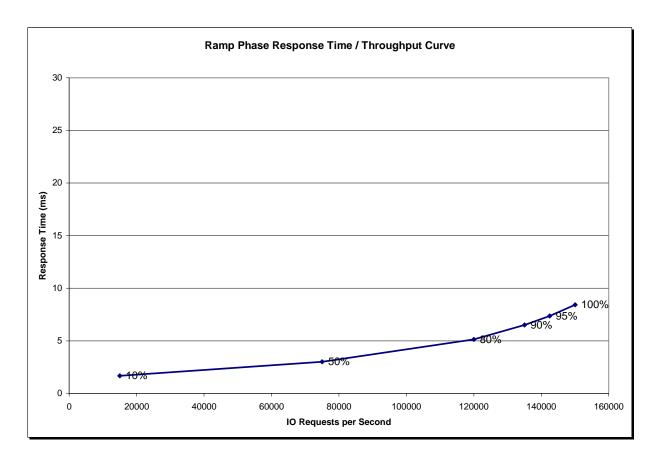
Detailed information for the various storage capacities and utilizations is available on pages 20-21 in the Full Disclosure Report.

EXECUTIVE SUMMARY Page 5 of 8

Response Time - Throughput Curve

The Response Time-Throughput Curve illustrates the Average Response Time (milliseconds) and I/O Request Throughput at 100%, 95%, 90%, 80%, 50%, and 10% of the workload level used to generate the SPC-1 IOPSTM metric.

The Average Response Time measured at the any of the above load points cannot exceed 30 milliseconds or the benchmark measurement is invalid.



Response Time - Throughput Data

	10% Load	50% Load	80% Load	90% Load	95% Load	100% Load
I/O Request Throughput	14,995.54	74,984.21	120,008.47	135,005.34	142,509.73	150,061.17
Average Response Time (ms):						
All ASUs	1.68	3.00	5.14	6.50	7.36	8.42
ASU-1	2.20	3.85	6.28	7.58	8.34	9.36
ASU-2	1.89	4.26	8.66	12.24	15.18	18.30
ASU-3	0.47	0.64	1.18	1.68	1.84	2.11
Reads	3.55	6.63	11.24	13.92	15.83	18.11
Writes	0.45	0.64	1.17	1.66	1.84	2.11

EXECUTIVE SUMMARY Page 6 of 8

Priced Storage Configuration Pricing

Item	Description	Quantity	Unit Price(USD)	Total Price(USD)
S6800TBB	S6800T, dual controllers, AC, 192GB cache, with UPS Cache Protected Module, without Front-End & Back-End Port	1	76,428.00	76,428.00
SDE35U4BB	DAE12435U4-03 Disk Enclosure(4U,220V AC,SAS Expansion Module,24X3.5" HD Slots without Disk Unit,with HS SAS in Band Management Software),with 2 SAS 1M Cables	16	3,292.00	52,672.00
STIO6GSAS	2*24Gbps SAS-wide I/O modules(2 ports each) backend expansion for JBOD	8	1,052.00	8,416.00
STIO8GFC	4*8Gbps Fibre Channel I/O modules(4 ports each)	4	1,304.00	5,216.00
SHD35SA300	3.5 inch 300GB 15K RPM SAS	352	473.00	166,496.00
SHD35SA600	3.5 inch 600GB 15K RPM SAS	16	756.00	12,096.00
S5000MP	S5000T Multi-Path Software (specify WIN, LINUX, AIX)	1	682.00	682.00
S6800ISM	ISM Software License for S6800T (ESSENTIAL)	1	6,982.00	6,982.00
S5000SSLC	Storage Array Control System Software License for S5000T (ESSENTIAL)	1	0.00	0.00
	Patch Cord,DLC/PC-DLC/PC,Multimode,2mm Parallel,3m - No Charge	14	0.00	0.00
	Purchased Cable,MiniSAS Cable,Key246,3m - No Charge	1	0.00	0.00
	External Mini-SAS Cable - 26-pin 4x Mini-SAS (SFF-8088) to 26-pin 4x Mini-SAS (SFF-8088)	4	147.00	588.00
Warranty Uplift	Option(3 Years)			
TSGS6800AIO	Upgrade from Standard to Gold service package in warranty period (3 years). Gold service package include:7*24 Remote Support. Access to all new software updates. 4 Hours Parts Delivery. 4 Hours Engineer Onsite.	1	21,712.00	21,712.00
TSGSTJ4SA60	Upgrade from Standard to Gold service package in warranty period (3 years). Gold service package include:7*24 Remote Support. Access to all new software updates. 4 Hours Parts Delivery. 4 Hours Engineer Onsite.	16	4,823.00	77,168.00
Third Party				
QLE2562-CK	QLogic Dual Port 8Gb Fibre Channel to PCI Express Host Bus Adapter (QLE2562-CK)	7	2,598.00	18,186.00
5042A6U	Lenovo ThinkCentre M75e 5042 Tower	1	549.00	549.00
With Sales Tax (4.1%) Colorado Only			Total	461,471.75

The above pricing includes hardware maintenance and software support for three years, 7 days per week, 24 hours per day. The hardware maintenance and software support provides the following:

- Acknowledgement of new and existing problems with four (4) hours.
- Onsite present of a qualified maintenance engineer or provision of a customer replaceable part within four (4) hours of the above acknowledgement for any hardware failure that results in an inoperative Price Storage Configuration that can be remedied by the repair or replacement of a Priced Storage Configuration component.

EXECUTIVE SUMMARY Page 7 of 8

Huawei Technologies Co., Ltd. only sells its products to third-party resellers, who in turn, sell those products to U.S. customers. The above pricing, which also includes the required three-year maintenance and support, was obtained from one of those third-party resellers. See page 81 ("Appendix F: Third-Party Quotation") of the corresponding SPC-1 Full Disclosure Report for a copy of the third-party reseller quotation.

Differences between the Tested Storage Configuration (TSC) and Priced Storage Configuration

There were no differences between the TSC and the Priced Storage Configuration.

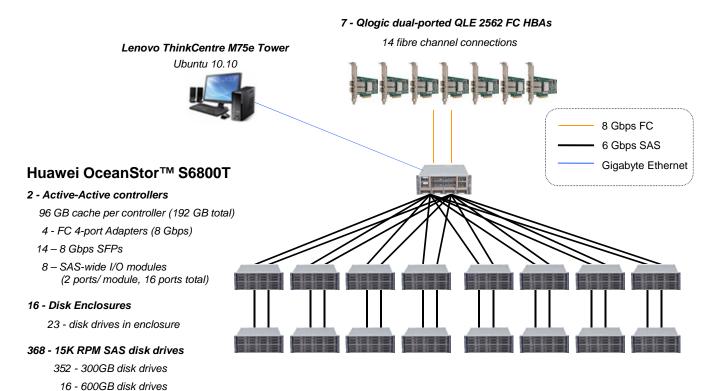
Submission Identifier: A00107

Revised: December 13, 2012

Submitted for Review: AUGUST 31, 2011

EXECUTIVE SUMMARY Page 8 of 8

Priced Storage Configuration Diagram



Priced Storage Configuration Components

•			
Priced Storage Configuration:			
Lenovo ThinkCenter M75e Tower (Ubuntu 10.10) used for configuration management			
7 – Qlogic dual-port QLE2562 FC HBAs			
Huawei OceanStor™ S6800T			
2 - Active-Active controllers			
96 GB cache per controller (192 GB total) 4 – Fibre Channel 4-port adapters (8 Gbps) 16 – 8 Gbps front-end connections (14 used) 14 – 8 Gbps SFPs 8 – SAS backend connections per controller (16 total, 16 used)			
16 – Disk Enclosures 24 – 3.5" HD slots per enclosure 2 –SAS 1m cables per enclosure 23 – disk drives in each enclosures			
368 – 15K RPM SAS disk drives 352 – 300 GB disk drives 16 – 600 GB disk drives			