



# **SPC BENCHMARK 1<sup>TM</sup> EXECUTIVE SUMMARY**

## SUN MICROSYSTEMS, INC. SUN STOREDGE<sup>TM</sup> 6130 ARRAY

SPC-1 V1.9

Submitted for Review: April 29, 2005 Submission Identifier: A00040 Revised: May 10, 2005 Accepted: June 28, 2005



### EXECUTIVE SUMMARY

#### **Test Sponsor and Contact Information**

Test Sponsor and Contact Information				
Test Sponsor Primary ContactSun Microsystems, Inc. – <a href="http://www.sun.com">http://www.sun.com</a> Leah Schoeb – <a href="http://www.sun.com">leah Schoeb @ sun.com</a> 5300 Riata Park Court AUS08 Austin, TX 78721 Phone: (512) 401-1227 FAX: (512) 266-2523				
Test Sponsor Alternate Contact	Sun Microsystems, Inc. – <u>http://www.sun.com</u> Jason Schaffer – <u>Jason.schaffer@sun.com</u> 7777 Gateway Blvd. 7, UNWK16 Newark CA Phone: (510) 936-2979 FAX: (510) 936-2323			
Auditor Storage Performance Council – <a href="http://www.StoragePerformance.org">http://www.StoragePerformance.org</a> Walter E. Baker – <a href="http://www.StoragePerformance.org">AuditService@StoragePerformance.org</a> 643 Bair Island Road, Suite 103   Redwood City, CA 94063   Phone: (650) 556-9384   FAX: (650) 556-9385				

#### **Revision Information and Key Dates**

Revision Information and Key Dates		
SPC-1 Specification revision number	V1.9	
SPC-1 Workload Generator revision number	V2.00.04a	
Date Results were first used publicly	April 29, 2005	
Date FDR was submitted to the SPC	April 29, 2005	
<b>Date revised FDR was submitted to the SPC</b> The initial FDR was prepared using a V1.8 template rather than a V1.9 template. This revision updates the document to comply with the reporting requirements for V1.9:	May 10, 2005	
Date the TSC is/was available for shipment to customers	May 18, 2005	
Date the TSC completed audit certification	April 27, 2005	

#### **Summary of Results**

SPC-1 Results			
Tested Storage Configuration (TSC) Name: Sun StorEdge™ 6130 Array			
Metric Reported Result			
SPC-1 IOPS™	8,394.40		
SPC-1 Price-Performance	\$11.16/SPC-1 IOPS™		
Total ASU Capacity	692.00 GB		
Data Protection Level	Mirroring		
Total TSC Price (including three-year maintenance)	\$93,673		

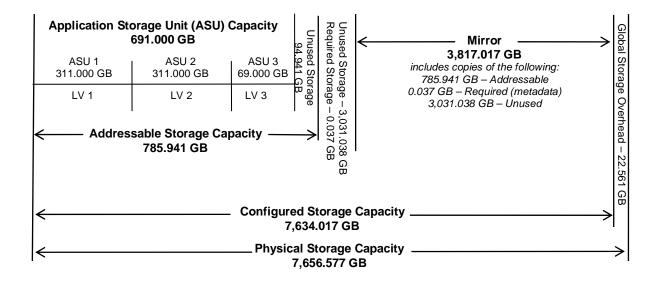
**SPC-1 IOPS™** represents the maximum I/O Request Throughput at the 100% load point.

**Total ASU** (Application Storage Unit) **Capacity** represents the total storage capacity read and written in the course of executing the SPC-1 benchmark.

A **Data Protection Level** of Mirroring configures two or more identical copies of user data.

#### **Storage Capacities and Relationships**

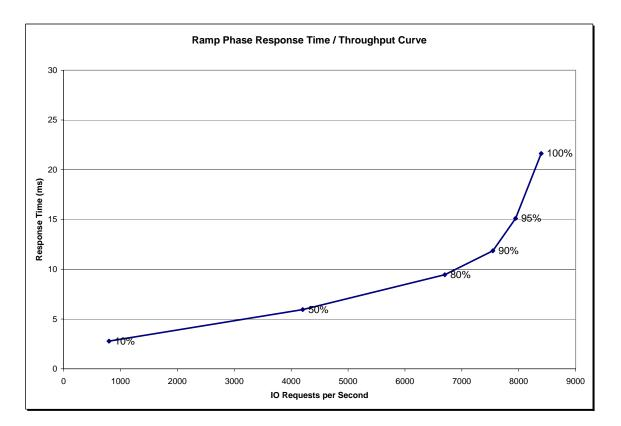
The following diagram documents the various storage capacities, used in this benchmark, and their relationships.



#### **Response Time - Throughput Curve**

The Response Time-Throughput Curve illustrates the Average Response Time (milliseconds) and I/O Request Throughput at 100%, 95%, 90%, 80%, 50%, and 10% of the workload level used to generate the SPC-1 IOPS<sup>TM</sup> metric.

The Average Response Time measured at the any of the above load points cannot exceed 30 milliseconds or the benchmark measurement is invalid.



#### **Response Time – Throughput Data**

	10% Load	50% Load	80% Load	90% Load	95% Load	100% Load
I/O Request Throughput	798.83	4,203.51	6,699.85	7,545.28	7,944.25	8,394.40
Average Response Time (ms):						
All ASUs	2.78	5.95	9.45	11.86	15.12	21.63
ASU-1	3.37	6.98	11.04	13.55	16.43	23.34
ASU-2	2.93	6.16	9.95	12.69	16.60	22.52
ASU-3	1.45	3.67	5.86	7.90	11.68	17.58
Reads	4.90	9.55	15.02	18.14	21.34	29.42
Writes	1.40	3.61	5.82	7.77	11.06	16.55

Part Number	Description	Quantity	US List	Total	discount	Ave. Price
XTA6130R11A2V1022	Dual Controller with 1022G-1x1x14x73G V-RR	1	\$66,995	\$66,995	38%	\$41,537
XTACSM1R01A0V1022	FC Expansion tray SE CSM100-1022G-0x1x14x73G V-RR	1	\$35,995	\$35,995	38%	\$22,317
XTACSM1R01A0Y5600	SATA expansion tray (0x1 14x400G-SATA)	1	\$28,495	\$28,495	38%	\$17,667
X6767A	2Gb PCI Single FC Host Based Adapter	4	\$4,900	\$19,600	38%	\$12,152
Total				\$151,085		\$93,673

#### **Tested Storage Configuration Pricing** (Priced Storage Configuration)

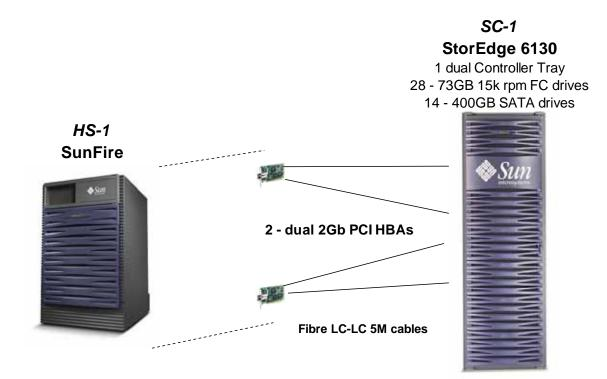
Three year "Gold Service" System Maintenance is included, which provides the following:

- 7 days per week, 24 hours per day coverage.
- Acknowledgement of new and existing problems within four hours.
- Onsite presence of a qualified maintenance engineer or provision of a customer replaceable part within four hours of the above acknowledgement for any hardware failure that results in an inoperative Priced Storage Configuration component. In either of the two cases, the remedy will result in resumption of operation.

# Differences between the Tested Storage Configuration (TSC) and Priced Storage Configuration

The Tested Storage Configuration was configured with two (2) dual-port HBAs and used both ports in each HBA. The Priced Storage Configuration substituted four (4) single port HBAs for the two (2) dual-port HBAs. If the single port HBAs had been used in the Tested Storage Configuration, they would not have contributed to any measurable performance difference.

#### **Benchmark Configuration/Tested Storage Configuration Diagram**



Host System:	Tested Storage Configuration (TSC):				
UID=HS-1	2 – 2 GB FC Dual PCI HBAs				
Sun Fire™ V440:	UID=SC-1:				
4 – UltraSPARC™ III 1062 MHz CPUs 8 MB EEC external cache per CPU	Sun StorEdge™ 6130 FC Array: 1 – dual controller				
8 GB – main memory	2 GB cache 4 – 2 Gb LC-SFF Fibre Channel host ports				
Solaris 10 FCS					
WG	28 – 73 GB 15k rpm FC disk drives				
	14 – 400 GB 7200 rpm SATA disk drives				